

# **AGENDA – Board of Commissioners**

Thursday, January 19, 2023 6:30 P.M.

- I. Call to Order and Pledge of Allegiance
- II. Roll Call
- III. Plaque Presentation Patricia Gustin
- IV. Oath of Office

David Van Vooren – Municipal Representative District 5

- V. Public Comments (limited to 3 minutes per person)
- VI. Approval of Minutes

(Concurrence of a Majority of those Commissioners Present, provided there is a quorum—minimum 4)

RECOMMENDED MOTION: To approve the Minutes of the November 17, 2022, Regular Meeting of the DuPage Water Commission. (Voice Vote)

# VII. Treasurer's Report

(Concurrence of a Majority of those Commissioners present, provided there is a quorum—minimum 4)

RECOMMENDED MOTION: To accept the November and December 2022 Treasurer's Report (Voice Vote).

#### VIII. Committee Reports

- A. Finance Committee
  - 1. Report of 1/19/23 Finance Committee
  - 2. Actions on other items listed on the 1/19/23 Finance Committee Agenda.
- B. Administration Committee
  - 1. Report of 1/19/23 Administration Committee

 Resolution R-3-23: A Resolution Suspending the Purchasing Procedures and authorizing the Execution of a Consulting Agreement with ITSavvy, LLC for IT Network Managed Services, at an annual cost of \$54,298.80.

(TO SUSPEND PURCHASING PROCEDURES: 2/3 Majority of those Commissioners Present, provided there is a quorum-minimum 5)

(Affirmative Majority of the Appointed Commissioners, containing the votes of at least 1/3 of the County Appointed Commissioners and 40% of the Municipal Appointed Commissioners—3 County + 3 Muni+1=7).

- 3. Actions on Other Items Listed on 1/19/23 Administration Committee Agenda
- C. Engineering & Construction Committee
  - 1. Report of 1/19/23 Engineering & Construction Committee
  - Resolution No. R-1-23: A Resolution Approving and Authorizing the General Manager to enter into an agreement with TK Elevator through Omnia Partners Public Sector Purchasing Cooperative Contact #R200502 at a cost not to exceed \$145,000.00

(Affirmative Majority of the Appointed Commissioners, containing the votes of at least 1/3 of the County Appointed Commissioners and 40% of the Municipal Appointed Commissioners—3 County + 3 Muni+1=7)

 Resolution No. R-2-23: A Resolution Approving and Ratifying Certain Change Orders to a Contract for the SCADA Replacement Project (Contract PSD-9/21) (Baxter & Woodman/Boller Construction, LLC – Reduction in Contract Price by \$368,710.08)

(Affirmative Majority of the Appointed Commissioners, containing the votes of at least 1/3 of the County Appointed Commissioners and 40% of the Municipal Appointed Commissioners—3 County + 3 Muni+1=7)

4. Resolution No. R-4-23: A Resolution Approving and Authorizing the General Manager to enter into an Agreement with Johnson Controls through Omnia Partners Public Sector Purchasing Cooperative Contract #R200402, for the purchase and replacement of chillers, at a cost not to exceed \$250,000.00.

(Affirmative Majority of the Appointed Commissioners, containing the votes of at least 1/3 of the County Appointed Commissioners and 40% of the Municipal Appointed Commissioners—3 County + 3 Muni+1=7)

5. Resolution No. R-5-23: A Resolution Suspension of Purchasing Procedures and Authorizing the General Manager to Purchase Residual Chlorine Analyzers from a Sole Source Manufacturer at a not to exceed cost of \$100,000.00.

 $(TO \, SUSPEND \, PURCHASING \, PROCEDURES: \, 2/3 \, Majority \, of \, those \, Commissioners \, Present, \, provided \, there \, is \, a \, quorum-minimum \, 5)$ 

(Affirmative Majority of the Appointed Commissioners, containing the votes of at least 1/3 of the County Appointed Commissioners and 40% of the Municipal Appointed Commissioners—3 County + 3 Muni+1=7)

RECOMMENDED MOTION: To adopt item numbers 2 through 5 under the Engineering & Construction Report section of the agenda in a single group pursuant to the Omnibus Vote procedures. (Roll Call)

6. Actions on Other Items Listed on 1/19/23 Engineering & Construction Committee Agenda

#### IX. Accounts Payable

#### A. November and December 2022

## 1. Approval of Accounts Payable invoices received

RECOMMENDED MOTION: To approve the Accounts Payable in the amount of \$8,605,354.30 (November 2022), disbursements made with the concurrence of the Commission's Chairman and \$9,258,645.44 (December 2022) subject to submission of all contractually required documentation, for invoices that have been received (Roll Call). (Affirmative Majority of the Appointed Commissioners, containing the votes of at least 1/3 of the County Appointed Commissioners and 40% of the Municipal Appointed Commissioners—3 County + 3 Muni+1=7)

### 2. Approval of Accounts Payable estimated invoices

RECOMMENDED MOTION: To approve the Accounts Payable in the amount of \$1,432,675.00 (November 2022), disbursements made with the concurrence of the Commission's Chairman and \$3,783,575.00 (December 2022) subject to submission of all contractually required documentation, for invoices that have not yet been received but have been estimated (Roll Call). (Affirmative Majority of the Appointed Commissioners, containing the votes of at least 1/3 of the County Appointed Commissioners and 40% of the Municipal Appointed Commissioners—3 County + 3 Muni+1=7)

# X. Chairman's Report

- Please complete your Preventing Harassment & Discrimination Training, Ethics Training and be on the lookout for the Statement of Economic Interest information.
- If any of the Commissioners have scout troops or any other community groups that they would like to invite to present the colors and lead the Pledge, contact Danna.

#### XI. Old Business

#### XII. New Business

#### XIII. Executive Session

(Concurrence of a Majority of those Commissioners Present, provided there is a quorum—minimum 4)

RECOMMENDED MOTION: To go into Executive Session to discuss security procedures pursuant to 5 ILCS 120/2(c)(8), to discuss matters related to personnel pursuant to 5 ILCS 120/2(c)(1) and (2), to discuss acquisition of real estate pursuant to 5 ILCS 120/2(c)(5), to discuss pending, probable, or imminent litigation pursuant to 5 ILCS 120/2(c)(11), and/or to discuss minutes of closed meetings pursuant to 5 ILCS 120/2(c)(21) (Roll Call).

RECOMMENDED MOTION: To come out of Executive Session (Voice Vote).

#### XIV. Adjournment

(Concurrence of a Majority of those Commissioners Present, provided there is a quorum—minimum 4)



# **MEMORANDUM**

**To:** Board of Commissioners

From: Paul D. May, P.E., General Manager

**Date:** 1/9/2023

Subject: Thank you and well-wishes to Commissioner Patti Gustin, and welcome To Commissioner

Van Vooren, Municipal Representative for District 5

At January 19, 2023 DWC Board Meeting, Commissioner David Van Vooren will be seated as the successor to Commissioner Patti Gustin as the Municipal Representative for District 5. Mr. Van Vooren was selected by Mayor Chirico of Naperville and will serve a 6-year term as the District 5 representative. Mr. Van Vooren is a lifelong civil servant with relevant experience and expertise in the public work and water sector, including previous roles within DuPage County communities. Please join me in welcoming Mr. Van Vooren to the board – I have attached a bio and the appointment documents from the City of Naperville for this position.

I would also like to congratulate Ms. Patti Gustin on her election to the DuPage County Board, and to thank her for her dedicated service to the DuPage Water Commission as the former District 5 representative. Ms. Gustin has also served as an elected and appointed position for many years with the City of Naperville, DuPage Water Commission, and other assignments throughout the county. Please join me in wishing Ms. Gustin well in her new role on the DuPage County Board, where she will continue to offer service to the citizens of DuPage County. An appreciation plaque has been prepared and will be presented to Ms. Gustin at the January meeting.



January 6, 2023

Commissioner David Van Vooren District 5 DWC Municipal Representative 908 Creekside Circle Naperville, IL 60563

### RE: Welcome to the DuPage Water Commission

Dear Commissioner Van Vooren,

It is our pleasure to welcome you to the DuPage Water Commission as the Municipal Representative for District 5.

This year, DWC is celebrating our 30<sup>th</sup> year of providing safe, reliable, and affordable drinking water to the 1,000,000 consumers in DuPage County. It is our objective to ensure that the DuPage Water Commission remains a faithful steward of water resources for our service area and an effective collaborator with customer communities, and that we maintain a sound financial position in accordance with best management practices. We are pleased to welcome you to our Commission to join us in the pursuit of continuing to serve our communities as the premier water agency in Illinois. Your term will commence at the January 19 Board of Commissioners meeting, and will continue for a term of 6 years.

We are looking forward to meeting with you and providing a tour of our facilities on January 13<sup>th</sup>, at which time will provide additional detail regarding strategic goals and objectives as to review governance and operating procedures, and answer any questions that you might have. We will also be providing at that time an assembly of supporting documents for your records, which will include the following:

- Meeting schedule
- Commissioner contact list
- Staff contact list
- Communiques from the last 6 months
- General Managers reports from the last three meetings
- By-laws
- FY 2022-23 budget
- FY 2021-22 audit
- Water Commission Act of 1985
- Customer Contract
- Chicago Contract
- Water 1-2-3 document
- A flash drive with all of the above

Our first Board Meeting of 2023 will occur on January 19<sup>th</sup> at 6:30 pm, and will be preceded by the Finance Committee at 5:45, the Engineering Committee meeting at 6:00, and the Administration Committee meeting at 6:15. You will be initially assigned to the Administration Committee as the successor for Patti Gustin, former District 5 Municipal representative. Please feel welcome to attend the Administration Committee on January 19<sup>th</sup> as well. In the meantime, do not hesitate to contact me should you have any questions or desire any additional information.

Paul D. May, P.E.

General Manager

Sincerely,

James F. Zay

Chairman of the Board

CE: DWC Board of Commissioners

File

# **David Van Vooren**

David Van Vooren is approaching the conclusion of a 43-year distinguished career in municipal and utility governance. Mr. Van Vooren worked in both small and large communities throughout Illinois. Mr. Van Vooren has a strong background in strategic leadership, finance, municipal operations, contract administration, and management of special interest governmental agencies (Northwest Water Commission and the Solid Waste Agency of Northern Cook County) providing public service. Mr. Van Vooren has recently retired from the Solid Waste Agency of Northern Cook County where he helped drive sustainability solutions in the municipal solid waste arena. Dave is currently assisting, on a part-time basis, the communities of Arlington Heights, Buffalo Grove, Palatine and Wheeling as interim executive director for the Northwest Water Commission as they search for their next full-time executive director.

Finance and public works have been a recurring theme in Mr. Van Vooren's work experiences. Early in Dave's career he served as the Treasurer and Finance Director for Olney, Illinois for eight years. His family then moved to unincorporated Downers Grove Township in DuPage County where they resided for almost 30 years before moving to Naperville in 2017. During this time in DuPage County, Mr. Van Vooren worked for the communities of Willowbrook, Plainfield, Downers Grove and Naperville and the Solid Waste Agency Northern Cook County and the Northwest Water Commission in administrative positions. While in Naperville, Mr. Van Vooren served as the Public Works Director and during his tenure, the City built the Public Works building which houses not only the Public Works divisions but also the long-term storage for artifacts for Naper Settlement.

Mr. Van Vooren holds a Bachelor of Arts in Economics, a Bachelor of Science in Finance, and an MBA from Eastern Illinois University. It was at Eastern Illinois that Dave meet Laura Varga, and they were married in 1980. Together they have raised two children. Dave has been active in supporting the Boys Scouts of America through Downers Grove Troop 80 and active in their local church. Mr. Van Vooren is a member of the International City Management Association and past member of the American Public Works Association and the Illinois Recycling Association.

# Minutes of a Meeting of the



# **BOARD OF COMMISSIONERS**

DuPage Water Commission 600 E. Butterfield Road, Elmhurst, Illinois

November 17, 2022

I. The meeting was called to order by Chairman Zay at 6:34 PM

#### II. Roll Call

Commissioners in attendance: J. Broda, J. Fennell, J. Pruyn, K. Rush, D. Russo, F. Saverino, J. Zay

Commissioners absent: D. Bouckaert, R. Gans, P. Gustin, J. Healy, D. Novotny, P. Suess

Also in attendance: J. Haney, P. May, C. Bostick, C. Peterson, D. Cuvalo, D. Panaszek, A. Stark, M. Weed and D. Mundall

#### III. Public Comments

No Public Comments were offered.

#### IV. Approval of Minutes

Commissioner Pruyn moved to approve the minutes of the October 20, 2022 Regular Meeting of the DuPage Water Commission, seconded by Commissioner Saverino, unanimously approved by a voice vote.

All aye, motion carried.

# V. <u>Treasurer's Report</u>

Treasurer Fates presented the October 2022 Treasurer's Report consisting of 13 pages with pages 1 and 2 containing a brief summary of the report.

#### October 2022

Treasurer Fates pointed out the \$222.5 million of cash and investments on page 4, which reflected an increase of about \$1.5 million from the previous month. Treasurer Fates also pointed out the schedule of investments on pages 5 through 11 totaling \$184.4 million and the market yield on the total portfolio showed 1.58% which is up slightly from the prior month. On page 12, the statement of cash flows showed an increase in cash and investments by about \$5.7 million and operating activities increased by approximately \$6.1 million. Also noted on page 13, the monthly cash/operating report showed that the Commission has met all recommended reserve balances.

Commissioner Broda moved to accept the October 2022 Treasurer's Report, seconded by Commissioner Russo, unanimously approved by a roll call vote.

Ayes: J. Broda, J. Fennell, J. Pruyn, K. Rush, D. Russo, F. Saverino,

and J. Zay

Nays: None

Absent: D. Bouckaert, R. Gans, P. Gustin, J. Healy, D. Novotny, P. Suess

# VI. <u>Committee Reports</u>

#### A. Finance Committee - report by J. Pruyn

Commissioner Pruyn reported that the Finance Committee did not have a quorum to meet; he brings three items forward for consideration by the Board.

Item 1: Request for Board Action – To authorize the General Manager to engage in the option year of a three-year agreement with Sikich LLC for audit services, at an amount not to exceed \$32,000.

Item 2: Request for Board Action – To authorize the transfer of funds from the Operating and Maintenance Account to the General Account

Item 3: Resolution No. R-72-22: A Resolution amending and restating the Investment Policy of the DuPage Water Commission.

Commissioner Pruyn made a motion adopt item numbers 1 through 3 under the Finance Committee section of the Agenda pursuant to the Omnibus Vote Procedures, seconded by Commissioner Russo, unanimously approved by a Roll Call vote.

Ayes: J. Broda, J. Fennell, J. Pruyn, K. Rush, D. Russo, F. Saverino,

and J. Zay

Nays: None

Absent: D. Bouckaert, R. Gans, P. Gustin, J. Healy, D. Novotny, P. Suess

# B. Administration Committee – report by J. Broda

Commissioner Broda gave a brief report of Administration Committee and brings five items forward for consideration by the Board.

Item 1: Ordinance No. O-4-22: An Ordinance Approving and Authorizing the Execution of a Water Purchase and Sale Agreement Between the DuPage Water Commission and Aqua Illinois for the Aqua Illinois-Oak Brook Unit System and an Interim Water Supply Agreement between the DuPage Water Commission, the Village of Oak Brook and Aqua Illinois

- Item 2: Resolution No. R-68-22: A Resolution approving employee insurance benefits for plan year beginning January 1, 2023 and ending December 31, 2023.
- Item 3: Resolution No. R-74-22: A Resolution authorizing and ratifying the disposal of certain personal property owned by the DuPage Water Commission.
- Item 4: Request for Board Action: To Suspend the Purchasing Procedures of the Commission's By-Laws and Authorize the General Manager to approve Requisition No. 74964 in the amount of approximately \$51,000.00 to Hexagon (formerly Infor).
- Item 5: Request for Board Action: To approve the 2023 Schedule of Meetings

Commissioner Broda made a motion adopt item numbers 1 through 5 under the Administration Committee section of the Agenda pursuant to the Omnibus Vote Procedures, seconded by Commissioner Rush, unanimously approved by a Roll Call vote.

Ayes: J. Broda, J. Fennell, J. Pruyn, K. Rush, D. Russo, F. Saverino, and J. Zay

Nays: None

Absent: D. Bouckaert, R. Gans, P. Gustin, J. Healy, D. Novotny, P. Suess

#### C. Engineering & Construction Committee – report by J. Fennell

Commissioner Fennell gave a brief report of the Engineering & Construction Committee and brings seven items forward for consideration by the Board.

- Item 1: Resolution No. R-67-22: A Resolution approving and ratifying certain work authorization orders under quick response electrical contract QRE-9/20. WO #012 with McWilliams Electric Company, at an estimated cost of \$60,058.
- Item 2: Resolution No. R-69-22: A Resolution suspending purchasing procedures and authorizing the General Manager to purchase materials and labor services for the Commission's emergency generators and ancillary equipment from Altorfer Power Systems, at a cost not to exceed \$300,000.00
- Item 3: Resolution No. R-70-22: A Resolution approving and ratifying certain work authorization orders under quick response contract QR-12/21 with Benchmark Construction Company (QR 12.016) at an estimated cost of \$456,085.14.
- Item 4: Resolution No. R-71-22: A Resolution approving and ratifying certain work authorization orders under quick response contract QR-12/21 to Benchmark Construction Company (OR-12.017) at an estimated cost of \$85,372.10

Item 5: Resolution No. R-73-22: A Resolution approving and ratifying certain work authorization orders under quick response electrical contract QRE-9/20, (WO 9.013) to McWilliams Electric Co. at an estimated cost of \$31,000.00.

Item 6: Resolution No. R-75-22: A Resolution approving and ratifying certain work authorization orders for a valve assessment program - contract VAP-2/22, work authorization order 2.001 to Pure Technologies, Inc., at an estimated cost of \$275,000.00

Item 7: Resolution No. R-76-22: A Resolution awarding the influent, effluent and 72" meter buildings coatings rehabilitation contract PDS-11/22, to GP Maintenance Services, Inc., at a cost of \$440,000.00

Commissioner Fennell made a motion to adopt item numbers 1 through 7 under the Engineering & Construction Report section of the agenda in a single group pursuant to the Omnibus Vote procedures, seconded by Commissioner Saverino, unanimously approved by a Roll Call vote.

Ayes: J. Broda, J. Fennell, J. Pruyn, K. Rush, D. Russo, F. Saverino,

and J. Zay

Nays: None

Absent: D. Bouckaert, R. Gans, P. Gustin, J. Healy, D. Novotny, P. Suess

#### VII. Accounts Payable

#### A. October 2022

Item 1: Approval of Accounts Payable invoices received in the amount of \$10,101,376.43

Item 2: Approval of Accounts Payable estimated invoices in the amount of \$4,627,075.00

Commissioner Russo made a motion to approve the Accounts Payable in the amount of \$10,101,376.43, and the estimated Accounts Payable in the amount of \$4,627,075.00, subject to submission of all contractually required documentation, for invoices that have been received, seconded by Commissioner Rush, unanimously approved by a Roll Call vote.

Ayes: J. Broda, J. Fennell, J. Pruyn, K. Rush, D. Russo, F. Saverino,

and J. Zay

Nays: None

Absent: D. Bouckaert, R. Gans, P. Gustin, J. Healy, D. Novotny, P. Suess

# VIII. Chairman's Report

Chairman Zay wished all a Happy Thanksgiving and informed the Commissioners that there will be no December meeting.

General Manager Paul May presented a summary of the 30<sup>th</sup> anniversary of the Commission, and , acknowledged the Commissioners for their service and dedication to the Commission.

He went on to inform the Commissioners that the source water study will be complete in the first quarter of 2023, exploring the option of convening a task force, noting that it may be advisable to establish a Task Force Committee of Commissioners to review the findings of the report. The Chicago contract and the cost of service study are on going as well.

- IX. Omnibus Vote Requiring Majority Vote
- X. Omnibus Vote Requiring Super-Majority or Special Majority Vote
- XI. Old Business

No Old Business was offered.

XII. New Business

No New Business was offered.

XIII. Executive Session.

There was no Executive Session.

# XIV. Adjournment

Commissioner Fennell made a motion to adjourn, seconded by Commissioner Russo, unanimously approved by a voice vote. All aye, motion carried.

Meeting was adjourned at 6:47 PM



# MEMORANDUM

To:

Chairman and Commissioners

From:

Bill Fates, Treasurer

Date:

12/7/2022

Subject:

TREASURER'S REPORT - November 30, 2022

I am pleased to report that I have reviewed and approved all journal entries and bank reconciliations for the month of November. I have also reviewed the monthly financial statements and budget status reports and found them to be in order.

# Summary of Cash & Investments (Page 4)

- 1. Cash and investments totaled \$226.7 million on November 30<sup>th</sup>, an increase of \$4.2 million compared to the previous month, due to the Capital Cost Recovery Charge (\$2.4 million) and Escrow Payment for Post Closing Improvements (\$2.1 million) from Aqua Illinois in the amount of \$4.5 million.
- 2. The balance in the BMO Harris checking account was \$37.1 million on November 30<sup>th</sup>, a decrease of \$1.1 million compared to the \$38.2 million reported last month due the transfer of \$5 million to the General Account.
- 3. The BMO Harris money market accounts had \$2.7 million at month-end, relatively unchanged from the prior month.
- 4. During the month of November, the IIIT money market accounts increased by \$3.8 million from the prior month.
- 5. In November, commercial paper increased by \$1.0 million. There were no other material changes in investments.
- 6. The current holdings of cash and investments are in compliance with the approved investment policy.
- 7. For the seven months ended November 30, 2022, the Commission's cash and investments increased a total of \$9.9 million.
  - The Operating & Maintenance Account decreased by \$0.9 million for an ending balance of \$39.8 million.

- The General Account increased by approximately \$10.2 million for an ending balance of \$21.9 million.
- The Operating Reserve Account increased by approximately \$423,000 for a balance of \$73.8 million.
- The Capital Reserve Fund increased by about approximately \$2,000 for a balance of \$66.5 million.
- The Long-Term Capital Reserve Account increased by approximately \$178,000 for a balance of \$24.7 million.

Summary of the Changes in Cash and Investments by Account

Account	Balance 4/30/2022	Balance 11/30/2022	Increase (Decrease)
Operations & Maintenance	\$40,712,748	\$39,816,585	\$(896,163)
General Account	11,764,287	21,931,946	10,167,659
Operating Reserve	73,340,284	73,763,128	422,844
Capital Reserve	66,483,336	66,485,464	2,128
Long-Term Cap. Reserve	24,545,723	24,723,680	177,957
Total Cash & Investments	\$216,846,378	\$226,720,803	\$9,874,425

# Schedule of Investments (Pages 5-11)

- 1. The average yield to maturity on the Commission's investments was 1.76%, up from the prior month average yield to maturity of 1.58%.
- 2. The portfolio ended the month of November 2022 with \$9.0 million of unrealized losses, compared to \$6.1 million in unrealized losses at April 30, 2022.
- 3. The amortized cost of our investments was \$189.6 million at November 30th.

#### Statement of Cash Flows (Page 12)

- 1. The statement of cash flows shows a breakdown of the \$9.9 million increase in cash and investments for the fiscal year.
- 2. Operating activities increased cash by approximately \$10.1 million as of the end of November 2022. Included in this activity is the \$4.5 million received from Aqua Illinois.
- 3. The decrease in Loans Receivable increased cash by approximately \$302,000.
- 4. Capital Assets purchased were \$1.4 million.
- 5. Cash flow from investment activity generated approximately \$865,000 of income.

#### Reserve Analysis (Page 13)

1. The Operating Reserve account was \$73.8 million which is approximately 187 days, this amount meets the minimum balance per the reserve policy.

- 2. The Operating and Maintenance Account was \$39.8 million which is a balance currently sufficient to cover an estimated 101 days of normal operation and maintenance costs.
- 3. The reserve analysis report shows the Commission has met all recommended reserve balances on November 30th.

Respectfully submitted,

Bill Fates, CPA

#### DU PAGE WATER COMMISSION TREASURER'S REPORT SUMMARY OF CASH AND INVESTMENTS November 30, 2022

FUNDS CONSIST OF:	November 30, 2022	October 31, 2022	INCR (DECR.)
PETTY CASH CASH AT HARRIS BANK	1,300.00 37,096,520.00	1,300.00 38,160,242.89	0.00 (1,063,722.89)
TOTAL CASH	37,097,820.00	38,161,542.89	(1,063,722.89)
IIIT MONEY MARKET FUNDS BMO HARRIS MONEY MARKET FUNDS U. S. TREASURY INVESTMENTS U. S. AGENCY INVESTMENTS MUNICIPAL BONDS COMMERCIAL PAPER ASSET BACKED SEC/COLLATERALIZED MORTGAGE OBLIG CERTIFICATES OF DEPOSIT	10,110,843.82 2,718,764.52 105,118,346.69 34,948,907.90 13,011,343.45 962,401.39 22,752,374.85 0.00	6,260,864.11 2,715,338.73 104,716,080.26 34,936,962.18 13,012,580.13 0.00 22,712,333.17	3,849,979.71 3,425.79 402,266.43 11,945.72 (1,236.68) 962,401.39 40,041.68 0.00
TOTAL INVESTMENTS	189,622,982.62	184,354,158.58	5,268,824.04
TOTAL CASH AND INVESTMENTS	226,720,802.62 ===================================	222,515,701.47	4,205,101.15 ========
	November 30, 2022	October 31, 2022	% CHANGE
IIIT MONEY MARKET FUNDS BMO HARRIS MONEY MARKET FUNDS U. S. TREASURY INVESTMENTS U. S. AGENCY INVESTMENTS MUNICIPAL BONDS COMMERCIAL PAPER ASSET BACKED SEC/COLLATERALIZED MORTGAGE OBLIG CERTIFICATES OF DEPOSIT	5.4% 1.4% 55.4% 18.4% 6.9% 0.5% 12.0% 0.0%	3.3% 1.5% 56.8% 19.0% 7.1% 0.0% 12.3% 0.0%	61.5% 0.1% 0.4% 0.0% 0.0% N/A 0.2% N/A
TOTAL INVESTMENTS	100.0% ==================================	100.0%	2.9%

Note 1 - Investments are carried at amortized cost.

FUND SOURCE	COUPON RATE	PURCHASE DATE	MATURITY DATE		YIELD TO MATURITY (COST)	PAR VALUE	PURCHASE PRICE	AMORTIZED DISCOUNT (PREMIUM)	AMORTIZED COST	ACCRUED INTEREST 11/30/22
Water Fund Oper. & Maint. Acct. (01-121103)						 	 			
BMO Harris - Money Market	1.610%	11/30/22	12/01/22	1	1.610%	\$ 2,718,764.52	\$ 2,718,764.52	0.00	\$ 2,718,764.52	-
Water Fund General Account (01-121700)										
IIIT - Money Market	3.820%	11/30/22	12/01/22	1	3.820%	8,122,460.20	8,122,460.20	0.00	8,122,460.20	-
US Treasury Notes	1.625%	04/06/22	12/15/22	15	1.420%	1,500,000.00	1,502,050.78	(1,937.30)		11,255.12
US Treasury Notes	1.750%	04/06/22	01/31/23	62	1.630%	1,500,000.00	1,501,406.25	(1,120.31)	1,500,285.94	8,773.78
US Treasury Notes	1.500%	04/07/22	02/28/23	90	1.760%	1,500,000.00	1,496,601.56	2,473.48	1,499,075.04	5,718.23
US Treasury Notes US Treasury Notes	1.500% 0.250%	04/07/22 06/07/22	03/31/23 04/15/23	121 136	1.830% 2.190%	500,000.00 2,500,000.00	498,378.91 2,459,179.69	1,077.71 23,157.68	499,456.62 2,482,337.37	1,277.47 807.01
US Treasury Notes	0.250%	06/07/22	05/31/23	182	2.190%	2,500,000.00	2,448,339.84	25,541.48	2,462,337.37	8.59
US Treasury Notes	1.375%	11/28/22	09/30/23	304	4.730%	1,000,000.00	972,773.44	25,541.46	973,040.37	2,342.03
US Treasury Notes	0.125%	11/28/22	10/15/23	319	4.770%	1,000,000.00	960,507.81	369.09	960,876.90	161.40
US Treasury Notes	0.250%	11/28/22	11/15/23	350	4.800%	1,000,000.00	957,656.25	360.88	958,017.13	110.50
Commercial Paper	0.000%	11/30/22	08/11/23	254	5.560%	1,000,000.00	962,252.78	148.61	962,401.39	-
	Weighted A	vg Maturity	106		3.162%	\$ 22,122,460.20	\$ 21,881,607.51	50,338.25	\$ 21,931,945.76	\$ 30,454.13
Water Fund Operating Reserve (01-121800)										
IIIT - Money Market	3.820%	11/30/22	12/01/22	1	3.820%	1,088,073.57	1,088,073.57	0.00	1,088,073.57	-
US Treasury Notes	0.125%	09/29/21	10/15/23	319	0.300%	620,000.00	617,771.88	1,277.06	619,048.94	100.07
US Treasury Notes	2.625%	11/02/21	12/31/23	396	0.530%	750,000.00	783,662.11	(16,788.34)	766,873.77	8,238.79
US Treasury Notes	2.250%	01/29/19	12/31/23	396	2.560%	1,270,000.00	1,251,991.80	14,045.39	1,266,037.19	11,958.02
US Treasury Notes	0.125%	02/18/21	02/15/24	442	0.210%	750,000.00	748,095.70	1,134.55	749,230.25	275.14
US Treasury Notes	2.375%	03/01/19	02/29/24	456	2.560%	550,000.00	545,208.98	3,594.58	548,803.56	3,319.75
US Treasury Notes	2.250%	04/20/22	03/31/24	487	2.580%	500,000.00	496,894.53	982.74	497,877.27	1,916.21
US Treasury Notes US Treasury Notes	2.125% 2.500%	04/01/19 05/04/22	03/31/24 04/30/24	487 517	2.300% 2.710%	1,050,000.00 1,000,000.00	1,041,140.63 995.937.50	6,498.81 1,179.07	1,047,639.44 997,116.57	3,800.48 2.140.88
US Treasury Notes	2.000%	05/04/22	04/30/24	517	2.110%	1,420,000.00	1,413,121.88	4,905.30	1,418,027.18	2,140.00
US Treasury Notes	1.500%	05/06/21	11/30/24	731	0.450%	1,000,000.00	1,036,992.19	(16,219.65)	1,020,772.54	41.21
US Treasury Notes	1.750%	01/02/20	12/31/24	762	1.650%	500,000.00	502,363.28	(1,375.66)	500,987.62	3,661.68
US Treasury Notes	1.375%	02/03/20	01/31/25	793	1.370%	1,000,000.00	1,000,078.13	(44.17)	1,000,033.96	4.595.79
US Treasury Notes	2.000%	05/06/21	02/15/25	808	0.490%	1,000,000.00	1,056,406.25	(23,348.99)	1,033,057.26	5,869.57
US Treasury Notes	1.125%	03/02/20	02/28/25	821	0.830%	1,000,000.00	1,014,335.94	(7,883.98)	1,006,451.96	2,859.12
US Treasury Notes	0.250%	06/29/21	09/30/25	1,035	0.760%	1,000,000.00	978,867.19	7,062.41	985,929.60	425.82
US Treasury Notes	0.250%	11/03/20	10/31/25	1,066	0.390%	500,000.00	496,523.44	1,444.43	497,967.87	107.04
US Treasury Notes	0.375%	12/08/20	11/30/25	1,096	0.380%	925,000.00	924,819.34	71.73	924,891.07	9.53
US Treasury Notes	0.375%	01/05/21	12/31/25	1,127	0.370%	1,500,000.00	1,500,410.16	(156.26)	1,500,253.90	2,353.94
US Treasury Notes US Treasury Notes	0.375% 1.625%	03/01/21 03/01/21	01/31/26 02/15/26	1,158 1,173	0.690% 0.690%	1,000,000.00 1,000,000.00	984,765.63 1,045,585.94	5,414.78 (16,068.41)	990,180.41 1,029,517.53	1,253.40 4,769.02
US Treasury Notes	0.500%	09/03/21	02/13/26	1,175	0.720%	1,000,000.00	990,507.81	2,608.32	993,116.13	1,270.72
US Treasury Notes	0.750%	06/02/21	03/31/26	1,217	0.760%	750,000.00	749,707.03	90.67	749,797.70	958.10
US Treasury Notes	0.750%	06/02/21	04/30/26	1,247	0.770%	750,000.00	749,121.09	267.45	749,388.54	481.70
US Treasury Notes	1.625%	11/05/21	05/15/26	1,262	1.050%	680,000.00	697,265.63	(4,086.48)	693,179.15	488.40
US Treasury Notes	0.750%	08/02/21	05/31/26	1,278	0.630%	500,000.00	502,753.91	(756.90)	501,997.01	10.30
US Treasury Notes	0.875%	10/26/21	06/30/26	1,308	1.150%	1,000,000.00	987,304.69	2,974.88	990,279.57	3,661.68
US Treasury Notes	0.625%	11/02/21	07/31/26	1,339	1.120%	750,000.00	732,744.14	3,917.71	736,661.85	1,566.75
US Treasury Notes	0.750%	01/05/22	08/31/26	1,370	1.350%	750,000.00	729,902.34	3,903.61	733,805.95	1,429.56
US Treasury Notes	0.875%	12/02/21	09/30/26	1,400	1.210%	1,000,000.00	984,414.06	3,189.85	987,603.91	1,490.38
US Treasury Notes US Treasury Notes	1.250% 1.250%	02/14/22 02/14/22	11/30/26 12/30/26	1,461 1,491	1.920% 1.930%	1,500,000.00 1,500,000.00	1,453,886.72 1,453,007.81	7,641.63 7,651.73	1,461,528.35 1,460,659.54	51.51 7,846.47
US Treasury Notes US Treasury Notes	2.750%	05/04/22	04/30/26	1,491	2.960%	1,000,000.00	990,312.50	1,121.88	991,434.38	2,354.97
US Treasury Notes US Treasury Notes		05/04/22	04/30/27	1,612	2.960%	750,000.00	731,923.83	1,121.88	733,431.88	2,354.97 787.29
							131,323.03	1,500.05	100,401.00	101.29
	2.375% 2.625%				2 940%			713.62	493 526 12	36.06
US Treasury Notes	2.375% 2.625% 2.625%	06/03/22 06/03/22	05/31/27 05/31/27	1,643 1,643	2.940% 2.920%	500,000.00	492,812.50	713.62 1.361.32	493,526.12 987.650.38	36.06 72.11
	2.625%	06/03/22	05/31/27	1,643				713.62 1,361.32 (1,400.84)	493,526.12 987,650.38 1,019,849.16	

FUND SOURCE	COUPON RATE	PURCHASE DATE	MATURITY DATE		YIELD TO MATURITY (COST)	PAR VALUE	PURCHASE PRICE	AMORTIZED DISCOUNT (PREMIUM)	AMORTIZED COST	ACCRUED INTEREST 11/30/22
Water Fund Operating Reserve (01-121800) Continued										
Intl Bank of Recon & Dev	- 0.125%	04/13/21	04/20/23	141	0.230%	510,000.00	508,944.30	853.24	509,797.54	72.60
Asian Development Bank Corp Notes Inter-American Devel Bk Notes	0.375% 0.500%	06/02/21 09/23/21	06/11/24 09/23/24	559 663	0.400% 0.520%	1,405,000.00 710,000.00	1,404,157.00 709,474.60	414.59 208.05	1,404,571.59 709,682.65	2,488.02 670.56
NY ST Urban Dev Corp Bonds	0.622%	07/17/20	03/15/23	105	0.620%	220,000.00	220,000.00	0.00	220,000.00	288.88
Avondale School Dist, MI Txbl GO Bonds Univ of CO Txbl Rev Bonds	1.650% 2.569%	02/04/20 10/22/19	05/01/23 06/01/23	152 183	1.650% 1.950%	350,000.00	350,000.00 286,036.80	0.00	350,000.00	481.25
Port Auth of NY/NJ Txbl Rev Bonds	1.086%	07/02/20	07/01/23	213		280,000.00 205,000.00	205,000.00	(5,201.92) 0.00	280,834.88 205,000.00	3,596.60 927.63
Long Beach CCD, CA Txbl GO Bonds	1.743%	10/09/19	08/01/23	244		280,000.00	280,000.00	0.00	280,000.00	1.626.80
Tamalpais UHSD, CA Txbl GO Bonds	1.971%	09/20/19	08/01/23	244	1.970%	295,000.00	295,000.00	0.00	295,000.00	1,938.15
NYC, NY Txbl GO Bonds	2.080%	09/25/19	08/01/23	244	1.940%	685,000.00	688,548.30	(2,934.17)	685,614.13	4,749.33
OR ST Dept of Trans Txbl Rev Bonds	1.946%	11/07/19	11/15/23	350	1.950%	300,000.00	300,000.00	0.00	300,000.00	259.47
Houston, TX Txbl GO Bonds	1.950%	08/23/19	03/01/24	457	1.950%	765,000.00	765,000.00	0.00	765,000.00	3,729.38
New York St Urban Dev Corp SAL Bonds	2.020%	10/24/19	03/15/24	471	2.020%	680,000.00	680,000.00	0.00	680,000.00	2,899.82
TX ST Trans Comm Txbl GO Bonds WI St Txbl GO Bonds	4.000% 1.775%	12/11/19 02/11/20	04/01/24 05/01/24	488 518	1.990% 1.780%	410,000.00 200,000.00	443,812.70 200,000.00	(23,344.31) 0.00	420,468.39 200,000.00	2,733.33 295.83
WI St Txbl GO Bonds	1.857%	10/02/19	05/01/24	518	1.860%	275,000.00	275,000.00	0.00	275,000.00	425.56
Connectict St A Txbl Municipal Bonds	1.998%	06/11/20	07/01/24	579	2.000%	120,000.00	120,000.00	0.00	120,000.00	999.00
NYC. NY Txbl GO Bonds	1.790%	10/04/19	10/01/24	671	1.790%	675.000.00	675.000.00	0.00	675.000.00	2.013.75
NY ST Urban Dev Corp Bonds	1.115%	06/18/20	03/15/25	836	1.120%	395,000.00	395,000.00	0.00	395,000.00	929.79
FL ST Board of Admin Txbl Rev	1.258%	09/16/20	07/01/25	944	1.110%	100,000.00	100,707.00	(325.81)	100,381.19	524.17
FL ST Board of Admin Txbl Rev	1.258%	09/16/20	07/01/25	944	1.260%	410,000.00	410,000.00	0.00	410,000.00	2,149.08
Los Angeles CCD, CA Txbl GO Bonds	0.773%	11/10/20	08/01/25	975	0.770%	275,000.00	275,000.00	0.00	275,000.00	708.58
MN St Txbl GO Bonds	0.630% 2.888%	08/25/20 03/25/22	08/01/25	975	0.630%	740,000.00	740,000.00	0.00	740,000.00	1,554.00
New York St Dorm Auth Municipal Bonds	2.888%	03/25/22	03/15/27	1,566	2.890%	185,000.00	185,000.00	0.00	185,000.00	1,127.92
FN AL2092	3.000%	03/06/18	07/25/27	1,698	2.980%	121,828.74	121,981.02	(77.24)	121,903.78	304.57
FN AP4718	2.500%	07/20/18	08/25/27	1,729	2.750%	112,989.90	110,747.73	1,082.29	111,830.02	235.40
Fannie Mae Pool	3.500%	04/05/18	02/01/28	1,889	3.230%	171,466.96	175,378.56	(1,853.90)		500.11
Fannie Mae Pool	3.500%	04/05/18	03/01/28	1,918		33,487.91	34,251.86	(359.17)		97.67
FR ZT1267	2.500%	08/21/19	05/25/28	2,003	2.320%	133,416.58	135,271.92	(699.11)		277.95
FN CA1940 FNMA Pool #AU1266	4.000% 3.000%	07/11/18 10/31/17	06/01/28 07/25/28	2,010 2,064		142,083.07 171,954.09	146,301.15 176,333.56	(1,871.98)		473.61 429.89
FG J32374	2.500%	02/17/22	11/01/28	2,064	2.720%	280,355.14	285,261.35	(2,087.44) (574.96)		584.07
Fannie Mae Pool	4.000%	03/18/19	03/25/29	2,307	3.630%	69,286.13	71,418.86	(794.20)		230.95
FNMA Pool #AS4197	3.500%	07/16/15	01/01/30	2,589	3.000%	73,872.01	78,211.97	(2,213.93)		215.46
FHLMC Pool #U49048	3.000%	03/17/16	08/01/30	2,801	2.630%	140,774.59	146,955.47	(2,884.41)		351.94
FNMA Pool #AL7738	3.500%	02/17/16	11/01/30	2,893	2.960%	133,081.36	141,710.86	(3,982.97)		388.15
FR ZS7331	3.000%	02/13/20	12/01/30	2,923		252,910.70	262,473.90	(2,469.10)		632.28
FN FM1082	3.000%	08/19/19	09/25/31	3,221	2.720%	179,748.72	184,944.60	(1,416.63)		449.37
FG G16720 FG G16635	3.500% 3.000%	01/25/19 04/18/19	11/15/31 02/15/32	3,272 3,364	3.340% 2.930%	145,504.18 239,574.00	147,845.88 241,473.76	(704.67) (536.51)		424.39 598.94
FN FS2986	4.000%	10/21/22	10/01/32	3,593		432,277.14	419,443.91	144.83	419,588.74	1,440.92
Fannie Mae Pool	3.500%	02/13/18	01/25/33	3,709	3.300%	155,907.82	159,513.17	(1,161.09)		454.73
Freddie Mac Pool	4.000%	06/07/18	02/15/33	3,730		50,860.86	52,394.64	(467.94)		169.54
FN CA1455	4.000%	12/20/18	03/25/33	3,768	3.760%	180,846.14	185,550.96	(1,307.80)		602.82
FN BM5830	3.500%	06/05/19	04/25/34	4,164	3.180%	206,575.37	214,321.93	(1,810.06)		602.51
FN FM0047	3.000%	06/17/21	12/01/34	4,384	2.450%	227,181.97	241,558.33	(1,556.10)		567.95
FN FM2694	3.000%	06/05/19	03/01/35	4,474		251,871.73	265,409.84	(2,435.07)		629.68
FR SB0759	4.500%	10/18/22	03/01/35	4,474		267,630.51	264,285.13	32.59	264,317.72	1,003.61
FR SB0364 FR SB0666	3.500% 4.000%	06/21/21 05/13/22	06/01/35 06/01/35	4,566 4,566	2.830% 3.750%	214,539.45 457,150.06	231,166.28 469,150.26	(1,712.02) (498.85)		625.74 1,523.83
FN FM3701	2.500%	07/27/20	07/01/35	4,500	2.040%	215,269.25	227,882.68	(1,978.80)		448.48
FN FM5714	4.000%	03/19/21	11/01/35	4,719	3.230%	187,300.00	204.039.93	(1,933.22)		624.33
FHR 5050 XL	1.000%	02/11/22	07/01/36	4,962		292,455.83	285,509.99	387.35	285,897.34	243.71
				,			,			

FUND SOURCE	COUPON I	PURCHASE DATE	MATURITY DATE		YIELD TO MATURITY (COST)	<b>,</b>	PAR VALUE	PURCHASE PRICE	AMORTIZED DISCOUNT (PREMIUM)	AMORTIZED COST	ACCRUED INTEREST 11/30/22
Water Fund Operating Reserve (01-121800) Continued.											
FNA 201-M7	2.280%	09/04/19	12/01/22	1	1.860%		17,799.77	18,032.96	(233.19)	17,799.77	33.82
FNA 201-M7	2.280%	09/11/19	12/01/22	1	2.080%		32,939.80	33,145.05	(205.25)	32,939.80	62.59
FHLMC Series K032 A1	3.016%	06/13/18	02/01/23	63	2.960%		3,810.56	3,819.64	(8.75)	3,810.89	9.58
FHMS KP05 A1	3.203%	12/07/18	07/01/23	213	3.200%		8,607.69	8,607.66	0.03	8,607.69	22.98
FHMS K724 A2	3.062%	02/02/21	11/01/23	336	0.580%		315,404.99	336,707.15	(14,180.18)	322,526.97	804.81
FHLMC Multifamily Structured Pool	2.951%	12/15/17	02/01/24	428	2.600%		68,192.68	69,554.14	(1,101.00)	68,453.14	167.70
Fannie Mae ACES	3.346%	12/13/19	03/01/24	457	2.140%		170,059.44	178,323.26	(5,808.90)	172,514.36	474.18
FHLMC Multifamily Structured Pool	3.064%	05/31/22	08/01/24	610	3.000%		707,631.10	708,570.92	(218.07)	708,352.85	1,806.82
FHMS K732 A1	3.627% 3.062%	06/20/18	09/01/24	641	3.270%		36,168.67	36,891.54	(517.89)	36,373.65	109.32
FHMS K043 A2 FHMS K047 A1	2.827%	03/19/20 06/18/19	12/01/24 12/01/24	732 732	1.950% 2.490%		190,000.00 192,709.10	199,410.94 196,021.28	(5,392.60) (2,095.49)	194,018.34 193,925.79	484.82 453.99
FHMS KJ28 A1	1.766%	02/19/20	02/01/25	794	1.770%		7,955.75	7,955.72	(2,095.49)	7,955.74	11.71
FHMS K046 A2	3.205%	08/08/22	03/01/25	794 822	3.510%		710,000.00	7,955.72	0.02	7,955.74	1,896.29
FHMS K047 A2	3.329%	05/24/22	05/01/25	883	3.100%		710,000.00	714,548.44	0.00	714,548.44	1,969.66
FHMS K736 A1	1.895%	09/04/19	06/01/25	914	1.800%		92,994.12	93,459.09	(261.27)	93,197.82	146.85
FHLMC Multifamily Structured Pool	3.139%	04/11/19	06/01/25	914	2.780%		505,991.31	516,110.62	(5,987.41)	510,123.21	1,323.59
FHLMC Series K049 A2	3.010%	09/06/22	07/01/25	944	3.770%		565,000.00	553,545.51	957.32	554,502.83	1,417.21
FHMS KJ31 A1	0.569%	10/20/20	05/01/26	1,248	0.570%		64,005.06	64,003.78	0.49	64,004.27	30.35
FHMS K737 A1	2.116%	01/22/20	06/01/26	1,279	2.030%		462,327.81	464,636.68	(1,033.70)	463,602.98	815.24
FHMS KJ40 A1	3.400%	07/14/22	06/01/28	2.010	3.400%		329,072.60	329,068.64	0.00	329,068.64	932.37
FHMS K750 A1	3.000%	11/03/22	11/01/28	2,163	4.260%		635,000.00	592,799.81	0.00	592,799.81	1,481.67
FHMS KJ42 A1	3.902%	09/15/22	07/01/29	2,405	3.900%		429,284.89	429,268.57	0.00	429,268.57	1,395.89
FHR 4096 PA	1.375%	02/21/20	08/01/27	1,705	1.490%		244,192.67	242,208.60	737.90	242,946.50	279.80
FNR 2012-107 GA	1.500%	12/03/19	09/01/27	1,736	1.690%		111,421.46	109,880.71	594.82	110,475.53	139.28
FHS 287 150	1.500%	12/21/17	10/01/27	1,766	1.840%		128,973.36	125,104.15	1,953.60	127,057.75	161.22
FNR 2012-145 EA	1.250%	02/07/20	01/01/28	1,858	1.440%		129,457.80	127,622.13	652.05	128,274.18	134.85
FNR 2013-39 MP	1.750%	12/09/19	05/01/28	1,979	1.860%		281,403.60	279,029.26	841.06	279,870.32	410.38
FNR 2013-19 GE	2.500%	10/25/19	03/01/33	3,744	2.400%		161,710.48	163,479.17	(409.58)	163,069.59	336.90
Freddie Mac	3.000%	05/03/19	04/01/34	4,140	2.960%		297,831.44	299,297.33	(350.98)	298,946.35	744.58
FHR 3745 NP	4.000%	09/12/19	06/01/39	6,027	3.740%		31,982.66	33,125.78	(185.99)	32,939.79	106.61
FNR 2013-75 PC	2.500%	04/15/20	04/01/43	7,427	2.200%		202,949.51	213,921.48	(1,250.24)	212,671.24	422.81
FNR 2015-33 P	2.500%	02/14/20	06/01/45	8,219	2.400%		185,652.98	189,191.99	(389.05)	188,802.94	386.78
FNR 2016-19 AH	3.000%	07/08/20	04/01/46	8,523	2.580%		106,305.19	114,788.83	(786.68)	114,002.15	265.76
FHR 5000 LB FNR 2016-79 HA	1.250% 2.000%	08/07/20 06/05/20	07/01/46 11/01/46	8,614 8,737	1.160% 1.830%		245,915.52 167,851.06	250,756.99 173,988.14	(430.68) (575.51)	250,326.31 173,412.63	256.16 279.75
Fannie Mae Notes	0.250% 0.250%	07/08/20 10/02/20	07/10/23 12/01/23	222 366	0.320% 0.280%		1,395,000.00	1,392,000.75	2,393.92 335.22	1,394,394.67	1,365.94 626.88
Freddie Mac Notes							510,000.00	509,495.10		509,830.32	
Fannie Mae Notes FHLB Bonds	2.500% 2.500%	02/07/19 02/14/19	02/05/24 02/13/24	432 440	2.580%		930,000.00	926,540.40	2,641.67	929,182.07	7,491.67
Federal Farm Credit Banks Notes	0.875%	04/03/20	04/08/24	440	2.580% 0.880%		1,020,000.00 1,420,000.00	1,016,389.20 1,420,000.00	2,741.75 0.00	1,019,130.95 1,420,000.00	7,650.00 1,829.24
Fannie Mae Notes	1.625%	01/08/20	01/07/25	769	1.690%		1,210,000.00	1,206,140.10	2,234.68	1,208,374.78	7,865.00
Federal Home Loan Bank Notes	0.500%	04/15/20	04/14/25	866	0.600%		1,060,000.00	1,054,742.40	2,234.66	1,057,506.68	691.94
Fannie Mae Notes	0.625%	06/01/20	04/14/25	874	0.500%		500,000.00	502,950.00	(1,507.23)	501,442.77	338.54
Fannie Mae Notes	0.625%	04/22/20	04/22/25	874	0.670%		1,225,000.00	1,222,476.50	1,315.71	1,223,792.21	829.43
Fannie Mae Notes	0.500%	06/29/20	06/17/25	930	0.470%		1,000,000.00	1,001,280.00	(624.11)	1,000,655.89	2,277.78
Freddie Mac Notes	0.375%	07/21/20	07/21/25	964	0.480%		420,000.00	417,908.40	987.32	418,895.72	568.75
Federal Home Loan Bank Notes	0.375%	09/10/20	09/04/25	1.009	0.440%		150,000.00	149,550.00	200.63	149,750.63	135.94
Freddie Mac Notes	0.375%	09/23/20	09/23/25	1,028	0.440%		680,000.00	677,953.20	894.35	678,847.55	481.67
Federal Home Loan Bank Notes	1.100%	07/20/22	08/20/26	1,359	3.410%		770,000.00	702,617.30	6,051.80	708,669.10	2,376.31
Federal Home Loan Bank Notes	1.100%	08/03/22	08/20/26	1.359	3.000%		770,000.00	714,521.50	4,504.34	719,025.84	2,376.31
Federal Home Loan Bank Notes	0.830%	08/19/22	02/10/27	1,533	3.370%		740,000.00	662,492.40	4,927.13	667,419.53	1,893.78
Federal Home Loan Bank Notes	1.020%	08/16/22	02/24/27	1,547	3.240%		780,000.00	707,608.20	4,685.98	712,294.18	2,143.70
	Weighted A	vg Maturity	1,237		1.749%	\$	73,995,876.85	\$ 73,833,830.72	(70,702.82)	\$ 73,763,127.90	218,466.92

US Treaspy Notes	FUND SOURCE	COUPON RATE	PURCHASE DATE	MATURITY DATE		YIELD TO MATURITY (COST)	PAR VALUE	PURCHASE PRICE	AMORTIZED DISCOUNT (PREMIUM)	AMORTIZED COST	ACCRUED INTEREST 11/30/22
ST Tensury Notes	Water Fund L-T Water Capital Reserve (01-121900)										
US Treasury Notes	IIIT - Money Market (PFM Asset Management)	3.820%	11/30/22	12/01/22	1	3.820%	254,836.43	254,836.43	0.00	254,836.43	-
US Treasury Notes 2.00% 079/10 2015/25 800 1,000 00 1,000		2.500%	05/05/22	04/30/24	517	2.810%	200,000.00	198,804.69	345.75	199,150.44	428.18
US Treasury Notes											3,573.90
US Treasury Notes											1,467.39
US Treasury Notes 22979 (1972) 10720 (1972)											677.88 140.88
US Treasury Notes 2,20% 60076 11/1025 1,003 0,330% 34,000,000 38,87,79 91 6128											19.75
US Treasury Notes											144.78
US Treasury Notes					1,081						104.42
US Treasury Notes 1,62% 050112 0215526 1,173 0,895% 500,000 22,782.97 (8,034.21) 514,789.76 2,384 US Treasury Notes 1,62% 050116 051526 1,262 2,395% 275,000.00 220,980.41 1,321,74 281,192.21 105 105 105 105 105 105 105 105 105 10											114.36
US Treatury Notes											1,253.40
US Treasury Notes   16,95%   091/018   0611/5/20   1,262   2,000%   275,000.00   250,086.74   13,213.74   264,194.21   1917   19											2,384.51
US Treasury Notes											179.56 197.51
US Treasury Notes											198.90
US Treasury Notes	US Treasury Notes							246.552.73			588.74
US Treasury Notes   2,259%   060041   0815/27   1,719   2,959%   25,000.00   28,056.16   6,802.03   242,355.39   1,555											1,046.20
US Treasury Notes	US Treasury Notes							236,035.16	6,820.23	242,855.39	1,650.82
US Treasury Notes											1,650.82
US Treasury Notes 0.825% 12/11/20 11/30/27 1.867 0.680% 200,000.00 200,109.38 (30.85) 200,078.53 5.3 5.0 5.0 5.0 5.0 5.0 5.0 5.0 5.0 5.0 5.0											254.14
US Treasury Notes											248.62 3.43
US Treasury Notes 2.75% 01/301/9 02/15/28 1.993 2.710% 250,000.00 429,772.66 (306.40) 250,416.26 2.01											523.10
US Treasury Notes											2.017.66
US Treasury Notes 1.00% 68/02/21 67/31/28 2.070 0.99% 400,000.00 400,203.13 (38.51) 400,164.62 13.33 (US Treasury Notes 1.125% 69/02/21 08/31/28 2.101 1.070% 400,000.00 401,359.38 (241.64 401,117.74 1.144 US Treasury Notes 3.125% 69/01/19 11/15/28 2.237 2.470% 150,000.00 158,320.31 (3.125.19) 155,195.12 201 US Treasury Notes 1.138% 69/01/19 21/15/29 2.269 2.100% 100,000.00 104,460.25 (1.585.65) 102,800.00 102,800.00 104,460.25 (1.585.65) 102,800.00 104,800.25 (1.585.65) 102,800.00 104,460.25 (1.585.65) 102,800.00 104,460.25 (1.585.65) 102,800.00 104,460.25 (1.585.65) 102,800.00 104,460.25 (1.585.65) 102,800.00 104,460.25 (1.585.65) 102,800.00 104,460.25 (1.585.65) 102,800.00 104,460.25 (1.585.65) 102,800.00 104,460.25 (1.585.65) 102,800.00 104,460.25 (1.585.65) 102,800.00 104,460.25 (1.585.65) 102,800.00 104,460.25 (1.585.65) 102,800.00 102,800.00 104,460.25 (1.585.65) 102,800.00 102,800.0											489.23
US Treasury Notes 1.12% 6900221 68/31/28 2.101 1.070% 400,000.00 401,359.38 (241 64) 401,117.74 1.143 (US Treasury Notes 1.138% 0105622 12/31/28 2.223 1.580% 250,000.00 246,601.56 439.45 247,041.01 1.438 (US Treasury Notes 2.625% 04/01/19 02/15/29 2.696 2.120% 15,000.00 0246,601.56 439.45 247,041.01 1.438 (US Treasury Notes 2.625% 04/01/19 02/15/29 2.699 2.490% 15,000.00 010,4405.25 (1.585.65) 102,820.00 77,000 05,000 05,000 00 00,000 00 011,769.53 (656.58) 102,820.00 77,000 05,000 00 0246,303.59 302.43 246,611.05 61,155 05,000 00 0246,303.59 302.43 246,611.05 61,155 05,000 00 0246,303.59 302.43 246,611.05 61,155 05,000 00 0246,303.59 302.43 246,611.05 61,155 05,000 00 0246,303.59 302.43 246,611.05 61,155 05,000 00 0246,303.59 302.43 246,611.05 61,155 05,000 00 0246,303.59 302.43 246,611.05 61,155 05,000 00 0246,303.59 302.43 246,611.05 61,155 05,000 00 0246,303.59 302.43 246,611.05 61,155 05,000 00 0246,303.59 302.43 246,611.05 61,155 05,000 05,000 00 0246,303.59 302.43 246,611.05 61,155 05,000 05,000 00 0246,303.59 302.43 246,611.05 61,155 05,000 05,000 00 00,000 00 0246,303.59 302.43 246,611.05 61,000 05,000 05,000 00 00,000 00 0246,303.59 302.43 246,611.05 61,000 05,000 05,000 00 00,000 00 0246,303.59 302.43 246,611.05 61,000 05,000 05,000 00 00,000 00 0246,303.59 302.43 246,611.05 61,000 05,000 05,000 00 00,000 00 0246,303.59 302.43 246,611.05 61,000 05,000 00,											17.17
US Treasury Notes 1.138% 0/50/119 1/16/28 2.177 2.470% 150,000.00 158,320.31 (3,125.19) 155,196.12 201 157 reasury Notes 1.138% 0/105/22 12/3128 2.223 1.580% 100,000.00 246,801.56 439.45 247.041.01 1.438 US Treasury Notes 2.625% 0/40/119 0/215/29 2.269 2.120% 100,000.00 104,406.25 (1,585.65) 102,820.60 77 (20.120 1.200 1.2											1,336.96
US Treasury Notes	US Treasury Notes									401,117.74	1,143.65
US Treasury Notes 2,625% 06/03/19 02/15/29 2,269 2,120% 100,000.00 104,406.25 (1,585.65) 102,820.60 777. US Treasury Notes 2,265% 04/01/19 02/15/29 2,269 2,409 150,000.00 151,769.53 (656.88) 151,112.95 1,155 US Treasury Notes 2,275% 06/03/22 04/30/29 2,343 3,110% 250,000.00 246,308.59 302.43 246,611.02 611 US Treasury Notes 3,250% 07/05/22 04/30/29 2,404 2,870% 50,000.00 246,308.59 302.43 246,611.02 611 US Treasury Notes 3,250% 07/05/22 04/30/29 2,404 2,870% 50,000.00 246,308.59 302.43 246,611.02 611 US Treasury Notes 1,750% 02/03/29 1/15/29 2,240 2,870% 50,000.00 246,365.47 (1,266.27) 253,099.20 193 US Treasury Notes 1,500% 03/04/22 02/15/30 2,634 1,820% 50,000.00 249,414.06 14,364 249,557.70 65 US Treasury Notes 0,625% 06/29/20 08/15/30 2,634 1,820% 50,000.00 249,414.06 14,364 249,557.70 65 US Treasury Notes 0,625% 11/03/21 08/15/30 2,815 1,500% 250,000.00 249,414.06 14,364 249,557.70 65 US Treasury Notes 0,875% 12/11/20 08/15/30 2,815 1,500% 250,000.00 199,687.19 26.28 199,893.47 77 US Treasury Notes 1,125% 11/05/21 02/15/31 2,990 1,480% 175,000.00 199,687.19 26.28 199,893.47 77 US Treasury Notes 1,250% 11/03/21 08/15/31 2,990 1,480% 175,000.00 199,687.27 66.21 170,198.48 577 US Treasury Notes 1,250% 11/03/21 08/15/31 3,279 1,480% 150,000.00 242,745.00 242,814 24 29,302.00 277 US Treasury Notes 1,250% 11/03/21 08/15/31 3,272 1,400% 450,000.00 242,745.00 125.41 424,870.41 757 US Treasury Notes 1,250% 06/03/22 11/15/31 3,272 1,400% 450,000.00 242,811 35.51 124,000 247,815.15 1,400 247,815.15 1	US Treasury Notes										207.18 1.438.52
US Treasury Notes 2,87% 0,401/19 02/15/29 2,269 2,490% 150,000.0 151,769.53 05,052 (151,112.95 1,155) S Treasury Notes 2,875% 0,505/22 04/30/29 2,374 2,950% 250,000.0 246,933.59 217.31 247,150.90 11 US Treasury Notes 3,250% 07/06/22 06/30/29 2,404 2,870% 500,000.0 51,199.19 (695.74) 511,296 51,600											770.38
US Treasury Notes 2,75% 6060322 04/30/29 2,244 2,870% 250,000.00 246,308.59 302.43 246,611.02 611 US Treasury Notes 2,75% 6060322 06/31/29 20/31/29 2,374 2,950% 250,000.00 246,308.59 217.31 247,150.90 11 US Treasury Notes 1,75% 6203029 11/15/29 2,464 2,870% 550,000.00 511,992.19 (895.74) 511,266.45 6,800 US Treasury Notes 1,750% 2020020 11/15/29 2,454 1,860% 250,000.00 243,355.47 (1,256.27) 253,099.20 15/15/20 US Treasury Notes 0,625% 61/29/20 06/15/30 2,634 1,820% 550,000.00 488,164.06 1,108.22 489,272.28 2,201 US Treasury Notes 0,625% 61/29/20 06/15/30 2,815 1,500% 250,000.00 248,144.06 1,108.22 489,272.28 2,201 US Treasury Notes 0,625% 11/03/21 04/15/30 2,815 1,500% 250,000.00 232,148.44 2,182.72 234,331.16 45/15/15 (1,256.27) 1,105/21 1/11/20 1											1,155.57
US Treasury Notes 1,76% 62/30/29 2,44 2,870% 500,000.00 511,992.19 (695.74) 511,256.45 6,800 US Treasury Notes 1,76% 62/30/29 11/15/29 2,55/2 1,560% 250,000.00 248,8164.06 1,108.22 489,272.28 2,20′1 US Treasury Notes 0,62% 66/29/20 65/15/30 2,63/4 1,820% 500,000.00 488,164.06 1,108.22 489,272.28 2,20′1 US Treasury Notes 0,62% 66/29/20 65/15/30 2,63/4 1,820% 500,000.00 249,414.06 143.84 249,557.70 68 US Treasury Notes 0,625% 61/103/21 0,94/15/30 2,815 1,500% 250,000.00 232,148.44 2,182.72 22 243,331.16 45/103/20 1,105/21 0,105/21											615.50
US Treasury Notes  1,750% 02/03/20 11/15/29 2,542 1,560% 250,000.00 254,355.47 (1,256.27) 253,099.0 159. US Treasury Notes  1,500% 03/04/22 02/15/30 2,654 1820% 500,000.00 488,164.06 1,108.22 489,272.28 2,207 US Treasury Notes  0,625% 06/29/20 05/15/30 2,654 1820% 500,000.00 249,414.06 143.64 249,557.70 66 US Treasury Notes  0,625% 10/32/1 08/15/30 2,815 1,500% 250,000.00 249,414.06 143.64 249,557.70 66 US Treasury Notes  0,825% 11/33/21 08/15/30 2,815 1,500% 250,000.00 249,414.06 143.64 249,557.70 66 US Treasury Notes  0,875% 12/11/20 11/15/30 2,907 0,880% 200,000.00 199,867.19 26.28 199,893.47 77 US Treasury Notes  1,125% 11/05/21 08/15/31 3,180 1,540% 250,000.00 199,867.19 26.28 199,893.47 77 US Treasury Notes  1,250% 11/05/21 08/15/31 3,180 1,540% 250,000.00 243,389.14 727.89 244,097.03 917 US Treasury Notes  1,375% 02/22/222 11/15/31 3,180 1,540% 250,000.00 427,517.58 1,784.42 429,302.00 277 US Treasury Notes  2,875% 06/03/22 05/15/32 3,454 2,910% 250,000.00 427,517.58 1,784.42 429,302.00 277 US Treasury Notes  2,875% 06/03/22 05/15/32 3,454 2,910% 250,000.00 427,517.58 1,784.42 429,302.00 277 US Treasury Notes  0,375% 06/02/21 06/11/24 559 0,400% 425,000.00 424,745.00 125.41 424,870.41 75.00 11/04/20/26 1,237 0,970% 200,000.00 199,084.00 295.97 199,379.97 195.00 11/04/20/26 1,237 0,970% 200,000.00 199,084.00 295.97 199,379.97 195.00 11/04/20/26 1,237 0,970% 200,000.00 100,000.00 0,00 0,00 0,00 0,00											18.89
US Treasury Notes 0.625% 66/29/20 05/15/30 2.733 0560% 250,000.00 488,164.06 1,108.22 449,272.28 2,201 US Treasury Notes 0.625% 66/29/20 05/15/30 2.723 0560% 250,000.00 249,414.06 143.64 249,557.70 66 US Treasury Notes 0.825% 11/03/21 08/15/30 2.907 0.880% 200,000.00 199,867.19 26.28 199,893.47 77 11/05/21 05/15/30 2.907 0.880% 200,000.00 199,867.19 26.28 199,893.47 77 11/05/21 05/15/30 2.907 0.880% 200,000.00 199,867.19 26.28 199,893.47 77 11/05/21 05/15/30 2.907 0.880% 200,000.00 199,867.19 26.28 199,893.47 77 11/05/21 05/15/30 2.907 0.880% 200,000.00 199,867.19 26.28 199,893.47 77 11/05/21 05/15/30 2.907 0.880% 200,000.00 199,867.19 26.28 199,893.47 77 11/05/21 05/15/30 2.909 1.480% 175,000.00 199,867.19 26.28 199,893.47 77 11/05/21 05/15/30 2.909 1.480% 175,000.00 199,867.19 26.28 199,893.47 77 11/05/21 05/15/30 2.909 1.480% 175,000.00 199,867.19 27.89 244,097.03 911 11/05/21 05/15/30 2.909 1.480% 175,000.00 247,267.15 11/05/21 05/15/30 2.909 1.480% 175,000.00 247,267.15 11/05/21 05/15/30 2.909 1.480% 125,000.00 247,267.15 11/05/21 05/15/30 2.909 1.480% 125,000.00 247,267.15 11/05/21 05/15/30 2.909 1.480% 125,000.00 249,287.11 35.51 249,322.62 311 11/05/21 05/15/30 180 11/05/21 05/15/30 180 11/05/21 05/15/30 180 11/05/21 05/15/30 180 11/05/21 05/15/30 180 11/05/21 05/15/30 180 11/05/21 05/15/30 180 11/05/21 05/15/30 199,379.97			07/06/22		2,404						6,800.27
US Treasury Notes 0.625% 06/29/20 05/15/30 2.723 0.650% 250,000.00 234,148.04 2,182.77 0 68 US Treasury Notes 0.625% 11/03/21 08/15/30 2.815 1.500% 250,000.00 234,148.04 2,182.72 234,331.16 458 US Treasury Notes 0.875% 12/11/20 11/15/30 2.907 0.880% 200,000.00 199,867.19 26.28 199,893.47 77 0.000 0 0.000											193.37
US Treasury Notes 0.82% 11/03/21 08/15/30 2.815 1.500% 250.000.00 232,148.44 2,182.72 234.331.16 458 1/15 1/15 1/15 1/15 1/15 1/15 1/15 1/											2,201.09 69.06
US Treasury Notes 1,125% 12/11/20 11/15/30 2,907 0,880% 200,000.00 199,867.19 26.28 199,893.47 77. US Treasury Notes 1,125% 11/05/21 0,921/531 2,999 1,480% 175,000.00 169,572.27 626.21 170,198.48 57. US Treasury Notes 1,250% 11/03/21 0,81/531 3,180 1,540% 250,000.00 243,369.14 727.89 244,097.03 917. US Treasury Notes 1,375% 02/22/22 11/15/31 3,272 1,940% 450,000.00 427,517.58 1,784.42 429,302.00 27. US Treasury Notes 2,875% 06/03/22 0,81/532 3,454 2,910% 250,000.00 427,517.58 1,784.42 429,302.00 27. Asian Development Bank Corp Notes 0,375% 06/02/21 06/11/24 559 0,400% 425,000.00 424,745.00 125.41 424,870.41 75.51 1.11 1.11 1.11 1.11 1.11 1.11 1.											458.56
US Treasury Notes 1.125% 11/05/21 02/15/31 2,999 1,480% 175,000.00 169,572.27 626.21 170,198.48 577. US Treasury Notes 1.250% 11/03/21 08/15/31 3,190 1,540% 250,000.00 243,369.14 727.89 224,097.03 971. US Treasury Notes 1.375% 02/22/22 11/15/31 3,272 1,940% 450,000.00 427,517.58 1,784.42 429,302.00 273. US Treasury Notes 0.375% 06/03/22 05/15/52 3,454 2,910% 250,000.00 249,267.11 35.51 249,322.62 317.  Asian Development Bank Corp Notes 0.375% 06/03/22 106/11/24 559 0.400% 425,000.00 427,517.58 1,784.42 429,302.00 273.  Asian Development Bank Corp Notes 0.375% 04/13/21 06/11/24 559 0.400% 425,000.00 424,745.00 125.41 424,870.41 755.  NY ST Urban Dev Corp Bonds 0.622% 07/17/20 03/15/23 105 0.620% 60,000.00 199,084.00 295.97 199,379.97 195.  NY ST Urban Dev Corp Bonds 0.622% 07/17/20 03/15/23 105 0.620% 60,000.00 100,000.00 0.00 60,000.00 100,000.00											77.35
US Treasury Notes 2.875% 06/03/22 05/15/32 3.454 2.910% 250,000.00 249,287.11 35.51 249,302.00 27.  Asian Development Bank Corp Notes 0.375% 06/03/22 05/15/32 3.454 2.910% 250,000.00 249,287.11 35.51 249,302.02 37.  Asian Development Bank Corp Notes 0.375% 06/02/21 06/11/24 559 0.400% 425,000.00 424,745.00 125.41 424,870.41 75.  Inter-American Devel Bk Corp Notes 0.875% 04/13/21 04/20/26 1,237 0.970% 200,000.00 199,084.00 295.97 199,379.97 199.  NY ST Urban Dev Corp Bonds 0.622% 07/17/20 03/15/23 105 0.620% 60,000.00 60,000.00 0.00 60,000.00 76.  Avondale School Dist, MI Txbl GO Bonds 1.650% 02/04/20 05/01/23 152 1.650% 100,000.00 100,000.00 0.00 100,000.00 13.  Univ of CO Txbl Rev Bonds 2.569% 10/22/19 06/01/23 183 1.950% 75,000.00 76,617.00 (1,393.37) 75,223.63 96.  Port Auth of NYNJ, Txbl Rev Bonds 1.086% 07/02/20 07/01/23 213 1.090% 55,000.00 55,000.00 0.00 55,000.00 246.  Long Beach CCD, CA Txbl GO Bonds 1.743% 10/09/19 08/01/23 244 1.740% 70,000.00 70,000.00 0.00 70,000.00 70,000.00 40.00 120,000.00 175,000.00 75,000.00 0.00 0.00 0.00 0.00 0.00 0.00 0		1.125%									577.79
Asian Development Bank Corp Notes 0.375% 06/03/22 05/15/32 3.454 2.910% 250,000.00 249,287.11 35.51 249,322.62 317  Asian Development Bank Corp Notes 0.375% 06/02/21 06/11/24 559 0.400% 425,000.00 424,745.00 125.41 424,870.41 752  Inter-American Devel Bk Corp Notes 0.875% 04/13/21 04/20/26 12.37 0.970% 200,000.00 199,084.00 295.97 199,379.97 199  NY ST Urban Dev Corp Bonds 0.622% 07/17/20 03/15/23 105 0.620% 60,000.00 60,000.00 0.00 60,000.00 76  Avondale School Dist, MI Txbl GO Bonds 1.665% 02/04/20 05/01/23 162 1.665% 100,000.00 100,000.00 0.00 100,000.00 130  Univ of CO Txbl Rev Bonds 2.569% 10/22/19 06/01/23 183 1.950% 75,000.00 76,817.00 (1,393.37) 75,223.63 963  Port Auth of NY/NJ Txbl Rev Bonds 1.086% 07/02/20 07/01/23 213 1.090% 55,000.00 55,000.00 0.00 55,000.00 244  Long Beach CCD, CA Txbl GO Bonds 1.743% 10/09/19 08/01/23 244 1.740% 70,000.00 70,000.00 0.00 75,000.00 490  Tamalpais UHSD, CA Txbl GO Bonds 1.91% 09/20/19 08/01/23 244 1.940% 75,000.00 75,000.00 0.00 75,000.00 490  NYC, NY Txbl GO Bonds 1.91% 09/20/19 08/01/23 244 1.940% 175,000.00 75,000.00 0.00 75,000.00 490  NYC, NY Txbl GO Bonds 1.946% 11/07/19 11/15/23 350 1.950% 75,000.00 75,000.00 0.00 75,000.00 977  New York St Urban Dev Corp SAL Bonds 1.950% 08/23/19 03/01/24 457 1.950% 200,000.00 113,659.35 (5,978.42) 107,680.93 700  WI St Txbl GO Bonds 1.950% 08/23/19 03/01/24 457 1.950% 200,000.00 113,659.35 (5,978.42) 107,680.93 700  WI St Txbl GO Bonds 1.950% 06/11/20 07/01/24 578 1.860% 75,000.00 75,000.00 0.00 75,000.00 740  Txbl GO Bonds 1.757% 02/11/20 05/01/24 518 1.860% 75,000.00 75,000.00 0.00 75,000.0	US Treasury Notes									244,097.03	917.12
Asian Development Bank Corp Notes 0.375% 06/02/21 06/11/24 559 0.400% 425,000.00 424,745.00 125.41 424,870.41 752 11 11 11 11 11 11 11 11 11 11 11 11 11	US Treasury Notes					1.0 10 70					273.48
Inter-American Devel Bk Corp Notes   0.875%   04/13/21   04/20/26   1,237   0.970%   200,000.00   199,084.00   295.97   199,379.97   198, NY ST Urban Dev Corp Bonds   0.622%   07/17/20   03/15/23   105   0.620%   60,000.00   60,000.00   0.00   60,000.00   76,000.00   0.00   100,000.00   1	US Treasury Notes	2.875%	06/03/22	05/15/32	3,454	2.910%	250,000.00	249,287.11	35.51	249,322.62	317.68
Avondale School Dist, MI Txbl GO Bonds         1,650%         02/04/20         05/01/23         152         1,650%         100,000,00         100,000,00         0,00         100,000,00         137           Univ of CO Txbl Rev Bonds         2,569%         10/22/19         06/01/23         183         1,950%         75,000.00         76,617.00         (1,393.37)         75,223.63         963           Port Auth of NYNJ Txbl GO Bonds         1,086%         07/02/20         07/01/23         213         1,090%         55,000.00         55,000.00         0.00         55,000.00         55,000.00         0.00         55,000.00         248           Long Beach CCD, CA Txbl GO Bonds         1,743%         10/09/19         80/01/23         244         1,740%         70,000.00         70,000.00         0.00         70,000.00         492           NYC, NY Txbl GO Bonds         1,914%         09/20/19         80/01/23         244         1,940%         175,000.00         75,000.00         0.00         75,000.00         75,000.00         75,000.00         0.00         75,000.00         75,000.00         75,000.00         75,000.00         75,000.00         75,000.00         75,000.00         75,000.00         75,000.00         75,000.00         0.00         75,000.00         75,000.00 <t< td=""><td></td><td></td><td></td><td></td><td></td><td></td><td></td><td></td><td></td><td></td><td>752.60 199.31</td></t<>											752.60 199.31
Univ of CO Txbl Rev Bonds         2.569%         10/22/19         06/01/23         183         1,950%         75,000.00         76,617.00         (1,393.37)         75,223.63         968           Port Auth of NY/NJ Txbl Rev Bonds         1.086%         07/02/20         07/01/23         243         1.090%         55,000.00         55,000.00         0.00         55,000.00         25,000.00         0.00         70,000.00         0.00         70,000.00         400           Long Beach CCD, CA Txbl GO Bonds         1.743%         10/09/19         08/01/23         244         1.740%         70,000.00         70,000.00         0.00         70,000.00         400           Tamalpais UHSD, CA Txbl GO Bonds         1.971%         09/20/19         08/01/23         244         1.970%         75,000.00         75,000.00         0.00         75,000.00         400           TXP, DY Txbl GO Bonds         2.080         09/25/19         08/01/23         244         1.970%         75,000.00         75,000.00         0.00         75,000.00         400         400         400         400         400         400         400         400         400         400         400         400         400         400         400         400         400         400         40											78.79
Port Auth of NY/NJ Txbl Rev Bonds											137.50
Long Beach CCD, CA Txbl GO Bonds         1.743%         10/09/19         08/01/23         244         1.740%         70,000.00         70,000.00         0.00         70,000.00         40           Tamalpais UHSD, CA Txbl GO Bonds         1.971%         09/20/19         08/01/23         244         1.970%         75,000.00         75,000.00         0.00         75,000.00         492           NYC, NY Txbl GO Bonds         2.080%         09/25/19         08/01/23         244         1.940%         175,000.00         175,906.50         (749.61)         175,156.89         1.213           OR ST Dept of Trans Txbl Rev Bonds         1.946%         11/07/19         11/15/23         350         1.950%         75,000.00         75,000.00         0.00         0.00         75,000.00         97           Houston, TX Txbl GO Bonds         1.950%         08/23/19         03/15/24         457         1.950%         200,000.00         200,000.00         0.00         0.00         200,000.00         97           New York St Urban Dev Corp SAL Bonds         2.020%         10/24/19         03/15/24         471         2.020%         175,000.00         175,000.00         0.00         200,000.00         97           XI ST Trans Comm Txbl GO Bonds         1.775%         02/11/20 <t< td=""><td></td><td></td><td></td><td></td><td></td><td></td><td></td><td></td><td></td><td></td><td>963.38</td></t<>											963.38
Tamalpais UHSD, CA Txbl GO Bonds         1,971%         09/20/19         08/01/23         244         1,970%         75,000.00         75,000.00         0.00         75,000.00         492           NYC, NY Txbl GO Bonds         2.080%         09/25/19         08/01/23         244         1,940%         175,000.00         175,906.50         (749.61)         175,156.89         1,213           OR ST Dept of Trans Txbl Rev Bonds         1.946%         11/07/19         11/15/23         350         1.950%         75,000.00         0.00         75,000.00         0.00         75,000.00         9.75         0.00         0.00         75,000.00         0.00         200,000.00         9.75         0.00         0.00         200,000.00         9.75         0.00         0.00         200,000.00         9.75         0.00         0.00         200,000.00         9.75         0.00         0.00         200,000.00         9.75         0.00         0.00         200,000.00         9.75         0.00         0.00         200,000.00         0.00         0.00         200,000.00         9.75         0.00         0.00         0.00         0.00         0.00         0.00         0.00         0.00         0.00         0.00         0.00         0.00         0.00         0.00											248.88 406.70
NYC, NY Txbl GO Bonds 2,080% 09/25/19 08/01/23 244 1,940% 175,000.00 175,006.50 (749.61) 175,158.89 1,213 0R ST Dept of Trans Txbl Rev Bonds 1,946% 11/07/19 11/15/23 243 1,950% 75,000.00 75,000.00 0.00 20,000.00 0.00 975,000.00 0.00 20,000.00 0.00 975,000.00 0.00 0.00 0975,000.00 0.00 0.00 0975,000.00 0.00 0.00 0.00 0.00 0.00 0.00 0											492.75
CR ST Dept of Trans Txbl Rev Bonds         1,946%         11/07/19         11/15/23         350         1,950%         75,000.00         75,000.00         0.00         75,000.00         66           Houston, TX Txbl GO Bonds         1,950%         08/23/19         03/01/24         457         1,950%         200,000.00         200,000.00         0.00         200,000.00         975           New York St Urban Dev Corp SAL Bonds         2,020%         10/24/19         03/15/24         471         2,020%         175,000.00         175,000.00         0.00         200,000.00         975           TX ST Trans Comm Txbl GO Bonds         4,000%         12/11/19         04/01/24         488         1,990%         105,000.00         113,659.35         (5,978.42)         107,680.93         70           WI St Txbl GO Bonds         1,857%         10/02/19         05/01/24         518         1,860%         75,000.00         75,000.00         0.00         50,000.00         75,000.00         75,000.00         75,000.00         75,000.00         75,000.00         75,000.00         75,000.00         75,000.00         75,000.00         75,000.00         75,000.00         75,000.00         75,000.00         75,000.00         75,000.00         75,000.00         75,000.00         75,000.00         75,000.00<											1,213.33
Houston, TX Txbl GO Bonds	OR ST Dept of Trans Txbl Rev Bonds										64.87
TX ST Trans Comm Txbl GO Bonds 4.000% 12/11/19 04/01/24 488 1.990% 105,000.00 113,659.35 (5,978.42) 107,680.93 700 117,150 107,680.93 700 117,150 107,680.93 107,680.	Houston, TX Txbl GO Bonds			03/01/24			200,000.00	200,000.00	0.00	200,000.00	975.00
WI St Txbl GO Bonds 1.775% 02/11/20 05/01/24 518 1.780% 50,000.00 50,000.00 0.00 50,000.00 73 WI St Txbl GO Bonds 1.857% 10/02/19 05/01/24 518 1.860% 75,000.00 75,000.00 0.00 30,000.00 116 Connectict St A Txbl Municipal Bonds 1.998% 06/11/20 07/01/24 579 2.000% 30,000.00 30,000.00 0.00 30,000.00 124 Tamalpais UHSD, CA Txbl GO Bonds 2.021% 09/20/19 08/01/24 610 2.020% 60,000.00 60,000.00 0.00 60,000.00 404 NYC, NY Txbl GO Bonds 1.790% 10/04/19 10/01/24 671 1.790% 170,000.00 170,000.00 0.00 170,000.00 507 NY ST Urban Dev Corp Bonds 1.115% 08/18/20 03/15/25 836 1.20% 105,000.00 115,000.00 0.00 115,000.00 607 FL ST Board of Admin Txbl Rev 1.258% 09/16/20 07/01/25 944 1.260% 115,000.00 115,000.00 0.00 115,000.00 607											746.28
WI ST \table GO Bonds   1.857%   10\tag{0}\tag{2}\tag{0}   05\tag{0}\tag{1}\tag{2}   05\tag{0}\tag{0}\tag{2}   05\tag{0}\tag{2}   05\tag{0}											700.00
Connectict St A Txbl Municipal Bonds         1.998%         06/11/20         07/01/24         579         2.000%         30,000.00         30,000.00         0.00         30,000.00         245           Tamalpais UHSD, CA Txbl GO Bonds         2.021%         09/20/19         08/01/24         610         2.020%         60,000.00         60,000.00         0.00         60,000.00         40           NYC, NY Txbl GO Bonds         1.790%         10/04/19         10/12/25         836         1.20%         170,000.00         170,000.00         0.00         110,000.00         247           FL ST Board of Admin Txbl Rev         1.258%         09/16/20         07/01/25         944         1.260%         115,000.00         115,000.00         0.00         115,000.00         602											73.96
Tamalpais UHSD, CA Txbl GO Bonds         2.021%         09/20/19         08/01/24         610         2.020%         60,000.00         60,000.00         0.00         60,000.00         404           NYC, NY Txbl GO Bonds         17.790%         10/01/12         671         1.790%         170,000.00         170,000.00         0.00         170,000.00         507           NY ST Urban Dev Corp Bonds         1.115%         06/18/20         03/15/25         836         1.120%         105,000.00         105,000.00         0.00         105,000.00         247           FL ST Board of Admin Txbl Rev         1.258%         09/16/20         07/01/25         944         1.260%         115,000.00         115,000.00         0.00         115,000.00         600				05/01/24							116.06 249.75
NYC, NY Txbl GO Bonds 1,790% 10/04/19 10/12/4 671 1,790% 170,000.00 170,000.00 0.00 170,000.00 507 NY ST Urban Dev Corp Bonds 1,115% 06/18/20 03/15/25 836 1,120% 105,000.00 105,000.00 0.00 105,000.00 247 FL ST Board of Admin Txbl Rev 1,258% 09/16/20 07/01/25 944 1,260% 115,000.00 115,000.00 0.00 115,000.00 602											404.20
NY ST Urban Dev Corp Bonds 1.115% 06/18/20 03/15/25 836 1.120% 105,000.00 105,000.00 0.00 105,000.00 247 FL ST Board of Admin Txbl Rev 1.258% 09/16/20 07/01/25 944 1.260% 115,000.00 115,000.00 0.00 115,000.00 602											507.17
											247.16
Los Angeles CCD, CA Txbl GO Bonds 0.773% 11/10/20 08/01/25 975 0.770% 75 000 00 75 000 00 75 000 00 193	FL ST Board of Admin Txbl Rev	1.258%	09/16/20	07/01/25	944	1.260%	115,000.00	115,000.00	0.00	115,000.00	602.79
	Los Angeles CCD, CA Txbl GO Bonds New York St Dorm Auth Municipal Bonds	0.773% 2.888%	11/10/20 03/25/22	08/01/25 03/15/27	975 1.566	0.770% 2.890%	75,000.00 55,000.00	75,000.00 55,000.00	0.00	75,000.00 55,000.00	193.25 335.33

FUND SOURCE	COUPON I RATE	PURCHASE DATE	MATURITY DATE		YIELD TO MATURITY (COST)	PAR VALUE	PURCHASE PRICE	AMORTIZED DISCOUNT (PREMIUM)	AMORTIZED COST	ACCRUED INTEREST 11/30/22
Water Fund L-T Water Capital Reserve (01-121	1900) Continued									
FR ZT1267	2.500%	08/21/19	05/01/28	1,979	2.320%	34,750.36	35,233.62	(182.10)	35,051.52	72.40
FNMA Pool #AU1266	3.000%	10/31/17	07/01/28	2,040	2.720%	39,681.70	40,692.35	(481.72)	40,210.63	99.20
FG J32374	2.500%	02/17/22	11/01/28	2,163	2.220%	85,962.54	87,466.89	(176.30)	87,290.59	179.09
Fannie Mae Pool	4.000%	03/18/19	03/01/29	2,283	3.630%	14,697.06	15,149.48	(168.48)	14,981.00	48.99
FNMA Pool #AS4197	3.500%	07/16/15 03/17/16	01/01/30 08/01/30	2,589 2,801	3.000% 2.630%	18,250.75	19,323.01	(546.99)	18,776.02	53.23 52.79
FHLMC Pool #U49048 FNMA Pool #AL7738	3.000% 3.500%	03/17/16	11/01/30	2,893	2.960%	21,116.21 21,964.92	22,043.35 23,389.21	(432.67) (657.39)	21,610.68 22,731.82	64.06
FR ZS7331	3.000%	02/17/10	12/01/30	2,093	2.600%	64,572.95	67,014.61	(630.41)	66,384.20	161.43
FN FM1082	3.000%	08/19/19	09/01/31	3.197	2.720%	45,818.34	47,142.78	(361.10)	46,781.68	114.55
FG G16635	3.000%	04/18/19	02/01/32	3,350	2.930%	51,337.29	51,744.37	(114.96)	51,629.41	128.34
FN FS2986	4.000%	10/21/22	10/01/32	3,593	4.370%	142,508.95	138,278.21	47.75	138,325.96	475.03
FN BM5462	3.000%	06/21/19	11/01/32	3,624	2.800%	66,731.61	68,243.47	(388.97)	67,854.50	166.83
Freddie Mac Pool	4.000%	06/07/18	02/01/33	3,716	3.730%	15,649.43	16,121.34	(143.97)	15,977.37	52.16
FN CA1455	4.000%	12/20/18	03/01/33	3,744	3.760%	40,534.45	41,588.95	(293.12)	41,295.83	135.11
FN BM5830	3.500%	06/05/19	04/01/34	4,140	3.180%	51,643.84	53,580.50	(452.52)	53,127.98	150.63
FN FM0047	3.000%	06/17/21	12/01/34	4,384	2.450%	69,545.49	73,946.42	(476.36)	73,470.06	173.86
FR SB0759	4.500%	10/18/22	03/01/35	4,474	4.630%	95,582.33	94,387.55	11.64	94,399.19	358.43
FR SB0364	3.500%	06/21/21	06/01/35	4,566	2.830%	64,140.68	69,111.58	(511.84)	68,599.74	187.08
FR SB0666	4.000%	05/17/22 07/27/20	06/01/35	4,566	3.750% 2.040%	142,320.30	146,056.20	(155.30)	145,900.90	474.40
FN FM3701 FN FM5714	2.500% 4.000%	07/27/20	07/01/35 11/01/35	4,596 4,719	3.230%	58,430.23 51,315.05	61,853.89 55,901.32	(537.11) (529.65)	61,316.78 55,371.67	121.73 171.05
FHR 5050 XL	1.000%	02/11/22	07/01/36	4,719	1.180%	89,361.51	87,239.14	118.36	87,357.50	74.47
FN FM8086	3.500%	10/15/21	07/01/50	10,440	3.090%	164,786.92	177,789.63	(482.16)	177,307.47	480.63
T IV T WIGOOD	3.300 /0	10/13/21	07/01/31	10,440	3.03070	104,700.92	177,709.03	(402.10)	177,507.47	400.03
FNA 2013-M7 A2	2.280%	09/04/19	12/01/22	1	1.860%	4,296.51	4,352.80	(56.29)	4,296.51	8.16
FNA 2013-M7 A2	2.280%	09/04/19	12/01/22	1	1.860%	4,296.51	4,352.80	(56.29)	4,296.51	8.16
FNA 2013-M7 A2	2.280%	09/11/19	12/01/22	_ 1	2.080%	7,979.23	8,028.95	(49.72)	7,979.23	15.16
FHMS KP05 A1	3.203%	12/07/18	07/01/23	213	3.200%	1,804.83	1,804.83	0.00	1,804.83	4.82
FHMS K724 A2	3.062% 2.951%	02/02/21 12/15/17	11/01/23 02/01/24	336 428	0.580% 2.600%	88,127.87 20,982.39	94,079.94 21,401.31	(3,962.11)	90,117.83 21,062.53	224.87 51.60
FHLMC Multifamily Structured Pool Fannie Mae ACES	2.951% 3.346%	12/15/17	02/01/24	428 457	2.600%	20,982.39 43,081.71	45,175.21	(338.78) (1,471.59)	43,703.62	120.13
FHLMC Multifamily Structured Pool	3.064%	05/31/22	08/01/24	610	3.000%	448,979.73	449,576.03	(138.36)	449,437.67	1,146.39
FHMS K732 A1	3.627%	06/20/18	09/01/24	641	3.270%	10,333.91	10,540.45	(147.97)	10,392.48	31.23
FHMS K043 A2	3.062%	03/19/20	12/01/24	732	1.950%	49,324.33	50,172.09	(536.35)	49,635.74	116.20
FHMS K047 A1	2.827%	06/18/19	12/01/24	732	2.490%	50,000.00	52,476.56	(1,419.10)	51,057.46	127.58
FHMS KJ28 A1	1.766%	02/19/20	02/01/25	794	1.770%	2,066.42	2,066.41	0.01	2,066.42	3.04
FHMS K046 A2	3.205%	08/08/22	03/01/25	822	3.510%	235,000.00	233,246.68	0.00	233,246.68	627.65
FHMS K047 A2	3.329%	05/24/22	05/01/25	883	3.100%	220,000.00	221,409.38	0.00	221,409.38	610.32
FHMS KJ32 A1	0.516%	11/18/20	06/01/25	914	0.520%	15,540.58	15,540.51	0.03	15,540.54	6.68
FHMS K736 A1	1.895%	09/04/19	06/01/25	914	1.820%	22,911.59	23,026.14	(64.37)	22,961.77	36.18
FHLMC Multifamily Structured Pool	3.139%	04/11/19	06/01/25	914	2.780%	109,998.11	112,197.95	(1,301.60)	110,896.35	287.74
FHMS KJ31 A1	0.569%	10/20/20	05/01/26	1,248	1.820%	17,570.02	17,569.64	0.14	17,569.78	8.33
FHMS K737 A1	2.116%	01/22/20	06/01/26	1,279	2.030%	115,581.97	116,159.18	(258.42)	115,900.76	203.81
FHMS KJ40 A1	3.400%	07/14/22	06/01/28	2,010	3.400%	109,690.86	109,689.54	0.00	109,689.54	310.79
FHMS K750 A1 FHMS KJ42 A1	3.000% 3.902%	11/03/22 09/15/22	11/01/28 07/01/29	2,163 2,405	4.260% 3.900%	205,000.00 139,767.17	191,376.32 139,761.85	0.00	191,376.32 139,761.85	478.33 454.48
TIMO NOTE AT	3.302 /6	33113122	51101123	2,400	0.30070	100,101.11	100,701.00	3.00	133,701.00	454.40
FHR 4096 PA	1.375%	02/21/20	08/01/27	1,705	1.490%	63,326.94	62,812.41	191.36	63,003.77	72.56
FNR 2012-145 EA	1.250%	02/07/20	01/01/28	1,858	1.440%	33,393.71	32,920.21	168.19	33,088.40	34.79
FNR 2013-39 MP	1.750%	12/09/19	05/01/28	1,979	1.860%	71,871.25	71,264.83	214.81	71,479.64	104.81
Fannie Mae	2.500%	10/25/19	03/01/33	3,744	2.400%	41,200.14	41,650.76	(104.35)	41,546.41	85.83
Freddie Mac	3.000%	05/03/19	04/01/34	4,140	2.960%	54,984.26	55,254.88	(64.80)	55,190.08	137.46
FHR 3745 NP	4.000%	09/12/19	06/01/39	6,027	3.740%	7,036.20	7,287.68	(40.92)	7,246.76	23.45
FNR 2015-33 P FNR 2016-79 HA	2.500% 2.000%	02/14/20 06/05/20	06/01/45 11/01/46	8,219 8,737	2.400% 1.830%	47,569.42 42,315.36	48,476.20 43,862.53	(99.68) (145.09)	48,376.52 43,717.44	99.10 70.53
1 1417 2010-1011M	2.000%	00/03/20	1 1/0 1/40	0,131	1.00070	→2,310.30	+3,002.33	(140.09)	73,111.44	10.33

FUND SOURCE	COUPON RATE	PURCHASE DATE	MATURITY DATE		YIELD TO MATURITY (COST)	,	PAR VALUE	PURCHASE PRICE	AMORTIZED DISCOUNT (PREMIUM)	AMORTIZED COST	ACCRUED INTEREST 11/30/22
Water Fund L-T Water Capital Reserve (01-121900)	Continued										
Fannie Mae Notes	0.250%	06/01/20	05/22/23	173	0.310%		300,000.00	299,457.00	456.84	299,913.84	18.75
Fannie Mae Notes	0.250%	05/20/20	05/22/23	173	0.350%		365,000.00	363,901.35	926.08	364,827.43	22.81
Fannie Mae Notes Freddie Mac Notes	0.250% 0.250%	07/08/20 12/02/20	07/10/23 12/04/23	222 369	0.320% 0.280%		390,000.00 340,000.00	389,161.50 339.663.40	669.27 223.48	389,830.77 339,886.88	381.88 417.92
Fannie Mae Notes	2.500%	02/07/19	02/05/24	432	2.580%		195,000.00	194,274.60	553.90	194,828.50	1,570.83
FHLB Bonds	2.500%	02/07/19	02/03/24	440	2.580%		215,000.00	214,238.90	577.92	214,816.82	1,612.50
Federal Farm Credit Banks Notes	0.875%	04/03/20	04/08/24	495	0.880%		345,000.00	345,000.00	0.00	345.000.00	444.43
Federal Home Loan Bank Notes	0.500%	04/15/20	04/14/25	866	0.600%		260,000.00	258,710.40	678.03	259,388.43	169.72
Fannie Mae Notes	0.625%	04/22/20	04/22/25	874	0.670%		320,000.00	319,340.80	343.69	319,684.49	216.67
Fannie Mae Notes	0.500%	06/29/20	06/17/25	930	0.470%		500,000.00	500,640.00	(312.06)		1,138.89
Freddie Mac Notes	0.375%	07/21/20	07/21/25	964	0.480%		115,000.00	114,427.30	270.34	114,697.64	155.73
Federal Home Loan Bank Notes Federal Home Loan Bank Notes	0.375% 1.100%	09/10/20 07/20/22	09/04/25 08/20/26	1,009 1,359	0.440% 3.410%		40,000.00 250,000.00	39,880.00 228,122.50	53.50 1,964.87	39,933.50 230,087.37	36.25 771.53
Federal Home Loan Bank Notes	1.100%	08/03/22	08/20/26	1,359	3.000%		255,000.00	236,627.25	1,491.70	238,118.95	771.53 786.96
FNMA Benchmark Note	1.875%	12/20/18	09/24/26	1,394	2.970%		500,000.00	462,350.00	19.143.84	481,493.84	1,744.79
Federal Home Loan Bank Notes	0.830%	08/19/22	02/10/27	1,533	3.370%		245,000.00	219,338.70	1,631.28	220,969.98	627.00
Federal Home Loan Bank Notes	1.020%	08/16/22	02/24/27	1,547	3.240%		255,000.00	231,333.45	1,531.95	232,865.40	700.83
Fannie Mae Notes	0.750%	10/07/20	10/08/27	1,773	0.770%		210,000.00	209,699.70	92.03	209,791.73	231.88
Fannie Mae Notes	0.875%	08/05/20	08/05/30	2,805	0.930%		100,000.00	99,485.00	119.48	99,604.48	281.94
Federal Home Loan Bank Notes	3.500%	08/05/22	06/11/32	3,481	3.410%		230,000.00	237,378.40	(241.98)	237,136.42	4,494.58
	Weighted A	vg Maturity	1,637		1.804%	\$	24,814,570.36	\$ 24,721,870.06	1,810.30	\$ 24,723,680.36	\$ 72,988.39
Capital Reserve (01-122000)											
IIIT - Money Market (PFM Asset Management)	3.820%	11/30/22	12/01/22	1	3.820%		645,473.62	645,473.62	0.00	645,473.62	-
US Treasury Notes	1.250%	06/29/20	07/31/23	243	0.170%		350,000.00	361,593.75	(9,102.02)		1,462.30
US Treasury Notes	0.125%	10/07/20	09/15/23	289	0.190%		950,000.00	948,107.42	1,384.13	949,491.55	252.59
US Treasury Notes	0.250%	10/15/21	09/30/23	304	0.390%		3,365,000.00	3,355,667.38	5,361.01	3,361,028.39	1,432.90
US Treasury Notes US Treasury Notes	0.250%	11/27/20 01/05/21	11/15/23 12/15/23	350 380	0.200% 0.170%		500,000.00	500,761.72 998,789.06	(515.57) 782.82	500,246.15 999,571.88	55.25 577.19
US Treasury Notes	0.125% 2.250%	11/05/21	12/13/23	396	0.170%		1,000,000.00 500.000.00	518.613.28	(9,259.28)		4.707.88
US Treasury Notes	0.750%	01/05/22	12/31/23	396	0.790%		750,000.00	749,472.66	240.03	749,712.69	2,353.94
US Treasury Notes	2.625%	11/02/21	12/31/23	396	0.540%		3,000,000.00	3,133,945.31	(66,802.67)		32,955.16
US Treasury Notes	0.125%	01/05/21	12/15/23	380	0.170%		750,000.00	748,095.70	1,134.55	749,230.25	275.14
US Treasury Notes	0.125%	03/01/21	02/15/24	442	0.270%		2,600,000.00	2,589,031.25	6,485.69	2,595,516.94	953.80
US Treasury Notes	0.125%	04/26/21	02/15/24	442	0.300%		3,000,000.00	2,985,703.13	8,139.72	2,993,842.85	1,100.54
US Treasury Notes	0.250% 0.375%	04/01/21 04/26/21	03/15/24 04/15/24	471 502	0.340% 0.340%		2,500,000.00	2,493,261.72	3,792.24	2,497,053.96	1,329.42
US Treasury Notes US Treasury Notes	0.250%	06/02/21	05/15/24	532	0.300%		3,000,000.00 1,700,000.00	3,002,929.69 1,697,343.75	(1,575.65) 1,345.41	3,001,354.04 1,698,689.16	1,452.61 187.85
US Treasury Notes	0.250%	06/29/21	06/15/24	563	0.460%		750,000.00	745,371.09	2,222.39	747,593.48	865.78
US Treasury Notes	0.375%	10/05/21	09/15/24	655	0.510%		1,300,000.00	1,294,820.31	2,028.51	1,296,848.82	1,036.95
US Treasury Notes	1.125%	02/07/22	01/15/25	777	1.500%		965,000.00	954,746.88	2,838.00	957,584.88	4,100.59
US Treasury Notes	1.500%	04/04/22	02/15/25	808	2.650%		1,000,000.00	968,398.44	7,267.15	975,665.59	4,402.17
US Treasury Notes	1.125%	09/02/21	02/28/25	821	0.520%		2,000,000.00	2,041,953.13	(14,971.51)		5,718.23
US Treasury Notes	0.500%	03/04/22	03/31/25	852	1.650%		400,000.00	386,250.00	3,330.37	389,580.37	340.66
US Treasury Notes US Treasury Notes	2.625% 0.375%	05/04/22 02/08/22	04/15/25 04/30/25	867 882	1.650% 1.580%		1,350,000.00 3,000,000.00	1,339,242.19 2,887,031.25	2,107.61 28,410.15	1,341,349.80 2,915,441.40	4,575.72 963.40
US Treasury Notes	2.750%	06/08/22	05/15/25	897	2.910%		3.000,000.00	2,986,757.81	2,174.09	2,988.931.90	3.646.41
US Treasury Notes	2.875%	07/06/22	06/15/25	928	2.860%		1,850,000.00	1,850,505.86	(69.64)		24,559.26
US Treasury Notes	3.000%	08/03/22	07/15/25	958	2.910%		1,000,000.00	1,002,500.00	(278.55)		11,331.52
US Treasury Notes	3.000%	08/03/22	07/15/25	958	2.780%		1,000,000.00	1,006,250.00	(696.38)		11,331.52
US Treasury Notes	3.000%	08/05/22	07/15/25	958	3.060%		1,400,000.00	1,397,539.06	270.13	1,397,809.19	15,864.13
US Treasury Notes US Treasury Notes	0.250% 4.250%	06/10/22 11/03/22	07/15/25 10/15/25	958 1,050	3.020% 4.460%		2,500,000.00 500,000.00	2,293,847.66 497,070.31	31,273.33 76.17	2,325,120.99 497,146.48	2,088.99 2,743.82
Intl Bank of Recon & Dev	0.125%	04/13/21	04/20/23	141	0.230%		415,000.00	414,140.95	694.30	414,835.25	59.08
Inter-American Devel Bk Corp Notes	0.500%	04/17/20	05/24/23	175	0.510%		495,000.00	494,831.70	142.27	494,973.97	48.13
Asian Development Bank Corp Notes	0.375%	06/02/21	06/11/24	559	0.400%		1,270,000.00	1,269,238.00	374.75	1,269,612.75	2,248.96
Asian Development Bank Corp Notes	0.625%	10/06/21	10/08/24	678	0.640%		420,000.00	419,773.20	86.96	419,860.16	386.46
NY ST Urban Dev Corp Bonds WI St Txbl GO Bonds	0.622% 1.749%	07/17/20 02/13/20	03/15/23 05/01/23	105 152	0.620% 1.750%		175,000.00 110,000.00	175,000.00 110,000.00	0.00 0.00	175,000.00 110,000.00	229.79 160.33
Avondale School Dist, MI TxbI GO Bonds	1.650%	02/13/20	05/01/23	152	1.650%		245,000.00	245,000.00	0.00	245,000.00	336.88
Univ of CO Txbl Rev Bonds	2.569%	10/22/19	06/01/23	183	1.950%		190,000.00	194,096.40	(3,529.88)		2,440.55
Port Auth of NY/NJ Txbl Rev Bonds	1.086%	07/02/20	07/01/23	213	1.090%		165,000.00	165,000.00	0.00	165,000.00	746.63
AZ Tran Board Txbl Rev Bonds	1.795%	02/12/20	07/01/23	213	1.800%		945,000.00	945,000.00	0.00	945,000.00	7,067.81
NYC, NY Txbl GO Bonds	2.080%	09/25/19	08/01/23	244	1.940%		465,000.00	467,408.70	(1,991.81)		3,224.00
CT ST Txble GO Bonds	0.508%	06/04/21	06/01/24	549	0.510%		540,000.00	540,000.00	0.00	540,000.00	1,371.60
New York St Dorm Auth Municipal Bonds Los Angeles CCD, CA Txbl GO Bonds	2.566% 0.773%	03/25/22 11/10/20	03/15/25 08/01/25	836 975	2.570% 0.770%		190,000.00 225,000.00	190,000.00 225,000.00	0.00 0.00	190,000.00 225,000.00	1,029.25 579.75
LOS ATIGETES CCD, CA TXDI GO DUTIUS	0.773%	11/10/20	00/01/20	9/5	0.770%		225,000.00	225,000.00	0.00	225,000.00	5/9./5

FUND SOURCE	COUPON F RATE	PURCHASE DATE	MATURITY DATE		YIELD TO MATURITY (COST)		PAR VALUE		PURCHASE PRICE	AMORTIZED DISCOUNT (PREMIUM)	AMORTIZED COST	IN	CCRUED ITEREST 1/30/22
Capital Reserve (01-122000) Continued													
FN AB8565	2.000%	04/09/18	03/01/23	91	2.260%		3,241.97		3,203.48	36.55	3,240.03		5.40
FN AL2092	3.000%	03/06/18	07/01/27	1,674	2.698%		92,841.84		92,957.88	(58.86)	92,899.02		232.10
Fannie Mae Pool	3.500%	04/05/18	02/01/28	1,889	3.230%		142,889.18		146,148.84	(1,544.91)	144,603.93		416.76
Fannie Mae Pool	3.500%	04/05/18	03/01/28	1,918	3.230%		78,138.49		79,921.02	(838.06)	79,082.96		227.90
Fannie Mae Pool	3.500%	04/05/18	04/01/28	1,949	3.240%		103,847.81		106,119.49	(1,058.96)	105,060.53		302.89
FR ZT1267	2.500%	08/21/19	05/01/28	1,979	2.320%		91,219.70		92,488.23	(478.00)	92,010.23		190.04
FN CA1940 FG J32374	4.000% 2.500%	07/11/18 02/17/22	06/01/28 11/01/28	2,010 2,163	3.640% 2.220%		102,841.10 254,957.10		105,894.21 259,418.85	(1,354.97) (522.88)	104,539.24 258,895.97		342.80 531.16
Fannie Mae Pool	4.000%	03/18/19	03/01/29	2,103	3.630%		40,941.79		42,202.02	(469.29)	41,732.73		136.47
FN FS2986	4.000%	10/21/22	10/01/32	3,593	4.370%		399,025.06		387,179.00	133.69	387,312.69		1,330.08
FR SB0364	3.500%	06/21/21	06/01/35	4,566	2.830%		192,421.99		207,334.70	(1,535.52)	205,799.18		561.23
FHR 5050 XL	1.000%	02/11/22	07/01/36	4,962	1.180%		265,376.58		259,073.89	351.48	259,425.37		221.15
Fannie Mae ACES	2.280%	09/11/19	12/01/22	1	2.080%		22,300.86		22,439.82	(138.96)	22,300.86		42.37
FHLMC Series K032 A1	3.016%	06/13/18	02/01/23	63	2.960%		2,762.69		2,769.27	(6.34)	2,762.93		6.94
FHMS K724 A2 Fannie Mae ACES	3.062% 3.346%	02/02/21 12/13/19	11/01/23 03/01/24	336 457	0.580% 2.140%		259,745.28		277,288.23	(11,677.79)	265,610.44		662.78 322.44
FHMS K047 A1	2.827%	06/18/19	12/01/24	732	2.140%		115,640.40 131,914.00		121,259.81 134,181.29	(3,950.06)	117,309.75 132,746.86		
FHMS K047 A1	3.205%	08/08/22	03/01/25	822	3.510%		645,000.00		640,187.70	(1,434.43) 0.00	640,187.70		310.77 1,722.69
FHMS K047 A2	3.329%	05/24/22	05/01/25	883	3.100%		650,000.00		654,164.06	0.00	654,164.06		1,803.21
FHMS KJ32 A1	0.516%	11/18/20	06/01/25	914	0.520%		45,707.52		45,707.32	0.09	45,707.41		19.65
FHLMC Series K049 A2	3.010%	09/06/22	07/01/25	944	3.770%		520,000.00		509,457.81	881.08	510,338.89		1,304.33
FHMS KJ31 A1	0.569%	10/20/20	05/01/26	1,248	0.570%		51,455.05		51,454.02	0.39	51,454.41		24.40
FHR 4096 PA	1.375%	02/21/20	08/01/27	1,705			164,554.21		163,217.21	497.25	163,714.46		188.55
FNR 2012-107 GA	1.500%	12/03/19	09/01/27	1,736	1.690%		76,291.73		75,236.77	407.28	75,644.05		95.36
FNR 2013-39 MP	1.750%	12/09/19	05/01/28	1,979	1.860%		192,946.62		191,318.64	576.68	191,895.32		281.38
FHR 3745 NP	4.000%	09/12/19	06/01/39	6,027	3.740%		21,748.23		22,525.56	(126.48)	22,399.08		72.49
FNR 2015-33 P	2.500%	02/14/20	06/01/45	8,219	2.400%		124,869.80		127,250.14	(261.67)	126,988.47		260.15
Freddie Mac Notes	0.250%	06/29/20	06/26/23	208	0.300%		895,000.00		893,666.45	1,080.53	894,746.98		963.37
Fannie Mae Notes	0.250%	07/08/20	07/10/23	222	0.320%		1,130,000.00		1,127,570.50	1,939.16	1,129,509.66		1,106.46
Freddie Mac Notes	0.250%	08/19/20	08/24/23	267	0.280%		1,070,000.00		1,068,908.60	827.00	1,069,735.60		720.76
Freddie Mac Notes Freddie Mac Notes	0.250% 0.250%	09/02/20 09/02/20	09/08/23 09/08/23	282 282	0.240% 0.260%		510,000.00 680,000.00		510,093.13 679,775.60	(69.32) 167.02	510,023.81 679,942.62		293.96 391.94
Freddie Mac Notes	0.250%	11/03/20	11/06/23	341	0.280%		1,220,000.00		1,218,902.00	757.38	1,219,659.38		211.81
Fannie Mae Notes	0.250%	11/23/20	11/27/23	362	0.290%		1,050,000.00		1,048,803.00	803.09	1,049,606.09		29.17
Freddie Mac Notes	0.250%	12/02/20	12/04/23	369	0.280%		990,000.00		989,019.90	650.71	989,670.61		1,216.88
Federal Home Loan Bank Notes	1.100%	07/20/22	08/20/26	1,359	3.410%		705,000.00		643,305.45	5,540.93	648,846.38		2,175.71
Federal Home Loan Bank Notes	0.830%	08/19/22	02/10/27	1,533	3.370%		675,000.00		604,300.50	4,494.34	608,794.84		1,727.44
Federal Home Loan Bank Notes	1.020%	08/16/22	02/24/27	1,547	3.240%		710,000.00		644,104.90	4,265.44	648,370.34		1,951.32
	Weighted A	vg Maturity	689		1.286%	\$	66,903,152.62	\$	66,484,411.67	1,052.41	\$ 66,485,464.08	\$	184,999.25
	TOTAL ALL	FUNDS			1.755%	\$	190,554,824.55		189,640,484.48		\$ 189,622,982.62		506,908.69
	Less: Net U	nsettled Trac	des		======	===	=========	====	========	========		====	=======
											\$ 189,622,982.62		
November 30, 2022	90 DAY US				4.37%								
	3 month US				4.14%								
	0-3 Year US				4.40%								
	1-3 Year US				4.45%								
	1-5 Year US 1-10 Year U				4.26% 4.10%								
	i-iu teal U	o rreasury i	IIdex		4.1070								

# DUPAGE WATER COMMISSION

# ELMHURST, ILLINOIS

# TREASURER'S REPORT

# STATEMENT OF CASH FLOWS

# For the Period from May 1, 2022 to November 30, 2022

CASH FLOWS FROM OPERATING ACTIVITIES		
Cash received from customers	\$	90,078,383
Cash payments to suppliers		(77,793,603)
Cash payments to employees	_	(2,203,126)
Net cash from operating activities		10,081,654
CASH FLOWS FROM NONCAPITAL		
FINANCING ACTIVITIES		
Cash received from sales taxes		42,074
Cash received/paid from long term loans		302,416
Cash payments for net pension activity	_	0
Net cash from noncapital financing activities		344,490
CASH FLOWS FROM CAPITAL AND		
RELATED FINANCING ACTIVITIES		
Interest paid		0
Principal Paid		0
Construction and purchase of capital assets	_	(1,416,737)
Net cash from capital and related financing activities		(1,416,737)
CASH FLOWS FROM INVESTING ACTIVITIES		
Investment income	_	865,019
Net cash from investing activities		865,019
Net Increase (Decrease) in cash and investments		9,874,426
CASH AND INVESTMENTS, MAY 1, 2022	-	216,846,377
CASH AND INVESTMENTS, NOVEMBER 30, 2022	\$ <u>_</u>	226,720,803

November 30, 2022 TREASURER'S REPORT DPWC MONTHLY CASH/OPERATING REPORT

	11/30/2022					
	YEAR END TARGETED	Amount	Amount			
	Reserve or Monthly Cash	On Hand	Over - (Under)			
	Amount-Needed		Target			
TABLE 1	Α	В	С			
RESERVE ANALYSIS						
A .Operating Reserve	\$ 70,978,829	\$ 73,763,128	\$ 2,784,299			
# of days per current fiscal year management budget	180	187				
B. Capital Reserve	\$ 63,050,000	\$ 64,163,746	\$ 1,113,746			
C. Long Term Water Capital Reserve	\$ 22,525,000	\$ 24,723,680	\$ 2,198,680			
D. O+M Account (1)	\$ 10,023,504	\$ 39,816,585	\$ 29,793,081			
E. Current Construction Obligation and Customer Construction Escrows	\$ 2,321,718	\$ 2,321,718	\$ -			
TOTAL CUMMARY CARL PEOPPLY ANALYSIS	400 000 004	A 004 F00 0FF	A 07.000.000			
TOTAL SUMMARY CASH + RESERVE ANALYSIS	\$ 168,899,051	\$ 204,788,857	\$ 35,889,806			
TABLE 2						
OTHER CASH			•			
F. General Fund		\$ 21,931,946				
G. Sales Tax		\$ -				
TOTAL TABLE 2-OTHER CASH		\$ 21,931,946				

Note 1: The O&M Account target varies from month to month. The cash balance should be enough to cover the current months operating cash outflows.

TOTAL MONTH END FUNDS CASH BALANCE-Table1+2

226,720,803



# **MEMORANDUM**

**To:** Chairman and Commissioners

**From:** Bill Fates, Treasurer

**Date:** 1/10/2023

**Subject:** TREASURER'S REPORT – December 31, 2022

I am pleased to report that I have reviewed and approved all journal entries and bank reconciliations for the month of December. I have also reviewed the monthly financial statements and budget status reports and found them to be in order.

#### **Summary of Cash & Investments (Page 4)**

- 1. Cash and investments totaled \$227.6 million on December 31<sup>st</sup>, an increase of \$0.9 million compared to the previous month.
- 2. The balance in the BMO Harris checking account was \$38.0 million on December 31<sup>st</sup>, an increase of \$0.9 million compared to the \$37.1 million reported last month.
- 3. The BMO Harris money market accounts had \$2.7 million at month-end, relatively unchanged from the prior month.
- 4. During the month of December, the IIIT money market accounts decreased by \$0.6 million from the prior month.
- 5. In December, U.S. Treasury investments increased by \$3.2 million and commercial paper increased by \$1.0 million. In addition, U.S. Agency investments decreased by \$3.7 million.
- 6. The current holdings of cash and investments are in compliance with the approved investment policy.
- 7. For the eight months ended December 31, 2022, the Commission's cash and investments increased a total of \$10.8 million.
  - The Operating & Maintenance Account was relatively unchanged for an ending balance of \$40.7 million.
  - The General Account increased by approximately \$10.2 million for an ending balance of \$22.0 million.

- The Operating Reserve Account increased by approximately \$463,000 for a balance of \$73.8 million.
- The Capital Reserve Fund decreased by about approximately \$94,000 for a balance of \$66.4 million.
- The Long-Term Capital Reserve Account increased by approximately \$175,000 for a balance of \$24.7 million.

# Summary of the Changes in Cash and Investments by Account

	Balance	Balance	Increase
Account	4/30/2022	12/31/2022	(Decrease)
Operations & Maintenance	\$40,712,748	\$40,734,528	\$21,780
General Account	11,764,287	22,000,351	10,236,064
Operating Reserve	73,340,284	73,803,509	463,225
Capital Reserve	66,483,336	66,388,895	(94,441)
Long-Term Cap. Reserve	24,545,723	24,720,612	174,889
Total Cash & Investments	\$216,846,378	\$227,647,895	\$10,801,517

#### Schedule of Investments (Pages 5-11)

- 1. The average yield to maturity on the Commission's investments was 1.94%, up from the prior month average yield to maturity of 1.76%.
- 2. The portfolio ended the month of December 2022 with \$8.9 million of unrealized losses, compared to \$6.1 million in unrealized losses at April 30, 2022.
- 3. The amortized cost of our investments was \$189.6 million at December 31st.

#### Statement of Cash Flows (Page 12)

- 1. The statement of cash flows shows a breakdown of the \$10.8 million increase in cash and investments for the fiscal year.
- 2. Operating activities increased cash by approximately \$11.1 million as of the end of December 2022. Included in this activity is the \$4.5 million received from Aqua Illinois.
- 3. The decrease in Loans Receivable increased cash by approximately \$387,000.
- 4. Capital Assets purchased were \$1.6 million.
- 5. Cash flow from investment activity generated approximately \$889,000 of income.

#### Reserve Analysis (Page 13)

- 1. The Operating Reserve account was \$73.8 million which is approximately 187 days, this amount meets the minimum balance per the reserve policy.
- 2. The Operating and Maintenance Account was \$40.7 million which is a balance currently sufficient to cover an estimated 103 days of normal operation and maintenance costs.

3. The reserve analysis report shows the Commission has met all recommended reserve balances on December 31<sup>st</sup>.

Respectfully submitted,

\_/s/ Bill Fates

Bill Fates, CPA Treasurer

#### DU PAGE WATER COMMISSION TREASURER'S REPORT SUMMARY OF CASH AND INVESTMENTS December 31, 2022

FUNDS CONSIST OF:	December 31, 2022	November 30, 2022	INCR (DECR.)
PETTY CASH CASH AT HARRIS BANK	1,300.00 38,010,426.08	1,300.00 37,096,520.00	0.00 913,906.08
TOTAL CASH	38,011,726.08	37,097,820.00	913,906.08
IIIT MONEY MARKET FUNDS BMO HARRIS MONEY MARKET FUNDS U. S. TREASURY INVESTMENTS U. S. AGENCY INVESTMENTS MUNICIPAL BONDS COMMERCIAL PAPER ASSET BACKED SEC/COLLATERALIZED MORTGAGE OBLIG CERTIFICATES OF DEPOSIT	9,535,546.65 2,722,801.70 108,319,298.16 31,242,901.88 12,640,065.58 1,939,756.67 23,235,798.38 0.00	10,110,843.82 2,718,764.52 105,118,346.69 34,948,907.90 13,011,343.45 962,401.39 22,752,374.85 0.00	(575,297.17) 4,037.18 3,200,951.47 (3,706,006.02) (371,277.87) 977,355.28 483,423.53 0.00
TOTAL INVESTMENTS	189,636,169.02	189,622,982.62	13,186.40
TOTAL CASH AND INVESTMENTS	227,647,895.10	226,720,802.62	927,092.48
	December 31, 2022	November 30, 2022	% CHANGE
IIIT MONEY MARKET FUNDS BMO HARRIS MONEY MARKET FUNDS U. S. TREASURY INVESTMENTS U. S. AGENCY INVESTMENTS MUNICIPAL BONDS COMMERCIAL PAPER ASSET BACKED SEC/COLLATERALIZED MORTGAGE OBLIG CERTIFICATES OF DEPOSIT	5.0% 1.4% 57.1% 16.5% 6.7% 1.0% 12.3% 0.0%	5.4% 1.4% 55.4% 18.4% 6.9% 0.5% 12.0% 0.0%	-5.7% 0.1% 3.0% -10.6% -2.9% 101.6% 2.1% N/A
TOTAL INVESTMENTS	100.0%	100.0%	0.0%

Note 1 - Investments are carried at amortized cost.

FUND SOURCE	COUPON F	PURCHASE DATE	MATURITY DATE		YIELD TO MATURITY (COST)	PAR VALUE	PURCHASE PRICE	AMORTIZED DISCOUNT (PREMIUM)	AMORTIZED COST	ACCRUED INTEREST 12/31/22
Water Fund Oper. & Maint. Acct. (01-121103)						 	 			
BMO Harris - Money Market	2.000%	12/31/22	01/01/23	1	2.000%	\$ 2,722,801.70	\$ 2,722,801.70	0.00	\$ 2,722,801.70	-
Water Fund General Account (01-121700)										
IIIT - Money Market	4.419%	12/31/22	01/01/23	1	4.419%	7,713,854.36	7,713,854.36	0.00	7,713,854.36	-
US Treasury Notes	1.750%	04/06/22	01/31/23	31	1.630%	1,500,000.00	1,501,406.25	(1,265.63)		10,985.05
US Treasury Notes US Treasury Notes	1.500% 1.500%	04/07/22 04/07/22	02/28/23 03/31/23	59 90	1.760% 1.830%	1,500,000.00 500.000.00	1,496,601.56 498.378.91	2,795.66 1,218.08	1,499,397.22 499,596,99	7,645.03 1.916.21
US Treasury Notes	0.250%	06/07/22	03/31/23	105	2.190%	2.500,000.00	2.459.179.69	27.213.54	2.486.393.23	1,339.29
US Treasury Notes	0.125%	06/07/22	05/31/23	151	2.270%	2,500,000.00	2,448,339.84	30.014.84	2,478,354.68	274.73
US Treasury Notes	1.375%	11/28/22	09/30/23	273	4.730%	1,000,000.00	972,773.44	3,025.17	975,798.61	3,513.05
US Treasury Notes	0.125%	11/28/22	10/15/23	288	4.770%	1,000,000.00	960,507.81	4,182.97	964,690.78	267.86
US Treasury Notes	0.250%	11/28/22	11/15/23	319	4.800%	1,000,000.00	957,656.25	4,090.02	961,746.27	324.59
Fed Home Ln Discount Notes	0.000%	12/01/22	06/01/23	152	4.730%	1,000,000.00	976,643.33	3,978.33	980,621.66	-
Credit Agricole CIB NY	0.000%	12/02/22	07/17/23	198	5.140%	1,000,000.00	968,598.33	4,150.00	972,748.33	-
MUFG Bank LTD NY	0.000%	11/30/22	08/11/23	223	5.560%	 1,000,000.00	 962,252.78	4,755.56	967,008.34	-
	Weighted A	vg Maturity	97		3.637%	\$ 22,213,854.36	\$ 21,916,192.55	84,158.54	\$ 22,000,351.09	\$ 26,265.81
Water Fund Operating Reserve (01-121800)	-									
IIIT - Money Market	4.419%	12/31/22	01/01/23	1	4.419%	1,000,978.86	1,000,978.86	0.00	1,000,978.86	-
US Treasury Notes	0.125%	09/29/21	10/15/23	288	0.300%	620,000.00	617,771.88	1,369.77	619,141.65	166.07
US Treasury Notes US Treasury Notes	2.625% 2.250%	11/02/21 01/29/19	12/31/23 12/31/23	365 365	0.530% 2.560%	750,000.00 1,270,000.00	783,662.11 1,251,991.80	(18,112.61) 14,356.40	765,549.50 1,266,348.20	54.39 78.94
US Treasury Notes	0.125%	02/18/21	02/15/24	411	0.210%	750,000.00	748,095.70	1,188.66	749,284.36	354.11
US Treasury Notes	2.375%	03/01/19	02/29/24	425	2.560%	550,000.00	545,208.98	3,676.10	548,885.08	4,438.36
US Treasury Notes	2.250%	04/20/22	03/31/24	456	2.580%	500,000.00	496,894.53	1,118.14	498,012.67	2,874.31
US Treasury Notes	2.125%	04/01/19	03/31/24	456	2.300%	1,050,000.00	1,041,140.63	6,649.38	1,047,790.01	5,700.72
US Treasury Notes	2.500%	05/04/22	04/30/24	486	2.710%	1,000,000.00	995,937.50	1,352.30	997,289.80	4,281.77
US Treasury Notes US Treasury Notes	2.000% 1.500%	05/28/19 05/06/21	04/30/24 11/30/24	486 700	2.100% 0.450%	1,420,000.00 1,000,000.00	1,413,121.88 1,036,992.19	5,023.82	1,418,145.70 1,019,890.42	4,864.09 1,318.68
US Treasury Notes	1.750%	01/02/20	12/31/24	731	1.650%	500,000.00	502,363.28	(17,101.77) (1,415.89)		24.17
US Treasury Notes	1.375%	02/03/20	01/31/25	762	1.370%	1,000,000.00	1,000,078.13	(45.50)		5,754.08
US Treasury Notes	2.000%	05/06/21	02/15/25	777	0.490%	1,000,000.00	1,056,406.25	(24,618.85)		7,554.35
US Treasury Notes	1.125%	03/02/20	02/28/25	790	0.830%	1,000,000.00	1,014,335.94	(8,127.90)		3,822.51
US Treasury Notes	0.250%	06/29/21	09/30/25	1,004	0.760%	1,000,000.00	978,867.19	7,484.25	986,351.44	638.74
US Treasury Notes US Treasury Notes	0.250% 0.375%	11/03/20 12/08/20	10/31/25 11/30/25	1,035 1.065	0.390% 0.380%	500,000.00 925,000.00	496,523.44 924,819.34	1,503.58 74.81	498,027.02 924,894.15	214.09 304.95
US Treasury Notes	0.375%	01/05/21	12/31/25	1,005	0.370%	1,500,000.00	1,500,410.16	(163.25)		15.54
US Treasury Notes	0.375%	03/01/21	01/31/26	1,127	0.690%	1,000,000.00	984,765.63	5,677.88	990,443.51	1,569.29
US Treasury Notes	1.625%	03/01/21	02/15/26	1,142	0.690%	1,000,000.00	1,045,585.94	(16,849.17)	1,028,736.77	6,137.91
US Treasury Notes	0.500%	09/03/21	02/28/26	1,155	0.720%	1,000,000.00	990,507.81	2,788.40	993,296.21	1,698.90
US Treasury Notes	0.750%	06/02/21	03/31/26	1,186	0.760%	750,000.00	749,707.03	95.83	749,802.86	1,437.16
US Treasury Notes US Treasury Notes	0.750% 1.625%	06/02/21 11/05/21	04/30/26 05/15/26	1,216 1,231	0.770% 1.050%	750,000.00 680,000.00	749,121.09 697,265.63	282.66 (4,410.47)	749,403.75 692,855.16	963.40 1,434.67
US Treasury Notes	0.750%	08/02/21	05/31/26	1,231	0.630%	500,000.00	502,753.91	(805.37)		329.67
US Treasury Notes	0.875%	10/26/21	06/30/26	1,277	1.150%	1,000,000.00	987,304.69	3,205.44	990,510.13	24.17
US Treasury Notes	0.625%	11/02/21	07/31/26	1,308	1.120%	750,000.00	732,744.14	4,226.74	736,970.88	1,961.62
US Treasury Notes	0.750%	01/05/22	08/31/26	1,339	1.350%	750,000.00	729,902.34	4,270.31	734,172.65	1,911.26
US Treasury Notes	0.875%	12/02/21	09/30/26	1,369	1.210%	1,000,000.00	984,414.06	3,464.53	987,878.59	2,235.58
US Treasury Notes	1.250%	02/14/22	11/30/26	1,430	1.920%	1,500,000.00	1,453,886.72	8,458.49	1,462,345.21	1,648.35
US Treasury Notes	1.250% 2.750%	02/14/22 05/04/22	12/30/26 04/30/27	1,460 1,581	1.930% 2.960%	1,500,000.00 1,000,000.00	1,453,007.81 990,312.50	8,469.68	1,461,477.49	51.80
US Treasury Notes US Treasury Notes	2.750%	05/04/22	04/30/27	1,581	2.960%	750,000.00	731,923.83	1,286.70 1,823.92	991,599.20 733,747.75	4,709.94 2,312.67
US Treasury Notes	2.625%	06/03/22	05/31/27	1,612	2.940%	500,000.00	492,812.50	835.85	493,648.35	1.153.85
US Treasury Notes	2.625%	06/03/22	05/31/27	1,612	2.920%	1,000,000.00	986,289.06	1,594.47	987,883.53	2,307.69
US Treasury Notes	3.250%	08/05/22	06/30/27	1,642	2.780%	1,000,000.00	1,021,250.00	(1,768.85)	1,019,481.15	89.78
US Treasury Notes	2.750%	08/05/22	07/31/27	1,673	2.770%	1,000,000.00	998,867.19	92.69	998,959.88	11,508.15

FUND SOURCE	COUPON F	PURCHASE DATE	MATURITY DATE		YIELD TO MATURITY (COST)	PAR VALUE	PURCHASE PRICE	AMORTIZED DISCOUNT (PREMIUM)	AMORTIZED COST	ACCRUED INTEREST 12/31/22
Water Fund Operating Reserve (01-121800) Continued.										
Intl Bank of Recon & Dev	0.125%	04/13/21	04/20/23	110	0.230%	510,000.00	508,944.30	898.07	509,842.37	125.73
Asian Development Bank Corp Notes	0.375%	06/02/21	06/11/24	528	0.400%	1,405,000.00	1,404,157.00	438.39	1,404,595.39	292.71
Inter-American Devel Bk Notes	0.500%	09/23/21	09/23/24	632	0.520%	710,000.00	709,474.60	222.91	709,697.51	966.39
NY ST Urban Dev Corp Bonds	0.622%	07/17/20	03/15/23	74	0.620%	220,000.00	220,000.00	0.00	220,000.00	402.92
Avondale School Dist, MI Txbl GO Bonds	1.650%	02/04/20	05/01/23	121	1.650%	350,000.00	350,000.00	0.00	350,000.00	962.50
Univ of CO Txbl Rev Bonds	2.569%	10/22/19	06/01/23	152	1.950%	280,000.00	286,036.80	(5,344.13)		599.43
Port Auth of NY/NJ Txbl Rev Bonds Long Beach CCD, CA Txbl GO Bonds	1.086% 1.743%	07/02/20 10/09/19	07/01/23 08/01/23	182 213	1.090% 1.740%	205,000.00 280,000.00	205,000.00 280,000.00	0.00 0.00	205,000.00 280,000.00	1,113.15 2,033.50
NYC, NY Txbl GO Bonds	2.080%	09/25/19	08/01/23	213	1.940%	685,000.00	688,548.30	(3,012.52)		5,936.67
OR ST Dept of Trans Txbl Rev Bonds	1.946%	11/07/19	11/15/23	319	1.950%	300,000.00	300,000.00	0.00	300,000.00	745.97
Houston, TX Txbl GO Bonds	1.950%	08/23/19	03/01/24	426	1.950%	765,000.00	765,000.00	0.00	765,000.00	4,972.50
New York St Urban Dev Corp SAL Bonds	2.020%	10/24/19	03/15/24	440	2.020%	680,000.00	680,000.00	0.00	680,000.00	4,044.49
TX ST Trans Comm Txbl GO Bonds	4.000%	12/11/19	04/01/24	457	1.990%	410,000.00	443,812.70	(24,010.67)		4,100.00
WI St Txbl GO Bonds	1.775%	02/11/20	05/01/24	487	1.780%	200,000.00	200,000.00	0.00	200,000.00	591.67
WI St Txbl GO Bonds	1.857%	10/02/19	05/01/24	487	1.860%	275,000.00	275,000.00	0.00	275,000.00	851.13
Connectict St A Txbl Municipal Bonds	1.998%	06/11/20	07/01/24	548	2.000%	120,000.00	120,000.00	0.00	120,000.00	1,198.80
NYC, NY Txbl GO Bonds	1.790%	10/04/19	10/01/24	640	1.790%	675,000.00	675,000.00	0.00	675,000.00	3,020.63
NY ST Urban Dev Corp Bonds FL ST Board of Admin Txbl Rev	1.115% 1.258%	06/18/20 09/16/20	03/15/25 07/01/25	805 913	1.120% 1.110%	395,000.00 100,000.00	395,000.00 100,707.00	0.00 (338.34)	395,000.00 100,368.66	1,296.81 629.00
FL ST Board of Admin Txbl Rev	1.258%	09/16/20	07/01/25	913	1.260%	410,000.00	410,000.00	0.00	410,000.00	2,578.90
Los Angeles CCD, CA Txbl GO Bonds	0.773%	11/10/20	08/01/25	944	0.770%	275,000.00	275,000.00	0.00	275,000.00	885.73
MN St Txbl GO Bonds	0.630%	08/25/20	08/01/25	944	0.630%	740,000.00	740,000.00	0.00	740,000.00	1,942.50
New York St Dorm Auth Municipal Bonds	2.888%	03/25/22	03/15/27	1,535	2.890%	185,000.00	185,000.00	0.00	185,000.00	1,573.16
FN AL2092	3.000%	03/06/18	07/25/27	1,667	2.980%	118,737.69	118,886.11	(76.64)		296.84
FN AP4718	2.500%	07/20/18	08/25/27	1,698	2.750%	110,827.30	108,628.04	1,082.27	109,710.31	230.89
Fannie Mae Pool	3.500%	04/05/18	02/01/28	1,858	3.230%	167,750.74	171,577.56	(1,846.77)		489.27
Fannie Mae Pool FR ZT1267	3.500% 2.500%	04/05/18 08/21/19	03/01/28 05/25/28	1,887 1,972	3.230% 2.320%	32,727.01 129,572.13	33,473.60 131,374.01	(357.41) (696.57)		95.45 269.94
FN CA1940	4.000%	07/11/18	06/01/28	1,972	3.640%	139,039.11	143,166.82	(1,867.30)		463.46
FNMA Pool #AU1266	3.000%	10/31/17	07/25/28	2.033	2.720%	164,823.97	169,021.84	(2,034.29)		412.06
FG J32374	2.500%	02/17/22	11/01/28	2.132	2.220%	273.887.32	278,680.34	(622.37)		570.60
Fannie Mae Pool	4.000%	03/18/19	03/25/29	2,276	3.630%	68,286.19	70,388.14	(800.66)		227.62
FNMA Pool #AS4197	3.500%	07/16/15	01/01/30	2,558	3.000%	71,707.32	75,920.11	(2,173.78)	73,746.33	209.15
FHLMC Pool #U49048	3.000%	03/17/16	08/01/30	2,770	2.630%	136,487.07	142,479.70	(2,831.95)		341.22
FNMA Pool #AL7738	3.500%	02/17/16	11/01/30	2,862	2.960%	131,441.19	139,964.34	(3,983.08)		383.37
FR ZS7331	3.000%	02/13/20	12/01/30	2,892	2.600%	248,486.67	257,882.59	(2,499.85)		621.22
FN FM1082 FG G16720	3.000% 3.500%	08/19/19 01/25/19	09/25/31 11/15/31	3,190 3,241	2.720% 3.340%	175,178.86	180,242.64	(1,416.34)		437.95 417.31
FG G16720 FG G16635	3.000%	04/18/19	02/15/32	3,333	2.930%	143,076.74 235,799.08	145,379.37 237,668.91	(708.24) (540.48)		589.50
FN FS2986	4.000%	10/21/22	10/01/32	3,562	4.370%	427,651.83	414,955.91	251.61	415,207.52	1,425.51
Fannie Mae Pool	3.500%	02/13/18	01/25/33	3,678	3.300%	153,916.10	157,475.39	(1,166.56)		448.92
Freddie Mac Pool	4.000%	06/07/18	02/15/33	3,699	3.730%	50,463.52	51,985.32	(473.11)		168.21
FN CA1455	4.000%	12/20/18	03/25/33	3,737	3.760%	179,446.35	184,114.75	(1,325.60)	182,789.15	598.15
FN BM5830	3.500%	06/05/19	04/25/34	4,133	3.180%	204,830.32	212,511.44	(1,838.86)		597.42
FN FM0047	3.000%	06/17/21	12/01/34	4,353	2.450%	225,313.29	239,571.40	(1,633.23)		563.28
FN FM2694	3.000%	06/05/19	03/01/35	4,443	2.570%	248,586.07	261,947.58	(2,479.25)		621.47
FR SB0759	4.500%	10/18/22	03/01/35	4,443	4.630%	266,018.47	262,693.24	55.21	262,748.45	997.57
FR SB0364 FR SB0666	3.500% 4.000%	06/21/21 05/13/22	06/01/35 06/01/35	4,535 4,535	2.830% 3.750%	213,227.28 447,592.40	229,752.42 459,341.71	(1,802.21) (564.89)		621.91 1,491.97
FN FM3701	2.500%	05/13/22	07/01/35	4,535	3.750% 2.040%	212,722.38	459,341.71 225,186.58	(2,026.29)		1,491.97
FN FM5701 FN FM5714	4.000%	03/19/21	11/01/35	4,688	3.230%	185,536.59	202,118.92	(2,011.39)		618.46
FHR 5050 XL	1.000%	02/11/22	07/01/36	4,931	1.180%	285,861.25	279,072.03	418.67	279,490.70	238.22
				,			-,-	****	-,	· · · <del></del>

FUND SOURCE	COUPON RATE	PURCHASE DATE	MATURITY DATE		YIELD TO MATURITY (COST)	PAR VALUE	PI	URCHASE PRICE	AMORTIZED DISCOUNT (PREMIUM)	AMORTIZED COST	IN	CCRUED NTEREST 12/31/22
Water Fund Operating Reserve (01-121800) Continued												
FHMS K724 A2	3.062%	02/02/21	11/01/23	305	0.580%	314,959.29		336,231.35	(14,818.26)	321,413.09		803.67
FHLMC Multifamily Structured Pool	2.951%	12/15/17	02/01/24	397	2.600%	63,295.27		64,558.95	(1,039.48)	63,519.47		155.65
Fannie Mae ACES	3.346%	12/13/19	03/01/24	426	2.140%	169,686.60		177,932.30	(5,962.69)	171,969.61		473.14
FHLMC Multifamily Structured Pool	3.064%	05/31/22	08/01/24	579	3.000%	706,589.34		707,527.78	(254.43)	707,273.35		1,804.16
FHMS K732 A1 FHMS K047 A1	3.627% 2.827%	06/20/18 06/18/19	09/01/24 12/01/24	610 701	3.270% 2.490%	28,522.55 181,189.45		29,092.60 184,303.64	(416.24)	28,676.36 182,284.89		86.21 426.85
FHMS K047 A1	3.062%	03/19/20	12/01/24	701	1.950%	190,000.00		199,410.94	(2,018.75) (5,563.01)	193,847.93		484.82
FHMS KJ28 A1	1.766%	03/19/20	02/01/25	763	1.770%	7,041.82		7,041.79	0.02	7,041.81		10.36
FHMS K046 A2	3.205%	08/08/22	03/01/25	791	3.510%	710,000.00		704,702.73	0.00	704,702.73		1,896.29
FHMS K047 A2	3.329%	05/24/22	05/01/25	852	3.100%	710,000.00		714,548.44	0.00	714,548.44		1,969.66
FHMS K736 A1	1.895%	09/04/19	06/01/25	883	1.800%	89,148.57		89,594.31	(257.09)	89,337.22		140.78
FHLMC Multifamily Structured Pool	3.139%	04/11/19	06/01/25	883	2.780%	494,871.56		504,768.49	(5,993.04)	498,775.45		1,294.50
FHLMC Series K049 A2	3.010%	09/06/22	07/01/25	913	3.770%	565,000.00		553,545.51	1,302.41	554,847.92		1,417.21
FHMS KJ31 A1	0.569%	10/20/20	05/01/26	1,217	0.570%	55,683.37		55,682.26	0.44	55,682.70		26.40
FHMS K737 A1	2.116%	01/22/20	06/01/26	1,248	2.030%	458,200.05		460,488.31	(1,055.13)	459,433.18		807.96
FHMS KJ40 A1	3.400%	07/14/22	06/01/28 11/01/28	1,979	3.400%	328,683.58		328,679.62	0.00	328,679.62		931.27
FHMS K750 A1 FHMS KJ43 A1	3.000% 4.377%	11/03/22 12/15/22	12/01/28	2,132 2,162	4.260% 4.380%	633,547.21 685,000.00		591,443.57 684,988.36	0.00 0.00	591,443.57 684,988.36		1,583.87 2,498.54
FHMS KJ42 A1	3.902%	09/15/22	07/01/29	2,102	3.900%	428,894.75		428,878.44	0.00	428,878.44		1,394.62
THING NOTE AT	3.30270	03/13/22	01/01/29	2,574	3.30070	420,034.73		420,070.44	0.00	420,070.44		1,554.02
FHR 4096 PA	1.375%	02/21/20	08/01/27	1,674	1.490%	237,797.08		235,864.97	740.65	236,605.62		272.48
FNR 2012-107 GA	1.500%	12/03/19	09/01/27	1,705	1.690%	106,256.18		104,786.86	583.36	105,370.22		132.82
FHS 287 150	1.500%	12/21/17	10/01/27	1,735	1.840%	125,019.03		121,268.45	1,926.31	123,194.76		156.27
FNR 2012-145 EA	1.250%	02/07/20	01/01/28	1,827	1.440%	125,172.87		123,397.96	649.57	124,047.53		130.39
FNR 2013-39 MP	1.750%	12/09/19	05/01/28	1,948	1.860%	271,676.99		269,384.72	835.19	270,219.91		396.20
FNR 2013-19 GE	2.500% 3.000%	10/25/19 05/03/19	03/01/33 04/01/34	3,713 4,109	2.400% 2.960%	160,129.52		161,880.92 293,725,78	(416.73)	161,464.19 293.373.14		333.60
Freddie Mac FHR 3745 NP	4.000%	05/03/19	06/01/34	5,996	3.740%	292,287.18 30,670.79		293,725.78 31,767.02	(352.64) (183.09)	293,373.14 31,583.93		730.72 102.24
FNR 2013-75 PC	2.500%	04/15/20	04/01/43	7,396	2.200%	201,398.49		212,286.61	(1,280.96)	211,005.65		419.58
FNR 2015-33 P	2.500%	02/14/20	06/01/45	8,188	2.400%	181,745.25		185,209.77	(392.49)	184,817.28		378.64
FNR 2016-19 AH	3.000%	07/08/20	04/01/46	8,492	2.580%	104,822.55		113,187.87	(803.31)	112,384.56		262.06
FHR 5000 LB	1.250%	08/07/20	07/01/46	8,583	1.160%	242,824.65		247,605.27	(440.95)	247,164.32		252.94
FNR 2016-79 HA	2.000%	06/05/20	11/01/46	8,706	1.830%	164,479.96		170,493.78	(583.29)	169,910.49		274.13
Fannie Mae Notes	0.250%	07/08/20	07/10/23	191	0.320%	1,395,000.00		1,392,000.75	2,478.83	1,394,479.58		1,656.56
Freddie Mac Notes	0.250%	10/02/20	12/01/23	335	0.280%	510,000.00		509,495.10	349.51	509,844.61		95.63
Fannie Mae Notes	2.500%	02/07/19	02/05/24	401	2.580%	930,000.00		926,540.40	2,700.50	929,240.90		9,429.17
FHLB Bonds	2.500%	02/14/19	02/13/24	409	2.580%	1,020,000.00		1,016,389.20	2,803.12	1,019,192.32		9,775.00
Federal Farm Credit Banks Notes	0.875%	04/03/20	04/08/24	464	0.880%	1,420,000.00		1,420,000.00	0.00	1,420,000.00		2,864.65
Fannie Mae Notes	1.625%	01/08/20	01/07/25	738	1.690%	1,210,000.00		1,206,140.10	2,300.28	1,208,440.38		9,503.54
Federal Home Loan Bank Notes	0.500%	04/15/20	04/14/25	835	0.600%	1,060,000.00		1,054,742.40	2,853.63	1,057,596.03		1,133.61
Fannie Mae Notes	0.625%	06/01/20	04/22/25	843	0.500%	500,000.00		502,950.00	(1,558.46)	501,391.54		598.96
Fannie Mae Notes	0.625%	04/22/20	04/22/25	843	0.670%	1,225,000.00		1,222,476.50	1,358.59	1,223,835.09		1,467.45
Fannie Mae Notes	0.500%	06/29/20	06/17/25	899	0.470%	1,000,000.00		1,001,280.00	(646.00)	1,000,634.00		194.44
Freddie Mac Notes Federal Home Loan Bank Notes	0.375% 0.375%	07/21/20 09/10/20	07/21/25 09/04/25	933 978	0.480% 0.440%	420,000.00 150,000.00		417,908.40 149,550.00	1,022.87 208.30	418,931.27 149,758.30		700.00 182.81
Freddie Mac Notes	0.375%	09/10/20	09/04/25	978	0.440%	680,000.00		677,953.20	208.30 929.14	678,882.34		694.17
Federal Home Loan Bank Notes	1.100%	09/23/20	08/20/26	1,328	3.410%	770,000.00		702,617.30	7,451.84	710,069.14		3,082.14
Federal Home Loan Bank Notes	1.100%	08/03/22	08/20/26	1,328	3.000%	770,000.00		714,521.50	5,667.97	720,189.47		3,082.14
Federal Home Loan Bank Notes	0.830%	08/19/22	02/10/27	1,502	3.370%	740.000.00		662,492,40	6.395.80	668.888.20		2.405.62
Federal Home Loan Bank Notes	1.020%	08/16/22	02/24/27	1,516	3.240%	780,000.00		707,608.20	6,043.60	713,651.80		2,806.70
	Weighted A	Avg Maturity	1,218		1.776%	\$ 74,034,567.05	\$	73,869,108.00	(65,598.59)	\$ 73,803,509.41	\$	213,420.75

FUND SOURCE	RATE			COUPON PURCHASE MATURITY RATE DATE DATE			YIELD TO MATURITY (COST)	PAR VALUE	PURCHASE PRICE	AMORTIZED DISCOUNT (PREMIUM)	AMORTIZED COST	ACCRUED INTEREST 12/31/22	
Water Fund L-T Water Capital Reserve (01-121900)													
IIIT - Money Market (PFM Asset Management)	4.419%	12/31/22	01/01/23	1	4.419%	86,081.64	86,081.64	0.00	86,081.64	-			
US Treasury Notes	1.875%	04/26/21	08/31/24	609	0.430%	525,000.00	550,204.10	(12,663.93)		3,344.70			
US Treasury Notes	2.000%	07/01/19	02/15/25	777	1.820%	250,000.00	252,412.11	(1,501.26)		1,888.59			
US Treasury Notes US Treasury Notes	2.625% 2.125%	05/05/22 05/03/16	04/15/25 05/15/25	836 866	2.980% 1.760%	200,000.00 150,000.00	198,000.00 154,558.59	447.96 (3,362.24)	198,447.96 151,196.35	1,125.00 413.85			
US Treasury Notes	2.875%	07/02/18	05/31/25	882	2.830%	250,000.00	250,732.42	(476.77)		631.87			
US Treasury Notes	0.250%	10/01/20	09/30/25	1,004	0.330%	340,000.00	338,578.91	637.07	339,215.98	217.17			
US Treasury Notes	2.250%	07/06/16	11/15/25	1,050	1.320%	105,000.00	113,613.28	(5,969.05)		306.73			
US Treasury Notes	2.250%	06/27/16	11/15/25	1,050	1.450%	115,000.00	123,036.52	(5,575.83)		335.95			
US Treasury Notes	0.375%	04/26/21	01/31/26	1,127	0.790%	1,000,000.00	980,468.75	6,892.06	987,360.81	1,569.29			
US Treasury Notes	1.625% 1.625%	03/01/21 06/04/18	02/15/26 05/15/26	1,142 1,231	0.690% 2.930%	500,000.00 250,000.00	522,792.97 227,099.61	(8,424.58) 13,190.81	514,368.39 240,290.42	3,068.95 527.45			
US Treasury Notes US Treasury Notes	1.625%	09/10/18	05/15/26	1,231	2.900%	275,000.00	250,980.47	13,479.39	264,459.86	580.20			
US Treasury Notes	2.000%	12/04/18	11/15/26	1,415	2.920%	225,000.00	210,445.31	7,460.47	217,905.78	584.25			
US Treasury Notes	2.750%	05/06/22	04/30/27	1,581	3.050%	250,000.00	246,552.73	454.59	247,007.32	1,177.49			
US Treasury Notes	0.500%	06/29/20	06/30/27	1,642	0.490%	500,000.00	500,195.31	(69.92)	500,125.39	6.91			
US Treasury Notes	2.250%	06/04/18	08/15/27	1,688	2.950%	250,000.00	236,035.16	6,949.15	242,984.31	2,124.66			
US Treasury Notes	2.250%	08/01/19	08/15/27	1,688	1.950%	250,000.00	255,566.41	(2,363.64)		2,124.66			
US Treasury Notes	0.500%	09/02/20	08/31/27	1,704 1,780	0.450% 2.440%	200,000.00	200,671.88	(223.70)		339.78 730.32			
US Treasury Notes US Treasury Notes	2.250% 0.625%	05/01/19 12/11/20	11/15/27 11/30/27	1,760	0.620%	250,000.00 200,000.00	246,328.13 200,109.38	1,577.53 (32.19)	247,905.66 200,077.19	109.89			
US Treasury Notes	0.625%	01/05/21	12/31/27	1,733	0.660%	200,000.00	199,476.56	148.67	199,625.23	3.45			
US Treasury Notes	2.750%	01/30/19	02/15/28	1,872	2.710%	250,000.00	250,722.66	(313.18)		2,596.81			
US Treasury Notes	2.875%	04/05/21	05/15/28	1,962	1.420%	385,000.00	422,717.97	(9,215.10)	413,502.87	1,437.10			
US Treasury Notes	1.250%	06/04/21	05/31/28	1,978	1.230%	500,000.00	500,664.06	(149.22)		549.45			
US Treasury Notes	1.000%	08/02/21	07/31/28	2,039	0.990%	400,000.00	400,203.13	(40.98)		1,673.91			
US Treasury Notes	1.125%	09/02/21	08/31/28	2,070	1.070% 2.470%	400,000.00	401,359.38	(258.14)		1,529.01 608.60			
US Treasury Notes US Treasury Notes	3.125% 1.138%	05/01/19 01/05/22	11/15/28 12/31/28	2,146 2,192	2.470% 1.580%	150,000.00 250,000.00	158,320.31 246,601.56	(3,199.20) 480.74	155,121.11 247,082.30	9.50			
US Treasury Notes	2.625%	06/03/19	02/15/29	2,238	2.120%	100,000.00	104,406.25	(1,624.21)		991.51			
US Treasury Notes	2.625%	04/01/19	02/15/29	2,238	2.490%	150,000.00	151,769.53	(671.79)		1,487.26			
US Treasury Notes	2.875%	05/05/22	04/30/29	2,312	3.110%	250,000.00	246,308.59	347.29	246,655.88	1,231.01			
US Treasury Notes	2.750%	06/03/22	05/31/29	2,343	2.950%	250,000.00	246,933.59	254.53	247,188.12	604.40			
US Treasury Notes	3.250%	07/06/22	06/30/29	2,373	2.870%	500,000.00	511,992.19	(841.47)		44.89			
US Treasury Notes US Treasury Notes	1.750% 3.875%	02/03/20 12/07/22	11/15/29 11/30/29	2,511 2,526	1.560% 3.690%	250,000.00 300.000.00	254,355.47 303,421.88	(1,294.08)		568.02 1.021.98			
US Treasury Notes	1.500%	03/04/22	02/15/30	2,526	1.820%	500,000.00	488,164.06	1,234.52	489,398.58	2,832.88			
US Treasury Notes	0.625%	06/29/20	05/15/30	2,692	0.650%	250,000.00	249,414.06	148.68	249,562.74	202.87			
US Treasury Notes	0.625%	11/03/21	08/15/30	2,784	1.500%	250,000.00	232,148.44	2,355.34	234,503.78	590.18			
US Treasury Notes	0.875%	12/11/20	11/15/30	2,876	0.880%	200,000.00	199,867.19	27.42	199,894.61	227.21			
US Treasury Notes	1.125%	11/05/21	02/15/31	2,968	1.480%	175,000.00	169,572.27	675.86	170,248.13	743.63			
US Treasury Notes	1.250%	11/03/21	08/15/31	3,149	1.540%	250,000.00	243,369.14	785.45	244,154.59	1,180.37			
US Treasury Notes US Treasury Notes	1.375% 2.875%	02/22/22 06/03/22	11/15/31 05/15/32	3,241 3,423	1.940% 2.910%	450,000.00 250,000.00	427,517.58 249,287.11	1,980.58 41.59	429,498.16 249,328.70	803.35 933.18			
US Treasury Notes	4.125%	12/29/22	11/15/32	3,607	3.850%	200,000.00	204,539.06	(3.77)		1,071.13			
Asian Development Bank Corp Notes	0.375%	06/02/21	06/11/24	528	0.400%	425,000.00	424,745.00	132.61	424,877.61	88.54			
Inter-American Devel Bk Corp Notes	0.875%	04/13/21	04/20/26	1,206	0.970%	200,000.00	199,084.00	311.52	199,395.52	345.14			
NY ST Urban Dev Corp Bonds	0.622%	07/17/20	03/15/23	74	0.620%	60,000.00	60,000.00	0.00	60,000.00	109.89			
Avondale School Dist, MI Txbl GO Bonds	1.650%	02/04/20	05/01/23	121	1.650%	100,000.00	100,000.00	0.00	100,000.00	275.00			
Univ of CO Txbl Rev Bonds	2.569%	10/22/19	06/01/23	152	1.950%	75,000.00	76,617.00	(1,431.46)		160.56			
Port Auth of NY/NJ Txbl Rev Bonds Long Beach CCD, CA Txbl GO Bonds	1.086% 1.743%	07/02/20 10/09/19	07/01/23 08/01/23	182 213	1.090% 1.740%	55,000.00 70,000.00	55,000.00 70,000.00	0.00 0.00	55,000.00 70,000.00	298.65 508.38			
NYC, NY Txbl GO Bonds	2.080%	09/25/19	08/01/23	213	1.940%	175,000.00	175,906.50	(769.62)		1,516.67			
OR ST Dept of Trans Txbl Rev Bonds	1.946%	11/07/19	11/15/23	319	1.950%	75,000.00	75,000.00	0.00	75,000.00	186.49			
Houston, TX Txbl GO Bonds	1.950%	08/23/19	03/01/24	426	1.950%	200,000.00	200,000.00	0.00	200,000.00	1,300.00			
New York St Urban Dev Corp SAL Bonds	2.020%	10/24/19	03/15/24	440	2.020%	175,000.00	175,000.00	0.00	175,000.00	1,040.86			
TX ST Trans Comm Txbl GO Bonds	4.000%	12/11/19	04/01/24	457	1.990%	105,000.00	113,659.35	(6,149.07)		1,050.00			
WI St Txbl GO Bonds	1.775%	02/11/20	05/01/24	487	1.780%	50,000.00	50,000.00	0.00	50,000.00	147.92			
WI St Txbl GO Bonds Connectict St A Txbl Municipal Bonds	1.857% 1.998%	10/02/19 06/11/20	05/01/24 07/01/24	487 548	1.860% 2.000%	75,000.00 30,000.00	75,000.00 30,000.00	0.00	75,000.00 30,000.00	232.13 299.70			
Tamalpais UHSD, CA Txbl GO Bonds	2.021%	09/20/19	08/01/24	579	2.000%	60,000.00	60,000.00	0.00	60,000.00	505.25			
NYC, NY Txbl GO Bonds	1.790%	10/04/19	10/01/24	640	1.790%	170,000.00	170,000.00	0.00	170,000.00	760.75			
NY ST Urban Dev Corp Bonds	1.115%	06/18/20	03/15/25	805	1.120%	105,000.00	105,000.00	0.00	105,000.00	344.72			
FL ST Board of Admin Txbl Rev	1.258%	09/16/20	07/01/25	913	1.260%	115,000.00	115,000.00	0.00	115,000.00	723.35			
Los Angeles CCD, CA Txbl GO Bonds	0.773% 2.888%	11/10/20 03/25/22	08/01/25 03/15/27	944 1,535	0.770% 2.890%	75,000.00 55,000.00	75,000.00 55,000.00	0.00 0.00	75,000.00 55,000.00	241.56 467.70			

FUND SOURCE	COUPON F	PURCHASE DATE	MATURITY DATE		YIELD TO MATURITY (COST)	PAR VALUE	PURCHASE PRICE	AMORTIZED DISCOUNT (PREMIUM)	AMORTIZED COST	ACCRUED INTEREST 12/31/22
Water Fund L-T Water Capital Reserve (01-12190)	0) Continued									
FR ZT1267	2.500%	08/21/19	05/01/28	1,948	2.320%	33,749.02	34,218.35	(181.43)		70.31
FNMA Pool #AU1266	3.000%	10/31/17	07/01/28	2,009	2.720%	38,036.29	39,005.03	(469.45)		95.09
FG J32374	2.500%	02/17/22	11/01/28	2,132	2.220%	83,979.38	85,449.02	(190.83)	85,258.19	174.96
Fannie Mae Pool	4.000%	03/18/19	03/01/29	2,252	3.630%	14,484.95	14,930.84	(169.85)		48.28
FNMA Pool #AS4197 FHLMC Pool #U49048	3.500% 3.000%	07/16/15 03/17/16	01/01/30 08/01/30	2,558 2,770	3.000% 2.630%	17,715.95 20,473.08	18,756.79 21,371.98	(537.07) (424.79)	18,219.72 20,947.19	51.67 51.18
FNMA Pool #AL7738	3.500%	02/17/16	11/01/30	2,770	2.960%	21,694.21	23,100.95	(657.40)	22,443.55	63.27
FR ZS7331	3.000%	02/17/10	12/01/30	2,892	2.600%	63,443.41	65,842.36	(638.26)	65,204.10	158.61
FN FM1082	3.000%	08/19/19	09/01/31	3.166	2.720%	44,653.47	45,944.24	(361.03)	45,583.21	111.63
FG G16635	3.000%	04/18/19	02/01/32	3.319	2.930%	50,528.38	50,929.05	(115.81)		126.32
FN FS2986	4.000%	10/21/22	10/01/32	3,562	4.370%	140,984.12	136,798.65	82.95	136,881.60	469.95
FN BM5462	3.000%	06/21/19	11/01/32	3,593	2.800%	65,641.27	67,128.43	(392.06)	66,736.37	164.10
Freddie Mac Pool	4.000%	06/07/18	02/01/33	3,685	3.730%	15,527.17	15,995.39	(145.56)	15,849.83	51.76
FN CA1455	4.000%	12/20/18	03/01/33	3,713	3.760%	40,220.70	41,267.04	(297.11)	40,969.93	134.07
FN BM5830	3.500%	06/05/19	04/01/34	4,109	3.180%	51,207.58	53,127.88	(459.72)		149.36
FN FM0047	3.000%	06/17/21	12/01/34	4,353	2.450%	68,973.45	73,338.18	(499.97)		172.43
FR SB0759	4.500%	10/18/22	03/01/35	4,443	4.630%	95,006.60	93,819.02	19.72	93,838.74	356.27
FR SB0364	3.500%	06/21/21	06/01/35	4,535	2.830%	63,748.38	68,688.88	(538.80)	68,150.08	185.93
FR SB0666	4.000%	05/17/22	06/01/35	4,535	3.750%	139,344.80	143,002.59	(175.86)		464.48
FN FM3701	2.500%	07/27/20	07/01/35	4,565	2.040%	57,738.94	61,122.09	(549.99)	60,572.10	120.29
FN FM5714	4.000%	03/19/21	11/01/35	4,688	3.230%	50,831.92	55,375.01	(551.06)		169.44
FHR 5050 XL FN FM8086	1.000% 3.500%	02/11/22 10/15/21	07/01/36 07/01/51	4,931 10,409	1.180% 3.090%	87,346.50 164,519.18	85,271.99 177,500.76	127.93 (518.50)	85,399.92 176,982.26	72.79 479.85
FHMS K724 A2	3.062%	02/02/21	11/01/23	305	0.580%	88,003.34	93,947.00	(4,140.39)	89,806.61	224.56
FHLMC Multifamily Structured Pool	2.951%	12/15/17	02/01/24	397	2.600%	19,475.49	19,864.32	(319.84)	19,544.48	47.89
Fannie Mae ACES	3.346%	12/13/19	03/01/24	426	2.140%	42,987.26	45,076.17	(1,510.55)		119.86
FHLMC Multifamily Structured Pool	3.064%	05/31/22	08/01/24	579	3.000%	448,318.75	448,914.17	(161.43)	448,752.74	1,144.71
FHMS K732 A1	3.627%	06/20/18	09/01/24	610	3.270%	8,149.30	8,312.18	(118.93)	8,193.25	24.63
FHMS K043 A2	3.062%	03/19/20	12/01/24	701	1.950%	46,375.85	47,172.93	(516.70)	46,656.23	109.25
FHMS K047 A1	2.827%	06/18/19	12/01/24	701	2.490%	50,000.00	52,476.56	(1,463.95)		127.58
FHMS KJ28 A1	1.766%	02/19/20	02/01/25	763	1.770%	1,829.04	1,829.03	0.01	1,829.04	2.69
FHMS K046 A2	3.205%	08/08/22	03/01/25	791	3.510%	235,000.00	233,246.68	0.00	233,246.68	627.65
FHMS K047 A2 FHMS KJ32 A1	3.329% 0.516%	05/24/22 11/18/20	05/01/25 06/01/25	852 883	3.100% 0.520%	220,000.00 15,298.69	221,409.38 15,298.62	0.00 0.03	221,409.38 15,298.65	610.32 6.58
FHMS K736 A1	1.895%	09/04/19	06/01/25	883	1.820%	21,964.14	22,073.95	(63.34)	22,010.61	34.69
FHLMC Multifamily Structured Pool	3.139%	04/11/19	06/01/25	883	2.780%	107,580.77	109,732.27	(1,302.83)	108,429.44	281.41
FHMS KJ31 A1	0.569%	10/20/20	05/01/26	1,217	1.820%	15,285.64	15,285.31	0.13	15,285.44	7.25
FHMS K737 A1	2.116%	01/22/20	06/01/26	1,248	2.030%	114,550.03	115,122.09	(263.78)		201.99
FHMS KJ40 A1	3.400%	07/14/22	06/01/28	1,979	3.400%	109,561.19	109,559.87	0.00	109,559.87	310.42
FHMS K750 A1	3.000%	11/03/22	11/01/28	2,132	4.260%	204,530.99	190,938.48	0.00	190,938.48	511.33
FHMS KJ42 A1	4.377%	12/15/22	12/01/28	2,162	4.380%	225,000.00	224,996.18	0.00	224,996.18	820.69
FHMS KJ42 A1	3.902%	09/15/22	07/01/29	2,374	3.900%	139,640.15	139,634.83	0.00	139,634.83	454.06
FHR 4096 PA	1.375%	02/21/20	08/01/27	1,674	1.490%	61,668.36	61,167.31	192.07	61,359.38	70.66
FNR 2012-145 EA	1.250%	02/07/20	01/01/28	1,827	1.440%	32,288.41	31,830.58	167.55	31,998.13	33.63
FNR 2013-39 MP	1.750%	12/09/19	05/01/28	1,948	1.860%	69,387.05	68,801.59	213.31	69,014.90	101.19
Fannie Mae	2.500% 3.000%	10/25/19 05/03/19	03/01/33	3,713	2.400%	40,797.35	41,243.56	(106.17)		84.99
Freddie Mac FHR 3745 NP	4.000%	05/03/19	04/01/34 06/01/39	4,109 5.996	2.960% 3.740%	53,960.70 6,747.59	54,226.28 6,988.75	(65.10)	54,161.18 6,948.47	134.90 22.49
FNR 2015-33 P	4.000% 2.500%	09/12/19	06/01/39	5,996 8,188	2.400%	46,568.15	6,988.75 47,455.84	(40.28) (100.57)	6,948.47 47,355.27	97.02
FNR 2016-79 HA	2.000%	06/05/20	11/01/46	8,706	1.830%	41,465.50	42,981.60	(147.05)		69.11

FUND SOURCE	COUPON I RATE	PURCHASE DATE	MATURITY DATE		YIELD TO MATURITY (COST)	PAR VALUE	PURCHASE PRICE	AMORTIZED DISCOUNT (PREMIUM)	AMORTIZED COST	ACCRUED INTEREST 12/31/22
Water Fund L-T Water Capital Reserve (01-121900)	Continued					 				
Fannie Mae Notes	0.0500/	06/04/20	05/22/22	140	0.2400/	200 000 00	200 457 00	470.07	200 020 27	04.25
Fannie Mae Notes Fannie Mae Notes	0.250% 0.250%	06/01/20 05/20/20	05/22/23 05/22/23	142 142	0.310% 0.350%	300,000.00 365,000.00	299,457.00 363,901.35	472.37 957.18	299,929.37 364,858.53	81.25 98.85
Fannie Mae Notes	0.250%	07/08/20	07/10/23	191	0.320%	390,000.00	389,161.50	693.01	389,854.51	463.13
Freddie Mac Notes	0.250%	12/02/20	12/04/23	338	0.280%	340,000.00	339,663.40	233.01	339,896.41	63.75
Fannie Mae Notes	2.500%	02/07/19	02/05/24	401	2.580%	195,000.00	194,274.60	566.23	194,840.83	1,977.08
FHLB Bonds Federal Farm Credit Banks Notes	2.500% 0.875%	02/14/19 04/03/20	02/13/24 04/08/24	409 464	2.580% 0.880%	215,000.00 345,000.00	214,238.90 345,000.00	590.85 0.00	214,829.75 345,000.00	2,060.42 695.99
Federal Home Loan Bank Notes	0.500%	04/05/20	04/00/24	835	0.600%	260.000.00	258.710.40	699.95	259.410.35	278.06
Fannie Mae Notes	0.625%	04/22/20	04/22/25	843	0.670%	320,000.00	319,340.80	354.90	319,695.70	383.33
Fannie Mae Notes	0.500%	06/29/20	06/17/25	899	0.470%	500,000.00	500,640.00	(323.00)		97.22
Freddie Mac Notes	0.375%	07/21/20	07/21/25	933	0.480%	115,000.00	114,427.30	280.07	114,707.37	191.67
Federal Home Loan Bank Notes Federal Home Loan Bank Notes	0.375% 1.100%	09/10/20 07/20/22	09/04/25 08/20/26	978 1,328	0.440% 3.410%	40,000.00 250,000.00	39,880.00 228,122.50	55.55 2,419.43	39,935.55 230,541.93	48.75 1,000.69
Federal Home Loan Bank Notes	1.100%	08/03/22	08/20/26	1,328	3.000%	255,000.00	236,627.25	1,877.05	238,504.30	1,020.71
FNMA Benchmark Note	1.875%	12/20/18	09/24/26	1,363	2.970%	500,000.00	462,350.00	19,555.68	481,905.68	2,526.04
Federal Home Loan Bank Notes	0.830%	08/19/22	02/10/27	1,502	3.370%	245,000.00	219,338.70	2,117.53	221,456.23	796.45
Federal Home Loan Bank Notes	1.020%	08/16/22	02/24/27	1,516	3.240%	255,000.00	231,333.45	1,975.79	233,309.24	917.58
Fannie Mae Notes Fannie Mae Notes	0.750% 0.875%	10/07/20 08/05/20	10/08/27 08/05/30	1,742 2.774	0.770% 0.930%	210,000.00 100.000.00	209,699.70 99.485.00	95.67 123.85	209,795.37 99.608.85	363.13 354.86
Fannie Mae Notes Federal Home Loan Bank Notes	3.500%	08/05/20	06/11/32	3,450	3.410%	230,000.00	237,378.40	(305.55)		354.86 447.22
rederal Home Loan Bank Notes			1.671	3,430	1.858%	 				
0. 7. 15. (04.400000)	Weighted A	vg Maturity	1,071		1.000%	\$ 24,807,364.13	\$ 24,712,207.87	8,403.69	\$ 24,720,611.56	70,042.44
Capital Reserve (01-122000)										
IIIT - Money Market (PFM Asset Management)	4.419%	12/31/22	01/01/23	1	4.419%	734,631.79	734,631.79	0.00	734,631.79	-
US Treasury Notes	0.125%	10/07/20	09/15/23	258 273	0.190%	950,000.00	948,107.42	1,438.86	949,546.28	354.28
US Treasury Notes US Treasury Notes	0.250% 0.250%	10/15/21 11/27/20	09/30/23 11/15/23	319	0.390%	3,365,000.00 500.000.00	3,355,667.38 500.761.72	5,767.35 (537.44)	3,361,434.73 500,224.28	2,149.35 162.29
US Treasury Notes	0.125%	01/05/21	12/15/23	349	0.170%	1,000,000.00	998,789.06	817.84	999,606.90	58.38
US Treasury Notes	2.250%	11/05/21	12/31/23	365	0.510%	500,000.00	518,613.28	(9,993.39)		31.08
US Treasury Notes	0.750%	01/05/22	12/31/23	365	0.790%	750,000.00	749,472.66	262.58	749,735.24	15.54
US Treasury Notes	2.625%	11/02/21	12/31/23	365	0.540%	3,000,000.00	3,133,945.31	(72,072.10)		217.54
US Treasury Notes US Treasury Notes	0.125% 0.125%	01/05/21 03/01/21	12/15/23 02/15/24	349 411	0.170% 0.270%	750,000.00 2,600,000.00	748,095.70 2,589,031.25	1,188.66 6,800.83	749,284.36 2,595,832.08	354.11 1.227.58
US Treasury Notes	0.125%	04/26/21	02/15/24	411	0.300%	3,000,000.00	2,985,703.13	8,572.54	2,994,275.67	1.416.44
US Treasury Notes	0.250%	04/01/21	03/15/24	440	0.340%	2,500,000.00	2,493,261.72	3,986.55	2,497,248.27	1,864.64
US Treasury Notes	0.375%	04/26/21	04/15/24	471	0.340%	3,000,000.00	3,002,929.69	(1,659.44)		2,410.71
US Treasury Notes	0.250%	06/02/21	05/15/24	501	0.300%	1,700,000.00	1,697,343.75	1,421.93	1,698,765.68	551.80
US Treasury Notes US Treasury Notes	0.250% 0.375%	06/29/21 10/05/21	06/15/24 09/15/24	532 624	0.460% 0.510%	750,000.00 1,300,000.00	745,371.09 1,294,820.31	2,355.13 2,177.88	747,726.22 1,296,998.19	87.57 1,454.42
US Treasury Notes	1.125%	02/07/22	01/15/25	746	1.500%	965,000.00	954,746.88	3.134.22	957.881.10	5.015.12
US Treasury Notes	1.500%	04/04/22	02/15/25	777	2.650%	1,000,000.00	968,398.44	8,201.93	976,600.37	5,665.76
US Treasury Notes	1.125%	09/02/21	02/28/25	790	0.520%	2,000,000.00	2,041,953.13	(15,991.55)		7,645.03
US Treasury Notes	0.500%	03/04/22	03/31/25	821	1.650%	400,000.00	386,250.00	3,709.93	389,959.93	510.99
US Treasury Notes	2.625%	05/04/22	04/15/25	836	1.650%	1,350,000.00	1,339,242.19	2,417.26	1,341,659.45	7,593.75
US Treasury Notes US Treasury Notes	0.375% 2.750%	02/08/22 06/08/22	04/30/25 05/15/25	851 866	1.580% 2.910%	3,000,000.00 3,000,000.00	2,887,031.25 2,986,757.81	31,385.54 2,557.03	2,918,416.79 2,989,314.84	1,926.80 10,711.33
US Treasury Notes	2.875%	07/06/22	06/15/25	897	2.860%	1,850,000.00	1,850,505.86	(84.23)		2,484.03
US Treasury Notes	3.000%	08/03/22	07/15/25	927	2.910%	1,000,000.00	1,002,500.00	(350.51)	1,002,149.49	13,858.70
US Treasury Notes	3.000%	08/03/22	07/15/25	927	2.780%	1,000,000.00	1,006,250.00	(876.28)	1,005,373.72	13,858.70
US Treasury Notes	3.000%	08/05/22	07/15/25	927	3.060%	1,400,000.00	1,397,539.06	341.10	1,397,880.16	19,402.18
US Treasury Notes US Treasury Notes	0.250% 4.250%	06/10/22 11/03/22	07/15/25 10/15/25	927 1,019	3.020% 4.460%	2,500,000.00 500,000.00	2,293,847.66 497,070.31	36,845.01 160.49	2,330,692.67 497,230.80	2,615.49 4,553.57
US Treasury Notes	3.000%	12/07/22	10/15/25	1,019	4.460%	2,500,000.00	2,423,535.16	1,805.12	2,425,340.28	12,845.30
US Treasury Notes	4.500%	12/07/22	11/15/25	1,050	4.120%	2,500,000.00	2,525,683.59	(597.85)		14,606.35
Inter-American Devel Bk Corp Notes	0.500%	04/17/20	05/24/23	144	0.510%	495,000.00	494,831.70	146.91	494,978.61	254.38
Asian Development Bank Corp Notes Asian Development Bank Corp Notes	0.375% 0.625%	06/02/21 10/06/21	06/11/24 10/08/24	528 647	0.400% 0.640%	1,270,000.00 420,000.00	1,269,238.00 419,773.20	396.27 93.36	1,269,634.27 419,866.56	264.58 605.21
NY ST Urban Dev Corp Bonds	0.622%	07/17/20	03/15/23	74	0.620%	175,000.00	175,000.00	0.00	175,000.00	320.50
WI St Txbl GO Bonds	1.749%	02/13/20	05/01/23	121	1.750%	110,000.00	110,000.00	0.00	110,000.00	320.65
Avondale School Dist, MI Txbl GO Bonds Univ of CO Txbl. Rev Bonds	1.650% 2.569%	02/04/20 10/22/19	05/01/23 06/01/23	121 152	1.650% 1.950%	245,000.00 190,000.00	245,000.00 194,096.40	0.00	245,000.00 190,470.03	673.75 406.76
Port Auth of NY/NJ Txbl Rev Bonds	2.569% 1.086%	07/02/20	06/01/23	182	1.950%	165,000.00	194,096.40	(3,626.37)	190,470.03	895.95
AZ Tran Board Txbl Rev Bonds	1.795%	02/12/20	07/01/23	182	1.800%	945,000.00	945,000.00	0.00	945,000.00	8,481.38
NYC, NY Txbl GO Bonds	2.080%	09/25/19	08/01/23	213	1.940%	465,000.00	467,408.70	(2,044.99)	465,363.71	4,030.00
CT ST Txble GO Bonds	0.508%	06/04/21	06/01/24	518	0.510%	540,000.00	540,000.00	0.00	540,000.00	228.60
New York St Dorm Auth Municipal Bonds	2.566%	03/25/22	03/15/25	805	2.570%	190,000.00	190,000.00	0.00	190,000.00	1,435.53
Los Angeles CCD, CA Txbl GO Bonds	0.773%	11/10/20	08/01/25	944	0.770%	225,000.00	225,000.00	0.00	225,000.00	724.69

FUND SOURCE	COUPON F RATE	PURCHASE DATE	MATURITY DATE		YIELD TO MATURITY (COST)	PAR VALUE	PURCHASE PRICE	AMORTIZED DISCOUNT (PREMIUM)	AMORTIZED COST	ACCRUED INTEREST 12/31/22	
Capital Reserve (01-122000) Continued											
FN AB8565	2.000%	04/09/18	03/01/23	60	2.260%	1,985.92	1,962.34	22.80	1,985.14	3	3.31
FN AL2092	3.000%	03/06/18	07/01/27	1,643	2.698%	90,486.25	90,599.35	(58.40)			6.22
Fannie Mae Pool	3.500%	04/05/18	02/01/28	1,858	3.230%	139,792.33	142,981.34	(1,538.97)			7.73
Fannie Mae Pool Fannie Mae Pool	3.500% 3.500%	04/05/18 04/05/18	03/01/28 04/01/28	1,887 1.918	3.230% 3.240%	76,363.06 100,476.46	78,105.09 102,674.39	(833.94) (1,043.25)			2.73 3.06
FR ZT1267	2.500%	08/21/19	05/01/28	1,948	2.320%	88,591.17	89,823.15	(476.26)			4.56
FN CA1940	4.000%	07/11/18	06/01/28	1,979	3.640%	100,637.86	103,625.56	(1,351.58)			5.46
FG J32374	2.500%	02/17/22	11/01/28	2,132	2.220%	249,075.22	253,434.04	(565.99)			8.91
Fannie Mae Pool	4.000%	03/18/19	03/01/29	2,252	3.630%	40,350.91	41,592.95	(473.11)			4.50
FN FS2986	4.000%	10/21/22	10/01/32	3,562	4.370%	394,755.55	383,036.24	232.26	383,268.50	1,315	
FR SB0364 FHR 5050 XL	3.500% 1.000%	06/21/21 02/11/22	06/01/35 07/01/36	4,535 4,931	2.830% 1.180%	191,245.10 259,392.61	206,066.60 253,232.04	(1,616.41) 379.91	204,450.19 253,611.95		7.80 6.16
FHR 3030 AL	1.000 /6	02/11/22	07/01/30	4,931	1.10070	259,592.01	255,252.04	3/9.91	255,011.95	210	). 10
FHMS K724 A2	3.062%	02/02/21	11/01/23	305	0.580%	259,378.24	276,896.40	(12,203.27)	264,693.13	661	1.85
Fannie Mae ACES	3.346%	12/13/19	03/01/24	426	2.140%	115,386.87	120,993.96	(4,054.64)	116,939.32		1.74
FHMS K047 A1	2.827%	06/18/19	12/01/24	701	2.490%	124,028.52	126,160.28	(1,381.89)			2.19
FHMS K046 A2	3.205%	08/08/22	03/01/25	791	3.510%	645,000.00	640,187.70	0.00	640,187.70	1,722	
FHMS K047 A2 FHMS KJ32 A1	3.329% 0.516%	05/24/22 11/18/20	05/01/25 06/01/25	852 883	3.100% 0.520%	650,000.00	654,164.06 44,995.89	0.00	654,164.06	1,803	
FHLMC Series K049 A2	3.010%	09/06/22	07/01/25	913	3.770%	44,996.09 520,000.00	509,457.81	1,198.67	44,995.98 510,656.48	1,304	9.35 4.33
FHMS KJ31 A1	0.569%	10/20/20	05/01/26	1,217	0.570%	44,765.07	44,764.17	0.36	44,764.53		1.23
FHR 4096 PA	1.375%	02/21/20	08/01/27	1,674	1.490%	160,244.41	158,942.43	499.10	159,441.53		3.61
FNR 2012-107 GA	1.500%	12/03/19	09/01/27	1,705	1.690%	72,754.99	71,748.94	399.43	72,148.37		0.94
FNR 2013-39 MP	1.750%	12/09/19	05/01/28	1,948	1.860%	186,277.49	184,705.78	572.65	185,278.43		1.65
FHR 3745 NP FNR 2015-33 P	4.000% 2.500%	09/12/19 02/14/20	06/01/39 06/01/45	5,996 8,188	3.740% 2.400%	20,856.16 122,241.47	21,601.61 124,571.71	(124.50) (263.99)			9.52 4.67
FNR 2013-33 F	2.300 %	02/14/20	00/01/43	0,100	2.400 /6	122,241.47	124,571.71	(203.99)	124,307.72	234	1.07
Freddie Mac Notes	0.250%	11/03/20	11/06/23	310	0.280%	1,220,000.00	1,218,902.00	788.44	1,219,690.44		5.97
Fannie Mae Notes	0.250%	11/23/20	11/27/23	331	0.290%	1,050,000.00	1,048,803.00	836.92	1,049,639.92		7.92
Freddie Mac Notes	0.250%	12/02/20	12/04/23	338	0.280%	990,000.00	989,019.90	678.46	989,698.36		5.63
Federal Home Loan Bank Notes Federal Home Loan Bank Notes	1.100% 0.830%	07/20/22 08/19/22	08/20/26 02/10/27	1,328 1,502	3.410% 3.370%	705,000.00 675,000.00	643,305.45 604,300.50	6,822.79 5,834.01	650,128.24 610,134.51	2,82° 2,194	
Federal Home Loan Bank Notes	1.020%	08/16/22	02/24/27	1,516	3.240%	710,000.00	644,104.90	5,501.22	649,606.12	2,154	
			719	.,	1.584%	 \$ 66,848,713.54		15,931.08			
	Weighted A	vg Maturity	719		1.304%	 	\$ 00,372,904.16	15,931.06	\$ 00,366,695.20		
	TOTAL ALL	FUNDS			1.938%	\$ 190,627,300.78			\$ 189,636,169.02		
	Less: Net U	nsettled Trac	les						\$ 189,636,169.02		
December 31, 2022		TREASURY			4.42%						
		Treasury Bil			4.17%						
		Treasury In Treasury In			4.43% 4.50%						
		Treasury In			4.34%						
		S Treasury I			4.21%						

# DUPAGE WATER COMMISSION

### ELMHURST, ILLINOIS

### TREASURER'S REPORT

### STATEMENT OF CASH FLOWS

# For the Period from May 1, 2022 to December 31, 2022

CASH FLOWS FROM OPERATING ACTIVITIES	
Cash received from customers	\$ 100,559,023
Cash payments to suppliers	(86,929,483)
Cash payments to employees	(2,505,978)
Net cash from operating activities	11,123,562
CASH FLOWS FROM NONCAPITAL	
FINANCING ACTIVITIES	
Cash received from sales taxes	48,745
Cash received/paid from long term loans	338,613
Cash payments for net pension activity	0
Net cash from noncapital financing activities	387,358
CASH FLOWS FROM CAPITAL AND	
RELATED FINANCING ACTIVITIES	
Interest paid	0
Principal Paid	0
Construction and purchase of capital assets	(1,598,514)
Net cash from capital and related financing activities	(1,598,514)
CASH FLOWS FROM INVESTING ACTIVITIES	
Investment income	889,112
Net cash from investing activities	889,112
Net Increase (Decrease) in cash and investments	10,801,518
CASH AND INVESTMENTS, MAY 1, 2022	216,846,377
CASH AND INVESTMENTS, DECEMBER 31, 2022	\$ 227,647,895

December 31, 2022
TREASURER'S REPORT
DPWC MONTHLY CASH/OPERATING REPORT

F. General Fund G. Sales Tax

**TOTAL TABLE 2-OTHER CASH** 

	12/31/2022					
	Rese	AR END TARGETED rve or Monthly Cash Amount-Needed		Amount On Hand	0\	Amount ver - (Under) Target
TABLE 1		Α		В		С
RESERVE ANALYSIS						
A .Operating Reserve # of days per current fiscal year management budget	\$	70,978,829 <i>180</i>	\$	73,803,509 <i>187</i>	\$	2,824,680
B. Capital Reserve	\$	63,050,000	\$	64,059,142	\$	1,009,142
C. Long Term Water Capital Reserve	\$	22,525,000	\$	24,720,612	\$	2,195,612
D. O+M Account (1)	\$	10,704,150	\$	40,734,528	\$	30,030,377
E. Current Construction Obligation and Customer Construction Escrows	\$	2,329,753	\$	2,329,753	\$	-
TOTAL SUMMARY CASH + RESERVE ANALYSIS	\$	169,587,732	\$	205,647,544	\$	36,059,812

Note 1: The O&M Account target varies from month to month. The cash balance should be enough to cover the current months operating cash outflows.

TOTAL MONTH END FUNDS CASH BALANCE-Table1+2

22,000,351

22,000,351

227,647,895



### MEMORANDUM

To: Paul May, General Manager

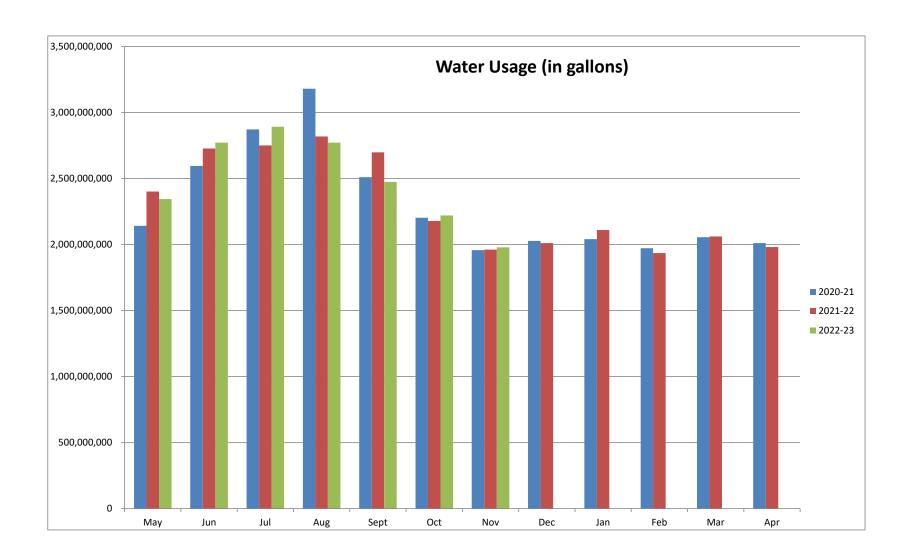
**From:** Cheryl Peterson, Financial Administrator

**Date:** 12/7/2022

**Subject:** Financial Report – November 30, 2022

- Water sales to Commission customers for November 2022 were 23.2 million gallons (1.2%) above November 2021 but decreased by 233.9 million gallons compared to October 2022. Year-to-date water sales are down by 76.3 million gallons or 0.4% compared to the prior fiscal year.
- Water sales to Commission customers for November were 102.2 million gallons (5.6%) higher than the budgeted anticipated/forecasted sales for the month. Year-to-date water sales were 1,045.1 million gallons (6.6%) above the budgeted anticipated/forecasted sales.
- For the month of November, water billings to customers for O&M costs were \$9.9 million and water purchases from the City of Chicago were \$8.6 million. Water billing receivables at November month end (\$12.7 million) were down compared to the prior month (\$13.7 million) primarily due to lower water sales and timing of receivables.
- For the seven months ended November 30, 2022, \$90.7 million of the \$134.4 million revenue budget has been realized. Therefore, 67% of the revenue budget has been accounted for year to date. For the same period, \$87.3 million of the \$141.9 million expenditure budget has been realized, and this accounts for 62% of the expenditure budget.
- Adjusted for seasonality based on a monthly trend, year to date revenues are 107% percent of the current budget and expenses are 99% of the current budget.
- The Operating Reserve, Capital Reserve and Long-Term Water Capital Accounts have reached their respective 2022/2023 fiscal year end minimum targeted levels.
- The O&M and General Account have balances of \$39.8 million and \$21.9 million, respectively.

cc: Chairman and Commissioners



### **DuPage Water Commission**

# Summary of Specific Account Target and Summary of Net Assets November 30, 2022

Revenue Bond Ordinance Accounts and Commission	Α	ccount / Reserve			Υ	ear-End Specific		
Policy Reserves	Α	ssets Balance (1)	Of	fsetting Liabilities		Account Target		Status
Operations and Maintenance Account	\$	39,816,584.52	\$	10,023,503.64			F	Positive Net Assets
General Account	\$	21,962,399.89	\$	-			F	Positive Net Assets
Sales Tax Subaccount	\$	-	\$	-			F	Positive Net Assets
Operating Reserve	\$	73,981,594.82			\$	70,978,829.00		Target Met
Capital Reserve	\$	66,670,463.33			\$	65,371,717.84		Target Met
L-T Water Capital Reserve	\$	24,796,668.75			\$	22,525,000.00		Target Met
	\$	227,227,711.31	\$	10,023,503.64	\$	158,875,546.84	\$	58,328,660.83

### Total Net Assets - All Commission Accounts

Unrestricted Invested in Capital Assets, net	\$ \$	227,183,687.66 322,904,283.67
Total	\$	550,087,971.33

(1) Includes Interest Receivable



# DuPage Water Commission

# **Board Balance Sheet**

# **Account Summary**

As Of 11/30/2022

UNO			
	Commont Voca	Prior Year	Variance
	Current Year Balance	Balance	Favorable / (Unfavorable)
Fund: 01 - WATER FUND	24.400	20.0	(Gillarolable)
Assets			
Level1: 10 - CURRENT ASSETS			
110 - CASH	37,097,820.00	36,428,006.98	669,813.02
120 - INVESTMENTS	189,622,982.62	178,219,576.50	11,403,406.12
131 - WATER SALES	12,704,838.49	12,435,681.52	269,156.97
132 - INTEREST RECEIVABLE	506,908.69	361,045.79	145,862.90
134 - OTHER RECEIVABLE	-6,144,826.19	2,349,977.31	-8,494,803.50
135 - LOAN RECEIVABLE - CURRENT	84,703.17	82,039.40	2,663.77
150 - INVENTORY	177,768.00	177,768.00	0.00
155 - PREPAIDS	688,829.12	642,084.61	46,744.51
Total Level 110 - CURRENT ASSETS:	234,739,023.90	230,696,180.11	4,042,843.79
Level1: 17 - NONCURRENT ASSETS			
170 - FIXED ASSETS	535,988,992.15	535,677,774.36	311,217.79
175 - LESS: ACCUMULATED DEPRECIATION	-216,767,046.88	-207,444,235.75	-9,322,811.13
180 - CONSTRUCTION IN PROGRESS	3,682,338.40	2,840,942.59	841,395.81
190 - LONG-TERM ASSETS	14,629,946.30	12,861,737.98	1,768,208.32
Total Level1 17 - NONCURRENT ASSETS:	337,534,229.97	343,936,219.18	-6,401,989.21
Total Assets:	572,273,253.87	574,632,399.29	-2,359,145.42
Liability			
Level1: 21 - CURRENT LIABILITIES			
210 - ACCOUNTS PAYABLE	8,930,147.30	8,318,620.50	-611,526.80
211 - OTHER CURRENT LIABILITIES	671,150.83	1,562,853.72	891,702.89
225 - ACCRUED PAYROLL LIABILITIES	132,769.17	122,976.41	-9,792.76
226 - ACCRUED VACATION	289,436.34	380,808.26	91,371.92
250 - CONTRACT RETENTION	86,737.34	0.00	-86,737.34
251 - CUSTOMER DEPOSITS  270 - DEFERRED REVENUE	2,234,980.50 6,070,238.06	60,803.37	-2,174,177.13 482,430.22
Total Level1 21 - CURRENT LIABILITIES:	18,415,459.54	6,552,668.28 <b>16,998,730.54</b>	-1,416,729.00
	10,413,433.34	10,558,730.54	-1,410,723.00
Level1: 25 - NONCURRENT LIABILITIES			
297 - POST EMPLOYMENT BENEFITS LIABILITIES	3,769,823.00	2,757,229.00	-1,012,594.00
Total Level1 25 - NONCURRENT LIABILITIES:	3,769,823.00	2,757,229.00	-1,012,594.00
Total Liability:	22,185,282.54	19,755,959.54	-2,429,323.00
Equity			
Level1: 30 - EQUITY			
300 - EQUITY	546,719,532.78	551,360,656.30	-4,641,123.52
Total Level1 30 - EQUITY:	546,719,532.78	551,360,656.30	-4,641,123.52
-			
Total Beginning Equity:	546,719,532.78	551,360,656.30	-4,641,123.52
Total Revenue	90,671,590.30	87,712,201.80	2,959,388.50
Total Expense	87,303,151.75	84,196,418.35	-3,106,733.40
Revenues Over/(Under) Expenses	3,368,438.55	3,515,783.45	-147,344.90
Total Equity and Current Surplus (Deficit):	550,087,971.33	554,876,439.75	-4,788,468.42
Total Equity and Current Surplus (Deficit).	330,007,371.33	33-,0.0,4333	7,700,700.72
Total Liabilities, Equity and Current Surplus (Deficit):	572,273,253.87	574,632,399.29	-2,359,145.42

12/6/2022 3:42:49 PM Page 1 of 1

# **Monthly & YTD Budget Report**



		November 2022-2023 Budget	November 2022-2023 Activity	2022-2023 Seasonal YT	2022-2023 YTD Activity	Seasonal Percent Used	2022-2023 Total Budget	Total Percent Used
01 - WATER FUND								
Revenue								
510 - WATER SERVICE								
							% of	Year Completed: 58%
01-511100	O&M PAYMENTS- GOVERNMENTAL	-9,188,154.76	-9,712,303.16	-80,361,309.21	-85,872,423.84	107 %	-127,436,265.87	67 %
01-511200	O&M PAYMENTS- PRIVATE	-225,938.23	-230,976.20	-1,976,097.73	-1,872,818.64	95 %	-3,133,678.67	60 %
01-513100	SUBSEQUENT CUSTOMER - GO	-189,606.24	-189,606.24	-1,327,243.68	-1,327,243.68	100 %	-2,275,274.88	58 %
01-513200	SUBSEQUENT CUSTOMER - PRIVAT	-42,455.44	-173,572.50	-297,188.08	-428,305.14	144 %	-509,465.28	84 %
01-514100	<b>EMERGENCY WATER SERVICE- GOV</b>	-8,500.00	-9,010.11	-15,385.00	-14,910.13	97 %	-21,250.00	70 %
510 - WATER SERVICE T	otals:	-9,654,654.67	-10,315,468.21	-83,977,223.70	-89,515,701.43	107 %	-133,375,934.70	67 %
520 - TAXES								
							% of	Year Completed: 58%
01-530010	SALES TAXES - WATER REVENUE	0.00	-8,202.82	0.00	-42,073.79	0 %	0.00	0 %
520 - TAXES Totals:		0.00	-8,202.82	0.00	-42,073.79	0 %	0.00	0 %
540 - OTHER INCOME								
							% of	Year Completed: 58%
01-581000	INVESTMENT INCOME	-66,640.00	-252,909.35	-466,480.00	-990,303.99	212 %	-800,000.00	124 %
01-582000	INTEREST INCOME	-16,225.67	0.00	-113,579.69	-97,617.14	86 %	-194,786.00	50 %
01-590000	OTHER INCOME	0.00	-2,307.50	0.00	-15,999.95	0 %	0.00	0 %
01-590100	SALE OF EQUIPMENT	0.00	0.00	0.00	-9,894.00	0 %	0.00	0 %
540 - OTHER INCOME TO	otals:	-82,865.67	-255,216.85	-580,059.69	-1,113,815.08	192 %	-994,786.00	112 %
Revenue Totals:	-	-9,737,520.34	-10,578,887.88	-84,557,283.39	-90,671,590.30	107 %	-134,370,720.70	67 %

Page 1 of 5 12/6/2022 3:31:56 PM

		November 2022-2023 Budget	November 2022-2023 Activity	2022-2023 Seasonal YT	2022-2023 YTD Activity	Seasonal Percent Used	2022-2023 Total Budget	Total Percent Used
Expense								
610 - PERSONNEL S	SERVICES							
							% of	Year Completed: 58%
01-60-611100	ADMIN SALARIES	149,259.90	140,060.29	1,066,495.26	952,223.68	89 %	1,901,400.00	50 %
01-60-611200	OPERATIONS SALARIES	171,225.60	165,472.27	1,189,935.60	1,117,788.39	94 %	2,058,000.00	54 %
01-60-611300	SUMMER INTERNS	0.00	0.00	41,000.00	14,407.50	35 %	48,000.00	30 %
01-60-611600	ADMIN OVERTIME	616.67	92.45	4,316.65	996.49	23 %	7,400.00	13 %
01-60-611700	OPERATIONS OVERTIME	31,147.83	27,881.60	178,953.39	164,495.81	92 %	308,700.00	53 %
01-60-612100	PENSION	33,271.87	12,538.31	232,903.09	140,061.83	60 %	399,262.50	35 %
01-60-612200	MEDICAL/LIFE BENEFITS	57,928.92	56,710.70	394,204.53	390,278.45	99 %	896,022.78	44 %
01-60-612300	FEDERAL PAYROLL TAXES	27,518.21	24,262.99	190,907.58	164,391.98	86 %	330,747.75	50 %
01-60-612800	STATE UNEMPLOYMENT	1,148.33	0.00	8,038.31	292.37	4 %	13,780.00	2 %
01-60-613100	TRAVEL	950.00	662.00	6,650.00	4,945.00	74 %	11,400.00	43 %
01-60-613200	TRAINING	6,433.33	650.00	45,033.31	33,272.62	74 %	77,200.00	43 %
01-60-613301	CONFERENCES	5,983.33	2,932.61	41,883.31	11,556.29	28 %	71,800.00	16 %
01-60-613302	TUITION REIMBURSEMENT	2,500.00	0.00	17,500.00	1,724.00	10 %	30,000.00	6 %
01-60-619100	OTHER PERSONNEL COSTS	3,166.66	224.90	22,166.62	13,399.64	60 %	38,000.00	35 %
610 - PERSONNEL SI	ERVICES Totals:	491,150.65	431,488.12	3,439,987.65	3,009,834.05	87 %	6,191,713.03	49 %
							% of	Year Completed: 58%
01-60-621000	WATER CONSERVATION PROGRAM	916.66	0.00	6,416.62	8,529.23	133 %	11,000.00	78 %
01-60-623300	TRUST SERVICES & BANK CHARGE	11,333.33	11,338.49	79,333.31	78,835.50	99 %	136,000.00	58 %
01-60-625100	LEGAL SERVICES- GENERAL	7,500.00	11,885.72	52,500.00	53,355.15	102 %	90,000.00	59 %
01-60-625300	LEGAL SERVICES- SPECIAL	12,500.00	-9,280.98	87,500.00	168.75	0 %	150,000.00	0 %
01-60-625800	LEGAL NOTICES	4,041.66	2,911.24	28,291.62	3,405.74	12 %	48,500.00	7 %
01-60-626000	AUDIT SERVICES	0.00	0.00	31,000.00	29,900.00	96 %	31,000.00	96 %
01-60-628000	CONSULTING SERVICES	26,683.33	8,456.25	186,783.31	102,732.66	55 %	320,200.00	32 %
01-60-629000	CONTRACTUAL SERVICES	70,476.66	36,960.30	493,336.62	352,530.66	71 %	845,720.00	42 %
620 - CONTRACT SE	RVICES Totals:	133,451.64	62,271.02	965,161.48	629,457.69	65 %	1,632,420.00	39 %
640 - INSURANCE								
							% of	Year Completed: 58%
01-60-641100	GENERAL LIABILITY INSURANCE	11,250.00	8,063.90	78,750.00	43,117.38	55 %	135,000.00	32 %
01-60-641200	PUBLIC OFFICIAL LIABILITY	2,025.00	1,588.18	14,175.00	11,117.11	78 %	24,300.00	46 %
01-60-641500	WORKER'S COMPENSATION	10,833.33	9,005.00	75,833.31	63,035.00	83 %	130,000.00	48 %
01-60-641600	EXCESS LIABILITY COVERAGE	5,000.00	4,179.91	35,000.00	23,248.37	66 %	60,000.00	39 %
01-60-642100	PROPERTY INSURANCE	35,500.00	33,191.66	248,500.00	223,196.66	90 %	426,000.00	52 %
01-60-642200	AUTOMOBILE INSURANCE	2,083.33	1,806.17	14,583.31	10,833.17	74 %	25,000.00	43 %
01-60-649100	SELF INSURANCE PROPERTY	8,333.33	4,616.75	58,333.31	40,805.64	70 %	100,000.00	41 %
640 - INSURANCE To	otals:	75,024.99	62,451.57	525,174.93	415,353.33	79 %	900,300.00	46 %

	<b></b>	November 2022-2023 Budget	November 2022-2023 Activity	2022-2023 Seasonal YT	2022-2023 YTD Activity	Seasonal Percent Used	2022-2023 Total Budget	Total Percent Use
650 - OPERATIONA	AL SUPPORT SRVS							
							% of	Year Completed: 58
01-60-651200	GENERATOR DIESEL FUEL	9,375.00	63,750.00	65,625.00	65,460.21	100 %	112,500.00	58 %
01-60-651300	NATURAL GAS	2,748.90	4,577.07	19,242.30	9,503.84	49 %	33,000.00	29 %
01-60-651401	TELEPHONE	6,638.33	3,799.20	46,468.31	28,886.25	62 %	79,660.00	36 %
01-60-651403	RADIOS	2,189.12	0.00	15,323.84	0.00	0 %	26,280.00	0 %
01-60-651404	REPAIRS & EQUIPMENT	250.00	0.00	1,750.00	0.00	0 %	3,000.00	0 9
01-60-652100	OFFICE SUPPLIES	2,351.66	1,837.78	16,461.62	11,198.25	68 %	28,220.00	40 %
01-60-652200	<b>BOOKS &amp; PUBLICATIONS</b>	444.25	15.96	3,109.75	4,616.76	148 %	5,331.00	87 9
01-60-653100	PRINTING- GENERAL	1,258.33	0.00	8,808.31	2,376.89	27 %	15,100.00	16 9
01-60-653200	POSTAGE & DELIVERY	550.00	80.45	3,850.00	726.64	19 %	6,600.00	11 9
01-60-654000	PROFESSIONAL DUES	1,742.08	0.00	12,194.56	14,088.00	116 %	20,905.00	67 %
01-60-655000	REPAIRS & MAINT- OFFICE EQUI	634.74	1,146.01	4,443.18	6,156.77	139 %	7,620.00	81 9
01-60-656000	REPAIRS & MAINT- BLDGS & GRN	26,083.33	14,392.32	182,583.31	117,418.63	64 %	313,000.00	38 %
01-60-658000	COMPUTER SOFTWARE	3,348.66	0.00	23,440.62	22,572.61	96 %	40,200.00	56 %
01-60-659000	COMPUTER/SOFTWARE MAINTENANC	11,833.33	1,914.96	82,833.31	51,484.42	62 %	142,000.00	36 %
01-60-659100	OTHER ADMINISTRATIVE EXPENSE	941.29	707.73	6,589.03	6,240.27	95 %	11,300.00	55 9
					-, -		,	
650 - OPERATIONA 660 - WATER OPER	L SUPPORT SRVS Totals:	70,389.02	92,221.48	492,723.14	340,729.54	69 %	844,716.00	
			92,221.48	492,723.14	340,729.54	69 %	·	
			92,221.48 8,555,617.22	492,723.14 70,955,095.38	340,729.54 74,962,205.55	69 %	·	Year Completed: 58
660 - WATER OPER	RATION	70,389.02	·		·		% of	Year Completed: 58
<b>660 - WATER OPER</b> 01-60-661101	RATION  WATER BILLING	70,389.02 8,112,690.10	8,555,617.22	70,955,095.38	74,962,205.55	106 %	% of 112,519,973.70	Year Completed: 58 67 9 41 9
<b>660 - WATER OPER</b> 01-60-661101 01-60-661102	WATER BILLING ELECTRICITY	70,389.02 8,112,690.10 115,360.00	8,555,617.22 135,000.00	70,955,095.38 1,008,960.00	74,962,205.55 662,094.39	106 % 66 %	% of 112,519,973.70 1,600,000.00	Year Completed: 58 67 9 41 9 36 9
660 - WATER OPER 01-60-661101 01-60-661102 01-60-661103	WATER BILLING ELECTRICITY OPERATIONS & MAINTENANCE	70,389.02 8,112,690.10 115,360.00 65,000.00	8,555,617.22 135,000.00 40,000.00	70,955,095.38 1,008,960.00 455,000.00	74,962,205.55 662,094.39 279,261.46	106 % 66 % 61 %	% of 112,519,973.70 1,600,000.00 780,000.00	Year Completed: 58 67 41 36 0
01-60-661101 01-60-661102 01-60-661103 01-60-661104	WATER BILLING ELECTRICITY OPERATIONS & MAINTENANCE MAJOR MAINTENANCE	70,389.02 8,112,690.10 115,360.00 65,000.00 20,833.33	8,555,617.22 135,000.00 40,000.00 0.00	70,955,095.38 1,008,960.00 455,000.00 145,833.31	74,962,205.55 662,094.39 279,261.46 0.00	106 % 66 % 61 % 0 %	% of 112,519,973.70 1,600,000.00 780,000.00 250,000.00	Year Completed: 58 67 9 41 9 36 9 0 9 28 9
660 - WATER OPER 01-60-661101 01-60-661102 01-60-661103 01-60-661104 01-60-661201	WATER BILLING ELECTRICITY OPERATIONS & MAINTENANCE MAJOR MAINTENANCE PUMP STATION	70,389.02 8,112,690.10 115,360.00 65,000.00 20,833.33 198,275.00	8,555,617.22 135,000.00 40,000.00 0.00 95,122.29	70,955,095.38 1,008,960.00 455,000.00 145,833.31 1,734,150.00	74,962,205.55 662,094.39 279,261.46 0.00 762,594.60	106 % 66 % 61 % 0 % 44 %	% of 112,519,973.70 1,600,000.00 780,000.00 250,000.00 2,750,000.00	Year Completed: 58 67 9 41 9 36 9 0 9 28 9 27 9
01-60-661101 01-60-661102 01-60-661103 01-60-661104 01-60-661201 01-60-661202	WATER BILLING ELECTRICITY OPERATIONS & MAINTENANCE MAJOR MAINTENANCE PUMP STATION METER STATION, ROV, TANK SITE	70,389.02 8,112,690.10 115,360.00 65,000.00 20,833.33 198,275.00 12,689.60	8,555,617.22 135,000.00 40,000.00 0.00 95,122.29 7,105.74	70,955,095.38 1,008,960.00 455,000.00 145,833.31 1,734,150.00 110,985.60	74,962,205.55 662,094.39 279,261.46 0.00 762,594.60 46,941.81	106 % 66 % 61 % 0 % 44 % 42 %	% of 112,519,973.70 1,600,000.00 780,000.00 250,000.00 2,750,000.00 176,000.00	Year Completed: 58 67 9 41 9 36 9 0 9 28 9 27 9 13 9
01-60-661101 01-60-661102 01-60-661103 01-60-661104 01-60-661201 01-60-661202 01-60-661300	WATER BILLING ELECTRICITY OPERATIONS & MAINTENANCE MAJOR MAINTENANCE PUMP STATION METER STATION, ROV, TANK SITE WATER CHEMICALS	70,389.02 8,112,690.10 115,360.00 65,000.00 20,833.33 198,275.00 12,689.60 4,250.00	8,555,617.22 135,000.00 40,000.00 0.00 95,122.29 7,105.74 0.00	70,955,095.38 1,008,960.00 455,000.00 145,833.31 1,734,150.00 110,985.60 29,750.00	74,962,205.55 662,094.39 279,261.46 0.00 762,594.60 46,941.81 6,495.76	106 % 66 % 61 % 0 % 44 % 42 % 22 %	% of 112,519,973.70 1,600,000.00 780,000.00 250,000.00 2,750,000.00 176,000.00 51,000.00	Year Completed: 58 67 9 41 9 36 9 0 9 28 9 27 9 13 9 63 9
01-60-661101 01-60-661102 01-60-661103 01-60-661104 01-60-661201 01-60-661202 01-60-661300 01-60-661400	WATER BILLING ELECTRICITY OPERATIONS & MAINTENANCE MAJOR MAINTENANCE PUMP STATION METER STATION, ROV, TANK SITE WATER CHEMICALS WATER TESTING	70,389.02 8,112,690.10 115,360.00 65,000.00 20,833.33 198,275.00 12,689.60 4,250.00 4,916.66	8,555,617.22 135,000.00 40,000.00 0.00 95,122.29 7,105.74 0.00 23,965.89	70,955,095.38 1,008,960.00 455,000.00 145,833.31 1,734,150.00 110,985.60 29,750.00 34,416.62	74,962,205.55 662,094.39 279,261.46 0.00 762,594.60 46,941.81 6,495.76 37,241.66	106 % 66 % 61 % 0 % 44 % 42 % 22 % 108 %	% of 112,519,973.70 1,600,000.00 780,000.00 250,000.00 2,750,000.00 176,000.00 51,000.00 59,000.00	Year Completed: 58 67 41 36 0 28 27 13 63 10
01-60-661101 01-60-661102 01-60-661103 01-60-661104 01-60-661201 01-60-661202 01-60-661300 01-60-661400 01-60-662100	WATER BILLING ELECTRICITY OPERATIONS & MAINTENANCE MAJOR MAINTENANCE PUMP STATION METER STATION, ROV, TANK SITE WATER CHEMICALS WATER TESTING PUMPING SERVICES	70,389.02 8,112,690.10 115,360.00 65,000.00 20,833.33 198,275.00 12,689.60 4,250.00 4,916.66 59,941.66	8,555,617.22 135,000.00 40,000.00 0.00 95,122.29 7,105.74 0.00 23,965.89 49,471.86	70,955,095.38 1,008,960.00 455,000.00 145,833.31 1,734,150.00 110,985.60 29,750.00 34,416.62 419,591.62	74,962,205.55 662,094.39 279,261.46 0.00 762,594.60 46,941.81 6,495.76 37,241.66 70,076.19	106 % 66 % 61 % 0 % 44 % 42 % 22 % 108 % 17 %	% of 112,519,973.70 1,600,000.00 780,000.00 250,000.00 2,750,000.00 176,000.00 51,000.00 59,000.00 719,300.00	Year Completed: 58 67 9 41 9 36 9 28 9 27 9 13 9 63 9
01-60-661101 01-60-661102 01-60-661103 01-60-661104 01-60-661201 01-60-661202 01-60-661300 01-60-661400 01-60-662100 01-60-662300	WATER BILLING ELECTRICITY OPERATIONS & MAINTENANCE MAJOR MAINTENANCE PUMP STATION METER STATION, ROV, TANK SITE WATER CHEMICALS WATER TESTING PUMPING SERVICES METER TESTING & REPAIRS	70,389.02 8,112,690.10 115,360.00 65,000.00 20,833.33 198,275.00 12,689.60 4,250.00 4,916.66 59,941.66 3,325.00	8,555,617.22 135,000.00 40,000.00 0.00 95,122.29 7,105.74 0.00 23,965.89 49,471.86 0.00	70,955,095.38 1,008,960.00 455,000.00 145,833.31 1,734,150.00 110,985.60 29,750.00 34,416.62 419,591.62 23,275.00	74,962,205.55 662,094.39 279,261.46 0.00 762,594.60 46,941.81 6,495.76 37,241.66 70,076.19 2,503.95	106 % 66 % 61 % 0 % 44 % 42 % 22 % 108 % 17 % 11 %	% of 112,519,973.70 1,600,000.00 780,000.00 250,000.00 176,000.00 51,000.00 59,000.00 719,300.00 39,900.00	Year Completed: 58  67 9  41 9  36 9  28 9  27 9  13 9  69 9  8 9
01-60-661101 01-60-661102 01-60-661103 01-60-661104 01-60-661201 01-60-661202 01-60-661300 01-60-661400 01-60-662100 01-60-662300 01-60-662300 01-60-662400	WATER BILLING ELECTRICITY OPERATIONS & MAINTENANCE MAJOR MAINTENANCE PUMP STATION METER STATION, ROV, TANK SITE WATER CHEMICALS WATER TESTING PUMPING SERVICES METER TESTING & REPAIRS SCADA / INSTRUMENTATION	70,389.02 8,112,690.10 115,360.00 65,000.00 20,833.33 198,275.00 12,689.60 4,250.00 4,916.66 59,941.66 3,325.00 3,950.00	8,555,617.22 135,000.00 40,000.00 0.00 95,122.29 7,105.74 0.00 23,965.89 49,471.86 0.00 153.90	70,955,095.38 1,008,960.00 455,000.00 145,833.31 1,734,150.00 110,985.60 29,750.00 34,416.62 419,591.62 23,275.00 27,650.00	74,962,205.55 662,094.39 279,261.46 0.00 762,594.60 46,941.81 6,495.76 37,241.66 70,076.19 2,503.95 3,627.30	106 % 66 % 61 % 0 % 44 % 42 % 22 % 108 % 17 % 11 % 13 %	% of 112,519,973.70 1,600,000.00 780,000.00 250,000.00 176,000.00 51,000.00 59,000.00 719,300.00 39,900.00 47,400.00	Year Completed: 58 67:9 41:9 36:9 28:9 27:9 13:9 63:9 69:8 80:9
01-60-661101 01-60-661102 01-60-661103 01-60-661104 01-60-661201 01-60-661202 01-60-661300 01-60-661400 01-60-662100 01-60-662300 01-60-662400 01-60-662400 01-60-662500	WATER BILLING ELECTRICITY OPERATIONS & MAINTENANCE MAJOR MAINTENANCE PUMP STATION METER STATION, ROV, TANK SITE WATER CHEMICALS WATER TESTING PUMPING SERVICES METER TESTING & REPAIRS SCADA / INSTRUMENTATION EQUIPMENT RENTAL	70,389.02 8,112,690.10 115,360.00 65,000.00 20,833.33 198,275.00 12,689.60 4,250.00 4,916.66 59,941.66 3,325.00 3,950.00 1,333.33	8,555,617.22 135,000.00 40,000.00 0.00 95,122.29 7,105.74 0.00 23,965.89 49,471.86 0.00 153.90 0.00	70,955,095.38 1,008,960.00 455,000.00 145,833.31 1,734,150.00 110,985.60 29,750.00 34,416.62 419,591.62 23,275.00 27,650.00 9,333.31	74,962,205.55 662,094.39 279,261.46 0.00 762,594.60 46,941.81 6,495.76 37,241.66 70,076.19 2,503.95 3,627.30 0.00	106 % 66 % 61 % 0 % 44 % 42 % 22 % 108 % 17 % 11 % 13 % 0 %	% of 112,519,973.70 1,600,000.00 780,000.00 250,000.00 2,750,000.00 51,000.00 59,000.00 719,300.00 39,900.00 47,400.00 16,000.00	Year Completed: 58  67 9  41 9  36 9  28 9  27 9  13 9  63 9  10 9  69 88 9  38 9
01-60-661101 01-60-661102 01-60-661103 01-60-661104 01-60-661201 01-60-661202 01-60-661300 01-60-661400 01-60-662100 01-60-662300 01-60-662400 01-60-662500 01-60-662500	WATER BILLING ELECTRICITY OPERATIONS & MAINTENANCE MAJOR MAINTENANCE PUMP STATION METER STATION, ROV, TANK SITE WATER CHEMICALS WATER TESTING PUMPING SERVICES METER TESTING & REPAIRS SCADA / INSTRUMENTATION EQUIPMENT RENTAL UNIFORMS	70,389.02  8,112,690.10 115,360.00 65,000.00 20,833.33 198,275.00 12,689.60 4,250.00 4,916.66 59,941.66 3,325.00 3,950.00 1,333.33 1,416.66	8,555,617.22 135,000.00 40,000.00 0.00 95,122.29 7,105.74 0.00 23,965.89 49,471.86 0.00 153.90 0.00 402.97	70,955,095.38 1,008,960.00 455,000.00 145,833.31 1,734,150.00 110,985.60 29,750.00 34,416.62 419,591.62 23,275.00 27,650.00 9,333.31 9,916.62	74,962,205.55 662,094.39 279,261.46 0.00 762,594.60 46,941.81 6,495.76 37,241.66 70,076.19 2,503.95 3,627.30 0.00 6,377.14	106 % 66 % 61 % 0 % 44 % 42 % 22 % 108 % 17 % 11 % 13 % 0 % 64 %	% of 112,519,973.70 1,600,000.00 780,000.00 250,000.00 176,000.00 51,000.00 59,000.00 719,300.00 39,900.00 47,400.00 16,000.00 17,000.00	Year Completed: 58  67 9  41 9  36 9  28 9  27 9  13 9  63 9  09  38 9  09  38 9  21 9
01-60-661101 01-60-661102 01-60-661103 01-60-661104 01-60-661201 01-60-661202 01-60-661300 01-60-661400 01-60-662100 01-60-662300 01-60-662400 01-60-662500 01-60-662500 01-60-662500 01-60-662600 01-60-662700	WATER BILLING ELECTRICITY OPERATIONS & MAINTENANCE MAJOR MAINTENANCE PUMP STATION METER STATION, ROV, TANK SITE WATER CHEMICALS WATER TESTING PUMPING SERVICES METER TESTING & REPAIRS SCADA / INSTRUMENTATION EQUIPMENT RENTAL UNIFORMS SAFETY	70,389.02  8,112,690.10 115,360.00 65,000.00 20,833.33 198,275.00 12,689.60 4,250.00 4,916.66 59,941.66 3,325.00 3,950.00 1,333.33 1,416.66 12,418.33	8,555,617.22 135,000.00 40,000.00 0.00 95,122.29 7,105.74 0.00 23,965.89 49,471.86 0.00 153.90 0.00 402.97 6,293.19	70,955,095.38 1,008,960.00 455,000.00 145,833.31 1,734,150.00 110,985.60 29,750.00 34,416.62 419,591.62 23,275.00 27,650.00 9,333.31 9,916.62 86,928.31	74,962,205.55 662,094.39 279,261.46 0.00 762,594.60 46,941.81 6,495.76 37,241.66 70,076.19 2,503.95 3,627.30 0.00 6,377.14 31,887.06	106 % 66 % 61 % 0 % 44 % 42 % 22 % 108 % 17 % 11 % 13 % 0 % 64 % 37 %	% of 112,519,973.70 1,600,000.00 780,000.00 250,000.00 176,000.00 51,000.00 719,300.00 39,900.00 47,400.00 16,000.00 17,000.00 149,020.00	Year Completed: 58  67  41  36  28  27  13  63  10  6  8  0  38  21  14
01-60-661101 01-60-661102 01-60-661102 01-60-661104 01-60-661201 01-60-661202 01-60-661300 01-60-662100 01-60-662100 01-60-662300 01-60-662500 01-60-662500 01-60-662600 01-60-662700 01-60-663100 01-60-663100	WATER BILLING ELECTRICITY OPERATIONS & MAINTENANCE MAJOR MAINTENANCE PUMP STATION METER STATION, ROV, TANK SITE WATER CHEMICALS WATER TESTING PUMPING SERVICES METER TESTING & REPAIRS SCADA / INSTRUMENTATION EQUIPMENT RENTAL UNIFORMS SAFETY PIPELINE REPAIRS	70,389.02  8,112,690.10 115,360.00 65,000.00 20,833.33 198,275.00 12,689.60 4,250.00 4,916.66 59,941.66 3,325.00 3,950.00 1,333.33 1,416.66 12,418.33 112,500.00	8,555,617.22 135,000.00 40,000.00 0.00 95,122.29 7,105.74 0.00 23,965.89 49,471.86 0.00 153.90 0.00 402.97 6,293.19 90,100.98	70,955,095.38 1,008,960.00 455,000.00 145,833.31 1,734,150.00 110,985.60 29,750.00 34,416.62 419,591.62 23,275.00 27,650.00 9,333.31 9,916.62 86,928.31 787,500.00	74,962,205.55 662,094.39 279,261.46 0.00 762,594.60 46,941.81 6,495.76 37,241.66 70,076.19 2,503.95 3,627.30 0.00 6,377.14 31,887.06 184,480.65	106 % 66 % 61 % 0 % 44 % 42 % 22 % 108 % 17 % 11 % 13 % 0 % 64 % 37 % 23 %	% of 112,519,973.70 1,600,000.00 780,000.00 250,000.00 176,000.00 51,000.00 719,300.00 39,900.00 47,400.00 16,000.00 17,000.00 149,020.00 1,350,000.00	Year Completed: 58 67 41 36 0 28 27 13 63 10 6 8 0 38 21 14
01-60-661101 01-60-661102 01-60-661103 01-60-661104 01-60-661201 01-60-661202 01-60-661300 01-60-662100 01-60-662100 01-60-662300 01-60-662500 01-60-662500 01-60-662500 01-60-662700 01-60-662700 01-60-662700	WATER BILLING ELECTRICITY OPERATIONS & MAINTENANCE MAJOR MAINTENANCE PUMP STATION METER STATION, ROV, TANK SITE WATER CHEMICALS WATER TESTING PUMPING SERVICES METER TESTING & REPAIRS SCADA / INSTRUMENTATION EQUIPMENT RENTAL UNIFORMS SAFETY PIPELINE REPAIRS COR TESTING & MITIGATION	70,389.02  8,112,690.10 115,360.00 65,000.00 20,833.33 198,275.00 12,689.60 4,250.00 4,916.66 59,941.66 3,325.00 3,950.00 1,333.33 1,416.66 12,418.33 112,500.00 25,416.66	8,555,617.22 135,000.00 40,000.00 0.00 95,122.29 7,105.74 0.00 23,965.89 49,471.86 0.00 153.90 0.00 402.97 6,293.19 90,100.98 15,647.62	70,955,095.38 1,008,960.00 455,000.00 145,833.31 1,734,150.00 110,985.60 29,750.00 34,416.62 419,591.62 23,275.00 27,650.00 9,333.31 9,916.62 86,928.31 787,500.00 177,916.62	74,962,205.55 662,094.39 279,261.46 0.00 762,594.60 46,941.81 6,495.76 37,241.66 70,076.19 2,503.95 3,627.30 0.00 6,377.14 31,887.06 184,480.65 131,062.34	106 % 66 % 61 % 0 % 44 % 42 % 22 % 108 % 17 % 11 % 13 % 0 % 64 % 37 % 23 % 74 %	% of 112,519,973.70 1,600,000.00 780,000.00 250,000.00 176,000.00 51,000.00 59,000.00 719,300.00 47,400.00 16,000.00 17,000.00 149,020.00 1,350,000.00	Year Completed: 58 67 41 36 0 28 27 13 63 10 6 8 0 38 21 14 43
01-60-661101 01-60-661102 01-60-661102 01-60-661104 01-60-661201 01-60-661202 01-60-661300 01-60-662100 01-60-662100 01-60-662300 01-60-662500 01-60-662500 01-60-662700 01-60-663100 01-60-663200 01-60-663300	WATER BILLING ELECTRICITY OPERATIONS & MAINTENANCE MAJOR MAINTENANCE PUMP STATION METER STATION, ROV, TANK SITE WATER CHEMICALS WATER TESTING PUMPING SERVICES METER TESTING & REPAIRS SCADA / INSTRUMENTATION EQUIPMENT RENTAL UNIFORMS SAFETY PIPELINE REPAIRS COR TESTING & MITIGATION REMOTE FACILITIES MAINTENANCE	70,389.02  8,112,690.10 115,360.00 65,000.00 20,833.33 198,275.00 12,689.60 4,250.00 4,916.66 59,941.66 3,325.00 3,950.00 1,333.33 1,416.66 12,418.33 112,500.00 25,416.66 33,383.33	8,555,617.22 135,000.00 40,000.00 0.00 95,122.29 7,105.74 0.00 23,965.89 49,471.86 0.00 153.90 0.00 402.97 6,293.19 90,100.98 15,647.62 20,160.24	70,955,095.38 1,008,960.00 455,000.00 145,833.31 1,734,150.00 110,985.60 29,750.00 34,416.62 419,591.62 23,275.00 27,650.00 9,333.31 9,916.62 86,928.31 787,500.00 177,916.62 233,683.31	74,962,205.55 662,094.39 279,261.46 0.00 762,594.60 46,941.81 6,495.76 37,241.66 70,076.19 2,503.95 3,627.30 0.00 6,377.14 31,887.06 184,480.65 131,062.34 155,685.14	106 % 66 % 61 % 0 % 44 % 42 % 22 % 108 % 17 % 11 % 13 % 0 % 64 % 37 % 23 % 74 % 67 %	% of 112,519,973.70 1,600,000.00 780,000.00 250,000.00 2,750,000.00 176,000.00 51,000.00 719,300.00 39,900.00 47,400.00 16,000.00 17,000.00 149,020.00 1,350,000.00 305,000.00 400,600.00	40 9  Year Completed: 58  67 9  41 9  36 9  28 9  27 9  13 9  63 9  10 9  68 9  21 9  14 9  43 9  43 9  51 9

### Monthly & YTD Budget Report

		November 2022-2023 Budget	November 2022-2023 Activity	2022-2023 Seasonal YT	2022-2023 YTD Activity	Seasonal Percent Used	2022-2023 Total Budget	Total Percent Used
01-60-664100	REPAIRS & MAINT- VEHICLES	3,291.67	1,186.13	23,041.65	8,269.10	36 %	39,500.00	21 %
01-60-664200	FUEL- VEHICLES	3,100.00	4,911.19	21,700.00	21,644.05	100 %	37,200.00	58 %
01-60-664300	LICENSES- VEHICLES	262.50	0.00	1,837.50	0.00	0 %	3,150.00	0 %
660 - WATER OPERA	ATION Totals:	8,807,531.26	9,049,279.62	76,388,806.86	77,440,479.01	101 %	121,468,193.70	64 %
680 - LAND & LAND	RIGHTS							
							% of	Year Completed: 58%
01-60-681000	LEASES	83.33	0.00	583.31	0.00	0 %	1,000.00	0 %
01-60-682000	PERMITS & FEES	1,204.16	2,995.00	8,429.12	3,339.67	40 %	14,450.00	23 %
680 - LAND & LAND	RIGHTS Totals:	1,287.49	2,995.00	9,012.43	3,339.67	37 %	15,450.00	22 %
685 - CAPITAL EQUI	IP / DEPREC							
							% of	Year Completed: 58%
01-60-685100	COMPUTERS	6,375.00	754.64	44,625.00	18,789.53	42 %	76,500.00	25 %
01-60-685200	OFFICE FURNITURE & EQUIPMT	0.00	0.00	112,000.00	51,915.94	46 %	112,000.00	46 %
01-60-685600	MACHINERY & EQUIPMENT	0.00	0.00	85,000.00	0.00	0 %	85,000.00	0 %
01-60-685800	CAPITALIZED EQUIP	0.00	0.00	-197,000.00	-51,915.94	26 %	-197,000.00	26 %
01-60-686000	VEHICLES	0.00	0.00	120,000.00	11,185.40	9 %	120,000.00	9 %
01-60-686800	CAPITALIZED VEHICLE PURCHASES	0.00	0.00	-120,000.00	-11,185.40	9 %	-120,000.00	9 %
01-60-692000	DEPRECIATION- TRANS MAINS	429,166.66	400,591.68	3,004,166.62	2,804,141.74	93 %	5,150,000.00	54 %
01-60-693000	DEPRECIATION- BUILDINGS	283,333.33	242,070.47	1,983,333.31	1,694,493.37	85 %	3,400,000.00	50 %
01-60-694000	DEPRECIATION-PUMPING EQUIPMENT	153,333.33	119,956.20	1,073,333.31	839,693.35	78 %	1,840,000.00	46 %
01-60-695200	DEPRECIATION- OFFICE FURN &	13,333.33	6,245.16	93,333.31	38,619.16	41 %	160,000.00	24 %
01-60-696000	DEPRECIATION- VEHICLES	15,166.66	9,840.38	106,166.62	68,221.31	64 %	182,000.00	37 %
685 - CAPITAL EQUI	P / DEPREC Totals:	900,708.31	779,458.53	6,304,958.17	5,463,958.46	87 %	10,808,500.00	51 %
710 - CONSTRUCTIO	ON IN PROGRESS							
							% of	Year Completed: 58%
01-60-711000	METERING STATIONS	0.00	0.00	1,000,000.00	0.00	0 %	1,000,000.00	0 %
01-60-722200	DPS BUILDINGS REHAB & MAINT	0.00	2,955.00	1,000,000.00	26,717.07	3 %	1,000,000.00	3 %
01-60-722300	GENERATION BUILDING REHAB & MAI	0.00	0.00	4,800,000.00	136,204.82	3 %	4,800,000.00	3 %
01-60-722500	BUILDING AUTOMATION SYSTEM	0.00	0.00	1,000,000.00	0.00	0 %	1,000,000.00	0 %
01-60-751200	CATHODIC PROTECTION	0.00	2,527.30	1,750,000.00	10,797.40	1 %	1,750,000.00	1 %
01-60-771000	VALVE REHAB & REPLACEMENT	0.00	0.00	500,000.00	0.00	0 %	500,000.00	0 %
01-60-771200	CONDITION ASSESSMENT	0.00	22,504.43	500,000.00	77,756.27	16 %	500,000.00	16 %
01-60-771700	REPLACEMENT OF SCADA SYSTEM	0.00	80,062.22	2,000,000.00	1,112,055.49	56 %	2,000,000.00	56 %
01-60-772300	REPLACEMENT OF CHILLERS	0.00	0.00	250,000.00	0.00	0 %	250,000.00	0 %
01-60-798000 710 - CONSTRUCTIO	CAPITALIZED FIXED ASSETS  ON IN PROGRESS Totals:	0.00	-108,048.95 0.00	-12,800,000.00 0.00	-1,363,531.05 0.00	11 %	-12,800,000.00 0.00	11 % 0 %
Expense Totals:		10,479,543.36	10,480,165.34	88,125,824.66	87,303,151.75	99 %	141,861,292.73	62 %

### For Fiscal: 2022-2023 Period Ending: 11/30/2022

01 - WATER FUND	Totals:	742.023.02	-98,722.54	3.568.541.27	-3.368.438.55	-94 %	7.490.572.03	-45 %
		Budget	Activity	Seasonal YT	YTD Activity	Used	Total Budget	
		2022-2023	2022-2023	2022-2023	2022-2023	Seasonal Percent	2022-2023	<b>Total Percent Used</b>
•••	•••	November	November					



### MEMORANDUM

To: Paul May, General Manager

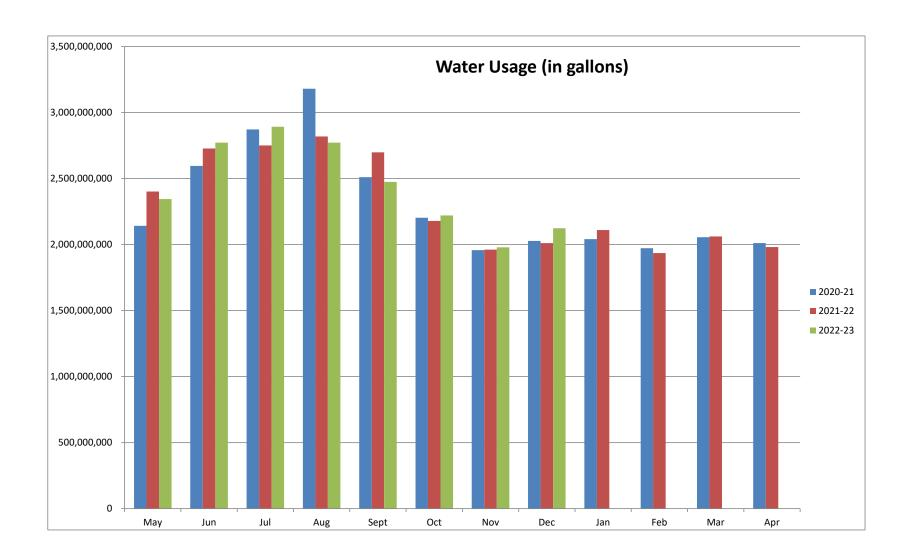
**From:** Cheryl Peterson, Financial Administrator

**Date:** 1/10/2023

**Subject:** Financial Report – December 31, 2022

- Water sales to Commission customers for December 2022 were 120.3 million gallons (6.2%) above December 2021 and increased by 151.6 million gallons compared to November 2022. Year-to-date water sales are up by 44.0 million gallons or 0.2% compared to the prior fiscal year.
- Water sales to Commission customers for December were 173.1 million gallons (9.1%) higher than the budgeted anticipated/forecasted sales for the month. Year-to-date water sales were 1,218.2 million gallons (6.8%) above the budgeted anticipated/forecasted sales.
- For the month of December, water billings to customers for O&M costs were \$10.7 million and water purchases from the City of Chicago were \$9.2 million. Water billing receivables at December month end (\$13.0 million) were up compared to the prior month (\$12.7 million) primarily due to higher water sales and timing of receivables.
- For the eight months ended December 31, 2022, \$101.8 million of the \$134.4 million revenue budget has been realized. Therefore, 76% of the revenue budget has been accounted for year to date. For the same period, \$98.3 million of the \$141.9 million expenditure budget has been realized, and this accounts for 69% of the expenditure budget.
- Adjusted for seasonality based on a monthly trend, year to date revenues are 107% percent of the current budget and expenses are 99% of the current budget.
- The Operating Reserve, Capital Reserve and Long-Term Water Capital Accounts have reached their respective 2022/2023 fiscal year end minimum targeted levels.
- The O&M and General Account have balances of \$40.7 million and \$22.0 million, respectively.

cc: Chairman and Commissioners



### **DuPage Water Commission**

# Summary of Specific Account Target and Summary of Net Assets December 31, 2022

Revenue Bond Ordinance Accounts and Commission	A	ccount / Reserve			Υ	ear-End Specific		
Policy Reserves	Α	ssets Balance (1)	Of	fsetting Liabilities		Account Target		Status
Operations and Maintenance Account	\$	40,734,527.78	\$	10,704,150.49			F	Positive Net Assets
General Account	\$	22,026,616.90	\$	-			F	Positive Net Assets
Sales Tax Subaccount	\$	-	\$	-			F	Positive Net Assets
Operating Reserve	\$	74,016,930.16			\$	70,978,829.00		Target Met
Capital Reserve	\$	66,563,089.95			\$	65,379,752.89		Target Met
L-T Water Capital Reserve	\$	24,799,454.00			\$	22,525,000.00		Target Met
	\$	228,140,618.79	\$	10,704,150.49	\$	158,883,581.89	\$	58,552,886.41

### Total Net Assets - All Commission Accounts

Unrestricted Invested in Capital Assets, net	\$ \$	227,934,215.93 322,307,356.45
Total	\$	550,241,572.38

(1) Includes Interest Receivable



# DuPage Water Commission

# **Board Balance Sheet**

**Account Summary** 

As Of 12/31/2022

	Current Year	Prior Year	Variance Favorable /
	Balance	Balance	(Unfavorable)
Fund: 01 - WATER FUND			
Assets			
Level1: 10 - CURRENT ASSETS			
110 - CASH	38,011,726.08	38,613,862.95	-602,136.87
120 - INVESTMENTS	189,636,169.02	178,372,960.94	11,263,208.08
131 - WATER SALES	12,962,001.99	10,784,287.81	2,177,714.18
132 - INTEREST RECEIVABLE	492,723.69	337,513.42	155,210.27
134 - OTHER RECEIVABLE	-6,144,826.19	2,349,977.31	-8,494,803.50
135 - LOAN RECEIVABLE - CURRENT	48,506.97	45,843.20	2,663.77
150 - INVENTORY	177,768.00	177,768.00	0.00
155 - PREPAIDS	637,095.77	579,536.00	57,559.77
Total Level1 10 - CURRENT ASSETS:	235,821,165.33	231,261,749.63	4,559,415.70
Level1: 17 - NONCURRENT ASSETS			
170 - FIXED ASSETS	536,018,381.97	535,677,774.36	340,607.61
175 - LESS: ACCUMULATED DEPRECIATION	-217,545,750.72	-208,233,607.87	-9,312,142.85
180 - CONSTRUCTION IN PROGRESS	3,834,725.20	2,945,179.80	889,545.40
190 - LONG-TERM ASSETS	14,629,946.30	12,861,737.98	1,768,208.32
Total Level1 17 - NONCURRENT ASSETS:	336,937,302.75	343,251,084.27	-6,313,781.52
Total Assets:	572,758,468.08	574,512,833.90	-1,754,365.82
Liability			
Level1: 21 - CURRENT LIABILITIES			
210 - ACCOUNTS PAYABLE	9,572,493.79	8,598,974.09	-973,519.70
211 - OTHER CURRENT LIABILITIES	522,792.64	1,300,703.83	777,911.19
225 - ACCRUED PAYROLL LIABILITIES	315,181.90	178,849.37	-136,332.53
226 - ACCRUED VACATION	293,682.16	379,102.12	85,419.96
250 - CONTRACT RETENTION	96,336.14	0.00	-96,336.14
251 - CUSTOMER DEPOSITS	2,233,416.75	131,150.00	-2,102,266.75
270 - DEFERRED REVENUE	5,713,169.32	6,326,716.60	613,547.28
Total Level1 21 - CURRENT LIABILITIES:	18,747,072.70	16,915,496.01	-1,831,576.69
Level1: 25 - NONCURRENT LIABILITIES			
297 - POST EMPLOYMENT BENEFITS LIABILITIES	3,769,823.00	2,757,229.00	-1,012,594.00
Total Level1 25 - NONCURRENT LIABILITIES:	3,769,823.00	2,757,229.00	-1,012,594.00
Total Liability:	22,516,895.70	19,672,725.01	-2,844,170.69
·	, ,	, ,	
Equity			
Level1: 30 - EQUITY			
300 - EQUITY	546,719,532.78	551,360,656.30	-4,641,123.52
Total Level1 30 - EQUITY:	546,719,532.78	551,360,656.30	-4,641,123.52
Total Beginning Equity:	546,719,532.78	551,360,656.30	-4,641,123.52
Total Revenue	101,783,042.32	97,799,619.43	3,983,422.89
Total Expense	98,261,002.72	94,320,166.84	-3,940,835.88
Revenues Over/(Under) Expenses	3,522,039.60	3,479,452.59	42,587.01
Total Equity and Current Surplus (Deficit):	550,241,572.38	554,840,108.89	-4,598,536.51
Total Liabilities, Equity and Current Surplus (Deficit):	572,758,468.08	574,512,833.90	-1,754,365.82
Total Englishers, Equity and current surplus (Deficit).		37 1,022,000.00	_,, _ +,,,,,,,,

1/10/2023 2:41:08 PM Page 1 of 1

# **Monthly & YTD Budget Report**



		December 2022-2023 Budget	December 2022-2023 Activity	2022-2023 Seasonal YT	2022-2023 YTD Activity	Seasonal Percent Used	2022-2023 Total Budget	Total Percent Used
01 - WATER FUND								
Revenue								
510 - WATER SERVICE								
							% of	Year Completed: 67%
01-511100	O&M PAYMENTS- GOVERNMENTAL	-9,595,950.82	-10,467,640.40	-89,957,260.03	-96,340,064.24	107 %	-127,436,265.87	76 %
01-511200	O&M PAYMENTS- PRIVATE	-235,966.00	-255,280.76	-2,212,063.73	-2,128,099.40	96 %	-3,133,678.67	68 %
01-513100	SUBSEQUENT CUSTOMER - GO	-189,606.24	-189,606.24	-1,516,849.92	-1,516,849.92	100 %	-2,275,274.88	67 %
01-513200	SUBSEQUENT CUSTOMER - PRIVAT	-42,455.44	-173,572.50	-339,643.52	-601,877.64	177 %	-509,465.28	118 %
01-514100	<b>EMERGENCY WATER SERVICE- GOV</b>	-1,147.50	-5,444.18	-16,532.50	-20,354.31	123 %	-21,250.00	96 %
510 - WATER SERVICE	Totals:	-10,065,126.00	-11,091,544.08	-94,042,349.70	-100,607,245.51	107 %	-133,375,934.70	75 %
520 - TAXES								
							% of	Year Completed: 67%
01-530010	SALES TAXES - WATER REVENUE	0.00	-6,671.50	0.00	-48,745.29	0 %	0.00	0 %
520 - TAXES Totals:		0.00	-6,671.50	0.00	-48,745.29	0 %	0.00	0 %
540 - OTHER INCOME								
							% of	Year Completed: 67%
01-581000	INVESTMENT INCOME	-66,640.00	-9,908.37	-533,120.00	-1,000,212.36	188 %	-800,000.00	125 %
01-582000	INTEREST INCOME	-16,225.67	0.00	-129,805.36	-97,617.14	75 %	-194,786.00	50 %
01-590000	OTHER INCOME	0.00	-3,328.07	0.00	-19,328.02	0 %	0.00	0 %
01-590100	SALE OF EQUIPMENT	0.00	0.00	0.00	-9,894.00	0 %	0.00	0 %
540 - OTHER INCOME	Totals:	-82,865.67	-13,236.44	-662,925.36	-1,127,051.52	170 %	-994,786.00	113 %
Revenue Totals:	-	-10,147,991.67	-11,111,452.02	-94,705,275.06	-101,783,042.32	107 %	-134,370,720.70	76 %

Page 1 of 5 52 of 158 1/10/2023 2:32:48 PM

		December 2022-2023 Budget	December 2022-2023 Activity	2022-2023 Seasonal YT	2022-2023 YTD Activity	Seasonal Percent Used	2022-2023 Total Budget	Total Percent Used
Expense								
610 - PERSONNEL S	SERVICES							
							% of	Year Completed: 67%
01-60-611100	ADMIN SALARIES	151,731.72	142,023.70	1,218,226.98	1,094,247.38	90 %	1,901,400.00	58 %
01-60-611200	OPERATIONS SALARIES	175,547.40	154,961.70	1,365,483.00	1,272,750.09	93 %	2,058,000.00	62 %
01-60-611300	SUMMER INTERNS	3,500.00	0.00	44,500.00	14,407.50	32 %	48,000.00	30 %
01-60-611600	ADMIN OVERTIME	616.67	169.52	4,933.32	1,166.01	24 %	7,400.00	16 %
01-60-611700	OPERATIONS OVERTIME	32,351.76	28,664.54	211,305.15	193,160.35	91 %	308,700.00	63 %
01-60-612100	PENSION	33,271.87	9,448.23	266,174.96	149,510.06	56 %	399,262.50	37 %
01-60-612200	MEDICAL/LIFE BENEFITS	219,685.06	212,819.98	613,889.59	603,098.43	98 %	896,022.78	67 %
01-60-612300	FEDERAL PAYROLL TAXES	28,212.78	21,005.07	219,120.36	185,397.05	85 %	330,747.75	56 %
01-60-612800	STATE UNEMPLOYMENT	1,148.33	990.23	9,186.64	1,282.60	14 %	13,780.00	9 %
01-60-613100	TRAVEL	950.00	650.00	7,600.00	5,595.00	74 %	11,400.00	49 %
01-60-613200	TRAINING	6,433.33	2,830.99	51,466.64	36,103.61	70 %	77,200.00	47 %
01-60-613301	CONFERENCES	5,983.33	0.00	47,866.64	11,556.29	24 %	71,800.00	16 %
01-60-613302	TUITION REIMBURSEMENT	2,500.00	0.00	20,000.00	1,724.00	9 %	30,000.00	6 %
01-60-619100	OTHER PERSONNEL COSTS	3,166.66	1,748.30	25,333.28	15,147.94	60 %	38,000.00	40 %
610 - PERSONNEL S	ERVICES Totals:	665,098.91	575,312.26	4,105,086.56	3,585,146.31	87 %	6,191,713.03	58 %
							% of	Year Completed: 67%
01-60-621000	WATER CONSERVATION PROGRAM	916.66	0.00	7,333.28	8,529.23	116 %	11,000.00	78 %
01-60-623300	TRUST SERVICES & BANK CHARGE	11,333.33	10,906.97	90,666.64	89,742.47	99 %	136,000.00	66 %
01-60-625100	LEGAL SERVICES- GENERAL	7,500.00	19,566.35	60,000.00	72,921.50	122 %	90,000.00	81 %
01-60-625300	LEGAL SERVICES- SPECIAL	12,500.00	0.00	100,000.00	168.75	0 %	150,000.00	0 %
01-60-625800	LEGAL NOTICES	4,041.66	0.00	32,333.28	3,405.74	11 %	48,500.00	7 %
01-60-626000	AUDIT SERVICES	0.00	0.00	31,000.00	29,900.00	96 %	31,000.00	96 %
01-60-628000	CONSULTING SERVICES	26,683.33	860.00	213,466.64	103,592.66	49 %	320,200.00	32 %
01-60-629000	CONTRACTUAL SERVICES	70,476.66	68,287.91	563,813.28	420,818.57	75 %	845,720.00	50 %
620 - CONTRACT SE	ERVICES Totals:	133,451.64	99,621.23	1,098,613.12	729,078.92	66 %	1,632,420.00	45 %
640 - INSURANCE								
							% of	Year Completed: 67%
01-60-641100	GENERAL LIABILITY INSURANCE	11,250.00	8,063.90	90,000.00	51,181.28	57 %	135,000.00	38 %
01-60-641200	PUBLIC OFFICIAL LIABILITY	2,025.00	1,588.18	16,200.00	12,705.29	78 %	24,300.00	52 %
01-60-641500	WORKER'S COMPENSATION	10,833.33	9,005.00	86,666.64	72,040.00	83 %	130,000.00	55 %
01-60-641600	EXCESS LIABILITY COVERAGE	5,000.00	4,179.91	40,000.00	27,428.28	69 %	60,000.00	46 %
01-60-642100	PROPERTY INSURANCE	35,500.00	33,191.66	284,000.00	256,388.32	90 %	426,000.00	60 %
01-60-642200	AUTOMOBILE INSURANCE	2,083.33	1,806.17	16,666.64	12,639.34	76 %	25,000.00	51 %
01-60-649100	SELF INSURANCE PROPERTY	8,333.33	2,560.78	66,666.64	43,366.42	65 %	100,000.00	43 %
640 - INSURANCE To	otals:	75,024.99	60,395.60	600,199.92	475,748.93	79 %	900,300.00	53 %

···	<del></del>	December 2022-2023 Budget	December 2022-2023 Activity	2022-2023 Seasonal YT	2022-2023 YTD Activity	Seasonal Percent Used	2022-2023 Total Budget	Total Percent Used
650 - OPERATIONA	AL SUPPORT SRVS							
							% of	Year Completed: 67%
01-60-651200	GENERATOR DIESEL FUEL	9,375.00	0.00	75,000.00	65,460.21	87 %	112,500.00	58 %
01-60-651300	NATURAL GAS	2,748.90	6,860.14	21,991.20	16,363.98	74 %	33,000.00	50 %
01-60-651401	TELEPHONE	6,638.33	4,529.22	53,106.64	33,415.47	63 %	79,660.00	42 %
01-60-651403	RADIOS	2,189.12	0.00	17,512.96	0.00	0 %	26,280.00	0 %
01-60-651404	REPAIRS & EQUIPMENT	250.00	0.00	2,000.00	0.00	0 %	3,000.00	0 %
01-60-652100	OFFICE SUPPLIES	2,351.66	1,727.36	18,813.28	12,925.61	69 %	28,220.00	46 %
01-60-652200	BOOKS & PUBLICATIONS	444.25	343.20	3,554.00	4,959.96	140 %	5,331.00	93 %
01-60-653100	PRINTING- GENERAL	1,258.33	115.34	10,066.64	2,492.23	25 %	15,100.00	17 %
01-60-653200	POSTAGE & DELIVERY	550.00	86.10	4,400.00	812.74	18 %	6,600.00	12 %
01-60-654000	PROFESSIONAL DUES	1,742.08	0.00	13,936.64	14,088.00	101 %	20,905.00	67 %
01-60-655000	REPAIRS & MAINT- OFFICE EQUI	634.74	732.56	5,077.92	6,889.33	136 %	7,620.00	90 %
01-60-656000	REPAIRS & MAINT- BLDGS & GRN	26,083.33	26,342.55	208,666.64	143,761.18	69 %	313,000.00	46 %
01-60-658000	COMPUTER SOFTWARE	3,348.66	0.00	26,789.28	22,572.61	84 %	40,200.00	56 %
01-60-659000	COMPUTER/SOFTWARE MAINTENANC	11,833.33	411.60	94,666.64	51,896.02	55 %	142,000.00	37 %
01-60-659100	OTHER ADMINISTRATIVE EXPENSE	941.29	471.37	7,530.32	6,711.64	89 %	11,300.00	59 %
					-			45 %
650 - OPERATIONA	AL SUPPORT SRVS Totals:	70,389.02	41,619.44	563,112.16	382,348.98	68 %	844,716.00	45 70
		70,389.02	41,619.44	563,112.16	382,348.98	68 %		45 % Year Completed: 67%
		70,389.02 8,472,754.02	41,619.44 9,177,549.43	563,112.16 79,427,849.40	382,348.98 84,139,754.98	106 %		
660 - WATER OPER	RATION		·		·		% of	Year Completed: 67%
<b>660 - WATER OPER</b> 01-60-661101	RATION  WATER BILLING	8,472,754.02	9,177,549.43	79,427,849.40	84,139,754.98	106 %	% of 112,519,973.70	Year Completed: 67% 75 %
<b>660 - WATER OPER</b> 01-60-661101 01-60-661102	RATION  WATER BILLING ELECTRICITY	8,472,754.02 120,480.00	9,177,549.43 7,334.97	79,427,849.40 1,129,440.00	84,139,754.98 669,429.36	106 % 59 %	% of 112,519,973.70 1,600,000.00	Year Completed: 67% 75 % 42 %
<b>660 - WATER OPER</b> 01-60-661101 01-60-661102 01-60-661103	RATION  WATER BILLING ELECTRICITY  OPERATIONS & MAINTENANCE	8,472,754.02 120,480.00 65,000.00	9,177,549.43 7,334.97 53,542.74	79,427,849.40 1,129,440.00 520,000.00	84,139,754.98 669,429.36 332,804.20	106 % 59 % 64 %	% of 112,519,973.70 1,600,000.00 780,000.00	Year Completed: 67% 75 % 42 % 43 %
01-60-661101 01-60-661102 01-60-661103 01-60-661104	WATER BILLING ELECTRICITY OPERATIONS & MAINTENANCE MAJOR MAINTENANCE	8,472,754.02 120,480.00 65,000.00 20,833.33	9,177,549.43 7,334.97 53,542.74 0.00	79,427,849.40 1,129,440.00 520,000.00 166,666.64	84,139,754.98 669,429.36 332,804.20 0.00	106 % 59 % 64 % 0 %	% of 112,519,973.70 1,600,000.00 780,000.00 250,000.00	Year Completed: 67% 75 % 42 % 43 % 0 %
01-60-661101 01-60-661102 01-60-661103 01-60-661104 01-60-661201	WATER BILLING ELECTRICITY OPERATIONS & MAINTENANCE MAJOR MAINTENANCE PUMP STATION	8,472,754.02 120,480.00 65,000.00 20,833.33 207,075.00	9,177,549.43 7,334.97 53,542.74 0.00 94,474.59	79,427,849.40 1,129,440.00 520,000.00 166,666.64 1,941,225.00	84,139,754.98 669,429.36 332,804.20 0.00 857,069.19	106 % 59 % 64 % 0 % 44 %	% of 112,519,973.70 1,600,000.00 780,000.00 250,000.00 2,750,000.00	Year Completed: 67% 75 % 42 % 43 % 0 % 31 %
01-60-661101 01-60-661102 01-60-661103 01-60-661104 01-60-661201 01-60-661202	WATER BILLING ELECTRICITY OPERATIONS & MAINTENANCE MAJOR MAINTENANCE PUMP STATION METER STATION, ROV, TANK SITE	8,472,754.02 120,480.00 65,000.00 20,833.33 207,075.00 13,252.80	9,177,549.43 7,334.97 53,542.74 0.00 94,474.59 14,970.95	79,427,849.40 1,129,440.00 520,000.00 166,666.64 1,941,225.00 124,238.40	84,139,754.98 669,429.36 332,804.20 0.00 857,069.19 61,912.76	106 % 59 % 64 % 0 % 44 % 50 %	% of 112,519,973.70 1,600,000.00 780,000.00 250,000.00 2,750,000.00 176,000.00	Year Completed: 67% 75 % 42 % 43 % 0 % 31 % 35 %
01-60-661101 01-60-661102 01-60-661103 01-60-661104 01-60-661201 01-60-661202 01-60-661300	WATER BILLING ELECTRICITY OPERATIONS & MAINTENANCE MAJOR MAINTENANCE PUMP STATION METER STATION, ROV, TANK SITE WATER CHEMICALS	8,472,754.02 120,480.00 65,000.00 20,833.33 207,075.00 13,252.80 4,250.00	9,177,549.43 7,334.97 53,542.74 0.00 94,474.59 14,970.95 0.00	79,427,849.40 1,129,440.00 520,000.00 166,666.64 1,941,225.00 124,238.40 34,000.00	84,139,754.98 669,429.36 332,804.20 0.00 857,069.19 61,912.76 6,495.76	106 % 59 % 64 % 0 % 44 % 50 % 19 %	% of 112,519,973.70 1,600,000.00 780,000.00 250,000.00 2,750,000.00 176,000.00 51,000.00	Year Completed: 67% 75 % 42 % 43 % 0 % 31 % 35 %
01-60-661101 01-60-661102 01-60-661103 01-60-661104 01-60-661201 01-60-661202 01-60-661300 01-60-661400	WATER BILLING ELECTRICITY OPERATIONS & MAINTENANCE MAJOR MAINTENANCE PUMP STATION METER STATION, ROV, TANK SITE WATER CHEMICALS WATER TESTING	8,472,754.02 120,480.00 65,000.00 20,833.33 207,075.00 13,252.80 4,250.00 4,916.66	9,177,549.43 7,334.97 53,542.74 0.00 94,474.59 14,970.95 0.00 5,324.68	79,427,849.40 1,129,440.00 520,000.00 166,666.64 1,941,225.00 124,238.40 34,000.00 39,333.28	84,139,754.98 669,429.36 332,804.20 0.00 857,069.19 61,912.76 6,495.76 42,566.34	106 % 59 % 64 % 0 % 44 % 50 % 19 % 108 %	% of 112,519,973.70 1,600,000.00 780,000.00 250,000.00 2,750,000.00 176,000.00 51,000.00 59,000.00	Year Completed: 67% 75 % 42 % 43 % 0 % 31 % 35 % 13 % 72 %
01-60-661101 01-60-661102 01-60-661103 01-60-661104 01-60-661201 01-60-661202 01-60-661300 01-60-661400 01-60-662100	WATER BILLING ELECTRICITY OPERATIONS & MAINTENANCE MAJOR MAINTENANCE PUMP STATION METER STATION, ROV, TANK SITE WATER CHEMICALS WATER TESTING PUMPING SERVICES	8,472,754.02 120,480.00 65,000.00 20,833.33 207,075.00 13,252.80 4,250.00 4,916.66 59,941.66	9,177,549.43 7,334.97 53,542.74 0.00 94,474.59 14,970.95 0.00 5,324.68 26,248.90	79,427,849.40 1,129,440.00 520,000.00 166,666.64 1,941,225.00 124,238.40 34,000.00 39,333.28 479,533.28	84,139,754.98 669,429.36 332,804.20 0.00 857,069.19 61,912.76 6,495.76 42,566.34 96,325.09	106 % 59 % 64 % 0 % 44 % 50 % 19 % 108 % 20 %	% of 112,519,973.70 1,600,000.00 780,000.00 250,000.00 176,000.00 51,000.00 59,000.00 719,300.00	Year Completed: 67% 75 % 42 % 43 % 0 % 31 % 35 % 13 % 72 %
01-60-661101 01-60-661102 01-60-661103 01-60-661104 01-60-661201 01-60-661202 01-60-661300 01-60-661400 01-60-662100 01-60-662300	WATER BILLING ELECTRICITY OPERATIONS & MAINTENANCE MAJOR MAINTENANCE PUMP STATION METER STATION, ROV, TANK SITE WATER CHEMICALS WATER TESTING PUMPING SERVICES METER TESTING & REPAIRS	8,472,754.02 120,480.00 65,000.00 20,833.33 207,075.00 13,252.80 4,250.00 4,916.66 59,941.66 3,325.00	9,177,549.43 7,334.97 53,542.74 0.00 94,474.59 14,970.95 0.00 5,324.68 26,248.90 0.00	79,427,849.40 1,129,440.00 520,000.00 166,666.64 1,941,225.00 124,238.40 34,000.00 39,333.28 479,533.28 26,600.00	84,139,754.98 669,429.36 332,804.20 0.00 857,069.19 61,912.76 6,495.76 42,566.34 96,325.09 2,503.95	106 % 59 % 64 % 0 % 44 % 50 % 19 % 108 % 20 % 9 %	% of 112,519,973.70 1,600,000.00 780,000.00 250,000.00 176,000.00 51,000.00 59,000.00 719,300.00 39,900.00	Year Completed: 67%  75 %  42 %  43 %  0 %  31 %  35 %  13 %  72 %  13 %  6 %
01-60-661101 01-60-661102 01-60-661103 01-60-661104 01-60-661201 01-60-661202 01-60-661300 01-60-661400 01-60-662100 01-60-662300 01-60-662400	WATER BILLING ELECTRICITY OPERATIONS & MAINTENANCE MAJOR MAINTENANCE PUMP STATION METER STATION, ROV, TANK SITE WATER CHEMICALS WATER TESTING PUMPING SERVICES METER TESTING & REPAIRS SCADA / INSTRUMENTATION	8,472,754.02 120,480.00 65,000.00 20,833.33 207,075.00 13,252.80 4,250.00 4,916.66 59,941.66 3,325.00 3,950.00	9,177,549.43 7,334.97 53,542.74 0.00 94,474.59 14,970.95 0.00 5,324.68 26,248.90 0.00 153.90	79,427,849.40 1,129,440.00 520,000.00 166,666.64 1,941,225.00 124,238.40 34,000.00 39,333.28 479,533.28 26,600.00 31,600.00	84,139,754.98 669,429.36 332,804.20 0.00 857,069.19 61,912.76 6,495.76 42,566.34 96,325.09 2,503.95 3,781.20	106 % 59 % 64 % 0 % 44 % 50 % 19 % 108 % 20 % 9 % 12 %	% of 112,519,973.70 1,600,000.00 780,000.00 250,000.00 2,750,000.00 51,000.00 59,000.00 719,300.00 39,900.00 47,400.00	Year Completed: 67% 42 % 43 % 0 % 31 % 35 % 13 % 72 % 13 % 6 % 8 %
01-60-661101 01-60-661102 01-60-661103 01-60-661104 01-60-661201 01-60-661202 01-60-661300 01-60-661400 01-60-662100 01-60-662300 01-60-662400 01-60-662500	WATER BILLING ELECTRICITY OPERATIONS & MAINTENANCE MAJOR MAINTENANCE PUMP STATION METER STATION, ROV, TANK SITE WATER CHEMICALS WATER TESTING PUMPING SERVICES METER TESTING & REPAIRS SCADA / INSTRUMENTATION EQUIPMENT RENTAL	8,472,754.02 120,480.00 65,000.00 20,833.33 207,075.00 13,252.80 4,250.00 4,916.66 59,941.66 3,325.00 3,950.00 1,333.33	9,177,549.43 7,334.97 53,542.74 0.00 94,474.59 14,970.95 0.00 5,324.68 26,248.90 0.00 153.90 0.00	79,427,849.40 1,129,440.00 520,000.00 166,666.64 1,941,225.00 124,238.40 34,000.00 39,333.28 479,533.28 26,600.00 31,600.00 10,666.64	84,139,754.98 669,429.36 332,804.20 0.00 857,069.19 61,912.76 6,495.76 42,566.34 96,325.09 2,503.95 3,781.20 0.00	106 % 59 % 64 % 0 % 44 % 50 % 19 % 108 % 20 % 9 % 12 % 0 %	% of 112,519,973.70 1,600,000.00 780,000.00 250,000.00 176,000.00 51,000.00 59,000.00 719,300.00 39,900.00 47,400.00 16,000.00	Year Completed: 67%  75 % 42 % 43 % 0 % 31 % 35 % 13 % 72 % 13 % 6 % 8 % 0 %
01-60-661101 01-60-661102 01-60-661103 01-60-661104 01-60-661201 01-60-661202 01-60-661300 01-60-661400 01-60-662100 01-60-662300 01-60-662400 01-60-662500 01-60-662500 01-60-662600	WATER BILLING ELECTRICITY OPERATIONS & MAINTENANCE MAJOR MAINTENANCE PUMP STATION METER STATION, ROV, TANK SITE WATER CHEMICALS WATER TESTING PUMPING SERVICES METER TESTING & REPAIRS SCADA / INSTRUMENTATION EQUIPMENT RENTAL UNIFORMS	8,472,754.02 120,480.00 65,000.00 20,833.33 207,075.00 13,252.80 4,250.00 4,916.66 59,941.66 3,325.00 3,950.00 1,333.33 1,416.66	9,177,549.43 7,334.97 53,542.74 0.00 94,474.59 14,970.95 0.00 5,324.68 26,248.90 0.00 153.90 0.00 967.98	79,427,849.40 1,129,440.00 520,000.00 166,666.64 1,941,225.00 124,238.40 34,000.00 39,333.28 479,533.28 26,600.00 31,600.00 10,666.64 11,333.28	84,139,754.98 669,429.36 332,804.20 0.00 857,069.19 61,912.76 6,495.76 42,566.34 96,325.09 2,503.95 3,781.20 0.00 7,345.12	106 % 59 % 64 % 0 % 44 % 50 % 19 % 108 % 20 % 9 % 12 % 0 % 65 %	% of 112,519,973.70 1,600,000.00 780,000.00 250,000.00 176,000.00 51,000.00 59,000.00 719,300.00 39,900.00 47,400.00 16,000.00 17,000.00	Year Completed: 67%  75 % 42 % 43 % 0 % 31 % 35 % 13 % 72 % 13 % 6 % 8 % 0 % 43 %
01-60-661101 01-60-661102 01-60-661103 01-60-661104 01-60-661201 01-60-661202 01-60-661300 01-60-661400 01-60-662100 01-60-662300 01-60-662400 01-60-662500 01-60-662600 01-60-662600 01-60-662700	WATER BILLING ELECTRICITY OPERATIONS & MAINTENANCE MAJOR MAINTENANCE PUMP STATION METER STATION, ROV, TANK SITE WATER CHEMICALS WATER TESTING PUMPING SERVICES METER TESTING & REPAIRS SCADA / INSTRUMENTATION EQUIPMENT RENTAL UNIFORMS SAFETY	8,472,754.02 120,480.00 65,000.00 20,833.33 207,075.00 13,252.80 4,250.00 4,916.66 59,941.66 3,325.00 3,950.00 1,333.33 1,416.66 12,418.33	9,177,549.43 7,334.97 53,542.74 0.00 94,474.59 14,970.95 0.00 5,324.68 26,248.90 0.00 153.90 0.00 967.98 3,221.18	79,427,849.40 1,129,440.00 520,000.00 166,666.64 1,941,225.00 124,238.40 34,000.00 39,333.28 479,533.28 26,600.00 31,600.00 10,666.64 11,333.28 99,346.64	84,139,754.98 669,429.36 332,804.20 0.00 857,069.19 61,912.76 6,495.76 42,566.34 96,325.09 2,503.95 3,781.20 0.00 7,345.12 35,108.24	106 % 59 % 64 % 0 % 44 % 50 % 19 % 108 % 20 % 9 % 12 % 0 % 65 % 35 %	% of 112,519,973.70 1,600,000.00 780,000.00 250,000.00 176,000.00 51,000.00 59,000.00 719,300.00 39,900.00 47,400.00 16,000.00 17,000.00 149,020.00	Year Completed: 67% 42 % 43 % 0 % 31 % 35 % 13 % 72 % 13 % 6 % 8 % 0 % 43 % 24 %
01-60-661101 01-60-661102 01-60-661103 01-60-661104 01-60-661201 01-60-661202 01-60-661300 01-60-661400 01-60-662100 01-60-662300 01-60-662400 01-60-662500 01-60-662600 01-60-662700 01-60-662700 01-60-663100	WATER BILLING ELECTRICITY OPERATIONS & MAINTENANCE MAJOR MAINTENANCE PUMP STATION METER STATION, ROV, TANK SITE WATER CHEMICALS WATER TESTING PUMPING SERVICES METER TESTING & REPAIRS SCADA / INSTRUMENTATION EQUIPMENT RENTAL UNIFORMS SAFETY PIPELINE REPAIRS	8,472,754.02 120,480.00 65,000.00 20,833.33 207,075.00 13,252.80 4,250.00 4,916.66 59,941.66 3,325.00 3,950.00 1,333.33 1,416.66 12,418.33 112,500.00	9,177,549.43 7,334.97 53,542.74 0.00 94,474.59 14,970.95 0.00 5,324.68 26,248.90 0.00 153.90 0.00 967.98 3,221.18 0.00	79,427,849.40 1,129,440.00 520,000.00 166,666.64 1,941,225.00 124,238.40 34,000.00 39,333.28 479,533.28 26,600.00 31,600.00 10,666.64 11,333.28 99,346.64 900,000.00	84,139,754.98 669,429.36 332,804.20 0.00 857,069.19 61,912.76 6,495.76 42,566.34 96,325.09 2,503.95 3,781.20 0.00 7,345.12 35,108.24 184,480.65	106 % 59 % 64 % 0 % 44 % 50 % 19 % 108 % 20 % 9 % 12 % 0 % 65 % 35 % 20 %	% of 112,519,973.70 1,600,000.00 780,000.00 250,000.00 176,000.00 51,000.00 59,000.00 719,300.00 47,400.00 16,000.00 17,000.00 149,020.00 1,350,000.00	Year Completed: 67%  75 %  42 %  43 %  0 %  31 %  72 %  13 %  6 %  8 %  0 %  43 %  24 %  14 %
01-60-661101 01-60-661102 01-60-661102 01-60-661104 01-60-661201 01-60-661202 01-60-661300 01-60-661400 01-60-662100 01-60-662300 01-60-662400 01-60-662500 01-60-662600 01-60-662700 01-60-663100 01-60-663200	WATER BILLING ELECTRICITY OPERATIONS & MAINTENANCE MAJOR MAINTENANCE PUMP STATION METER STATION, ROV, TANK SITE WATER CHEMICALS WATER TESTING PUMPING SERVICES METER TESTING & REPAIRS SCADA / INSTRUMENTATION EQUIPMENT RENTAL UNIFORMS SAFETY PIPELINE REPAIRS COR TESTING & MITIGATION	8,472,754.02 120,480.00 65,000.00 20,833.33 207,075.00 13,252.80 4,250.00 4,916.66 59,941.66 3,325.00 3,950.00 1,333.33 1,416.66 12,418.33 112,500.00 25,416.66	9,177,549.43 7,334.97 53,542.74 0.00 94,474.59 14,970.95 0.00 5,324.68 26,248.90 0.00 153.90 0.00 967.98 3,221.18 0.00 6,022.99	79,427,849.40 1,129,440.00 520,000.00 166,666.64 1,941,225.00 124,238.40 34,000.00 39,333.28 479,533.28 26,600.00 31,600.00 10,666.64 11,333.28 99,346.64 900,000.00 203,333.28	84,139,754.98 669,429.36 332,804.20 0.00 857,069.19 61,912.76 6,495.76 42,566.34 96,325.09 2,503.95 3,781.20 0.00 7,345.12 35,108.24 184,480.65 137,085.33	106 % 59 % 64 % 0 % 44 % 50 % 19 % 108 % 20 % 9 % 12 % 0 % 65 % 35 % 20 % 67 %	% of 112,519,973.70 1,600,000.00 780,000.00 250,000.00 2,750,000.00 176,000.00 59,000.00 719,300.00 47,400.00 16,000.00 17,000.00 149,020.00 1,350,000.00 305,000.00	Year Completed: 67%  75 % 42 % 43 % 0 % 31 % 35 % 13 % 72 % 13 % 6 % 8 % 0 % 43 % 24 % 14 % 45 %
01-60-661101 01-60-661102 01-60-661102 01-60-661104 01-60-661201 01-60-661202 01-60-661300 01-60-662100 01-60-662300 01-60-662400 01-60-662500 01-60-662500 01-60-662700 01-60-663100 01-60-663300 01-60-663300	WATER BILLING ELECTRICITY OPERATIONS & MAINTENANCE MAJOR MAINTENANCE PUMP STATION METER STATION, ROV, TANK SITE WATER CHEMICALS WATER TESTING PUMPING SERVICES METER TESTING & REPAIRS SCADA / INSTRUMENTATION EQUIPMENT RENTAL UNIFORMS SAFETY PIPELINE REPAIRS COR TESTING & MITIGATION REMOTE FACILITIES MAINTENANCE	8,472,754.02 120,480.00 65,000.00 20,833.33 207,075.00 13,252.80 4,250.00 4,916.66 59,941.66 3,325.00 3,950.00 1,333.33 1,416.66 12,418.33 112,500.00 25,416.66 33,383.33	9,177,549.43 7,334.97 53,542.74 0.00 94,474.59 14,970.95 0.00 5,324.68 26,248.90 0.00 153.90 0.00 967.98 3,221.18 0.00 6,022.99 6,421.49	79,427,849.40 1,129,440.00 520,000.00 166,666.64 1,941,225.00 124,238.40 34,000.00 39,333.28 479,533.28 26,600.00 31,600.00 10,666.64 11,333.28 99,346.64 900,000.00 203,333.28 267,066.64	84,139,754.98 669,429.36 332,804.20 0.00 857,069.19 61,912.76 6,495.76 42,566.34 96,325.09 2,503.95 3,781.20 0.00 7,345.12 35,108.24 184,480.65 137,085.33 162,106.63	106 % 59 % 64 % 0 % 44 % 50 % 19 % 108 % 20 % 9 % 12 % 0 % 65 % 35 % 20 % 67 % 61 %	% of  112,519,973.70 1,600,000.00 780,000.00 250,000.00 2,750,000.00 176,000.00 51,000.00 719,300.00 39,900.00 47,400.00 16,000.00 17,000.00 149,020.00 1,350,000.00 305,000.00 400,600.00	Year Completed: 67%  75 % 42 % 43 % 0 % 31 % 35 % 13 % 72 % 13 % 6 % 8 % 0 % 43 % 24 % 14 % 45 % 40 %

### Monthly & YTD Budget Report

		December 2022-2023 Budget	December 2022-2023 Activity	2022-2023 Seasonal YT	2022-2023 YTD Activity	Seasonal Percent Used	2022-2023 Total Budget	Total Percent Used
01-60-664100	REPAIRS & MAINT- VEHICLES	3,291.67	0.00	26,333.32	8,269.10	31 %	39,500.00	21 %
01-60-664200	FUEL- VEHICLES	3,100.00	1,920.72	24,800.00	23,564.77	95 %	37,200.00	63 %
01-60-664300	LICENSES- VEHICLES	262.50	0.00	2,100.00	0.00	0 %	3,150.00	0 %
660 - WATER OPERA	ATION Totals:	9,182,078.38	9,401,811.61	85,570,885.24	86,842,290.62	101 %	121,468,193.70	71 %
680 - LAND & LAND	RIGHTS							
							% of	Year Completed: 67%
01-60-681000	LEASES	83.33	0.00	666.64	0.00	0 %	1,000.00	0 %
01-60-682000	PERMITS & FEES	1,204.16	0.00	9,633.28	3,339.67	35 %	14,450.00	23 %
680 - LAND & LAND	RIGHTS Totals:	1,287.49	0.00	10,299.92	3,339.67	32 %	15,450.00	22 %
685 - CAPITAL EQUI	IP / DEPREC							
							% of	Year Completed: 67%
01-60-685100	COMPUTERS	6,375.00	386.99	51,000.00	19,176.52	38 %	76,500.00	25 %
01-60-685200	OFFICE FURNITURE & EQUIPMT	0.00	28,442.53	112,000.00	80,358.47	72 %	112,000.00	72 %
01-60-685600	MACHINERY & EQUIPMENT	0.00	0.00	85,000.00	0.00	0 %	85,000.00	0 %
01-60-685800	CAPITALIZED EQUIP	0.00	-28,442.53	-197,000.00	-80,358.47	41 %	-197,000.00	41 %
01-60-686000	VEHICLES	0.00	0.00	120,000.00	11,185.40	9 %	120,000.00	9 %
01-60-686800	CAPITALIZED VEHICLE PURCHASES	0.00	0.00	-120,000.00	-11,185.40	9 %	-120,000.00	9 %
01-60-692000	DEPRECIATION- TRANS MAINS	429,166.66	400,591.67	3,433,333.28	3,204,733.41	93 %	5,150,000.00	62 %
01-60-693000	DEPRECIATION- BUILDINGS	283,333.33	242,070.50	2,266,666.64	1,936,563.87	85 %	3,400,000.00	57 %
01-60-694000	DEPRECIATION-PUMPING EQUIPMENT	153,333.33	119,956.20	1,226,666.64	959,649.55	78 %	1,840,000.00	52 %
01-60-695200	DEPRECIATION- OFFICE FURN &	13,333.33	6,245.14	106,666.64	44,864.30	42 %	160,000.00	28 %
01-60-696000	DEPRECIATION- VEHICLES	15,166.66	9,840.33	121,333.28	78,061.64	64 %	182,000.00	43 %
685 - CAPITAL EQUI	P / DEPREC Totals:	900,708.31	779,090.83	7,205,666.48	6,243,049.29	87 %	10,808,500.00	58 %
710 - CONSTRUCTIO	ON IN PROGRESS							
							% of	Year Completed: 67%
01-60-711000	METERING STATIONS	0.00	0.00	1,000,000.00	0.00	0 %	1,000,000.00	0 %
01-60-722200	DPS BUILDINGS REHAB & MAINT	0.00	2,308.69	1,000,000.00	29,025.76	3 %	1,000,000.00	3 %
01-60-722300	GENERATION BUILDING REHAB & MAI	0.00	0.00	4,800,000.00	136,204.82	3 %	4,800,000.00	3 %
01-60-722500	BUILDING AUTOMATION SYSTEM	0.00	3,562.50	1,000,000.00	3,562.50	0 %	1,000,000.00	0 %
01-60-751200	CATHODIC PROTECTION	0.00	31,258.95	1,750,000.00	42,056.35	2 %	1,750,000.00	2 %
01-60-771000	VALVE REHAB & REPLACEMENT	0.00	0.00	500,000.00	0.00	0 %	500,000.00	0 %
01-60-771200	CONDITION ASSESSMENT	0.00	16,211.77	500,000.00	93,968.04	19 %	500,000.00	19 %
01-60-771700	REPLACEMENT OF SCADA SYSTEM	0.00	99,992.18	2,000,000.00	1,212,047.67	61 %	2,000,000.00	61 %
01-60-772300	REPLACEMENT OF CHILLERS	0.00	0.00	250,000.00	0.00	0 %	250,000.00	0 %
01-60-798000	CAPITALIZED FIXED ASSETS	0.00	-153,334.09	-12,800,000.00	-1,516,865.14	12 %	-12,800,000.00	12 %
710 - CONSTRUCTIO	DN IN PROGRESS Totals:	0.00	0.00	0.00	0.00	0 %	0.00	0 %
Expense Totals:		11,028,038.74	10,957,850.97	99,153,863.40	98,261,002.72	99 %	141,861,292.73	69 %

•••	 December	December					
	2022-2023	2022-2023	2022-2023	2022-2023	Seasonal Percent	2022-2023	<b>Total Percent Used</b>
	Budget	Activity	Seasonal YT	YTD Activity	Used	Total Budget	
01 - WATER FUND Totals:	880,047.07	-153,601.05	4,448,588.34	-3,522,039.60	-79 %	7,490,572.03	-47 %



### MEMORANDUM

**To:** Paul May – General Manager

From: Chris Bostick – Manager of Water Operations **RCB** 

Mike Weed – Operations Supervisor Dariusz Panaszek – Pipeline Supervisor Jessica Haney – Coordinating Engineer

Alan Stark – Instrumentation/Remote Facilities Supervisor

Denis Cuvalo - Coordinating Engineer

**Date:** 12/8/2022

**Subject:** Status of Operations and Construction

### **Operations Overview**

The Commission's sales for the month of November were a total of 1.94 billion gallons. This represents an average daily demand of 64.7 million gallons per day (MGD), which is higher than the November 2021 average day demand of 63.8 MGD. The maximum day demand was 69.1 MGD recorded on November 21, 2022, which is higher than the November 2021 maximum day demand of 68.9 MGD. The minimum day flow was 60.1 MGD.

The Commission's recorded total precipitation for the month of November 2022 was .86 inches compared to .71 inches for November 2021. The level of Lake Michigan for November 2022 is 579.27 (Feet IGLD 1985) compared to 579.97 (Feet IGLD 1985) for November 2021.

### **Maintenance and Repair**

The Pump Station's elevator system has been in use for over 30 years. While the elevator infrastructure remains in good shape, the electromechanical controls and communication systems have exceeded their lifecycle and require replacement and modernization to meet current Elevator, Life Safety, and Fire Codes. Staff will be seeking Commission authorization to perform improvements on the elevator system in the first quarter of 2023.

The DuPage Pump Station's High Lift Pump (HLP) and Motor rehabilitation program includes inspecting, cleaning, and repairing to one pump and motor assembly per year. The DuPage Pump System has a total of nine (9) High Lift Pumps and Motor assemblies. HLP #9 and Motor #9 were removed and sent to Midwest

**DuPage Water Commission** 

600 E. Butterfield Road, Elmhurst, IL 60126-4642 | (630) 834-0100

| **1** of 3 |

Service Center for cleaning and performing electromechanical checks and provision of a status report including documentation of necessary repairs. The estimated duration of cleaning and inspection services are estimated at 8-12 weeks, with a longer period should repairs be necessary.

### **Studies and Reports**

Raftelis, Inc. continues development of the Cost-of-Service Study in advance of contract negotiations with the City of Chicago regarding the Water Purchase and Sale Agreement.

Carollo Engineers continues to investigate and report on various potential alternate sources of Lake Water for the Commission. The pre-final draft report is expected to be tendered in the first quarter of 2023 for review by the Commission.

Burns & McDonnell Engineering Co. has commenced continues work on Task Order No. 01 to review and validate the DuPage Water Commission's Meter Testing Program and to support Commission Customer's annual LMO-2 IDNR water audit submittals. The work should be completed by the end of 2022.

### **Pipeline Maintenance and Construction Overview**

Pipeline staff is performing annual air release exercising program and corrective work as needed.

Pipeline staff is inspecting and performing maintenance work on Cathodic Protection Test Stations.

Pipeline staff assisted Rossi Contractors, Inc. to install new cathodic protection handholes, coupon assemblies, galvanic anode beds on Roosevelt Road.

Pipeline staff repaired a malfunctioning 10-inch valve at Metering Station 15H serving the City of Naperville.

### <u>Instrumentation / Remote Facilities Overview</u>

Instrumentation / Remote Facilities staff continues with routine inspections, preventative maintenance and corrective work, calibrations, and continuing with the meter test program.

Jetco completed exterior cleaning Standpipe 4-West. Jetco will return in Spring 2023 to clean the Standpipe 4-East.

### **Information Technology**

The SCADA Replacement Project (Contract PSD-9/22) is ongoing. Project workshops have continued to progress on the SCADA system graphics design, network design, programming development, reporting development, and security upgrades while new workshops have begun on the alarm prioritization and specific control strategies. The Temporary Control Room migration is planned to take place on Tuesday December 13, 2022.

| **2** of 3 |

### **Capital Improvement Program**

A preconstruction conference was held on 12/7/22 regarding the work scheduled to improve drainage adjacent to the West Discharge Tunnel at the DuPage Pumping Station. Work is tentatively scheduled to commence in late December or early January 2023.

The preconstruction conference for Contract PSD-11/22, Influent, Effluent, and 72" Meter Buildings Coatings Rehabilitation Contract was held on 12/7/22 with G.P. Maintenance Services, Inc. for the contract to perform abrasive blasting and apply insulated coatings to the pipelines as well as rehabilitation of steel support structures.

The DPPS Emergency Generation System Modifications (Contract PSD-10/22) project is ongoing. Residual spilled diesel fuel found under the concrete slabs, has been fully remediated and the Contractor, Joseph J. Henderson has resumed the full schedule of work. The Completion Date, expected by January 2024, remains as is for the time being.

Caterpillar/Altorfer Power Systems and Staff and the Engineers continue working through comments on the submittal documents for the Generator Controls Update Project.

Schneider Electric, the Building Automation System (BAS) upgrades contractor anticipates commencement the work within the next several weeks upon completion pre-construction scheduling. This work consists of updating HVAC and Lighting Controls of which certain portions of the system date back to 1999. Schneider has indicated that the construction will tentatively commence by Mid-November.

### **November 2022 Commission Agenda Items:**

None

### **Attachments**

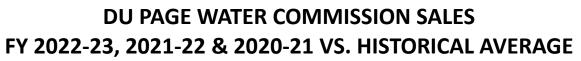
- 1. DuPage Laboratory Bench Sheets for November 2022
- 2. Water Sales Analysis 01-May-2018 to 30-November-2022
- 3. DuPage Water Commission Chart Sales vs. Historical Average
- 4. DuPage Water Commission Chart Sales vs. Allocation

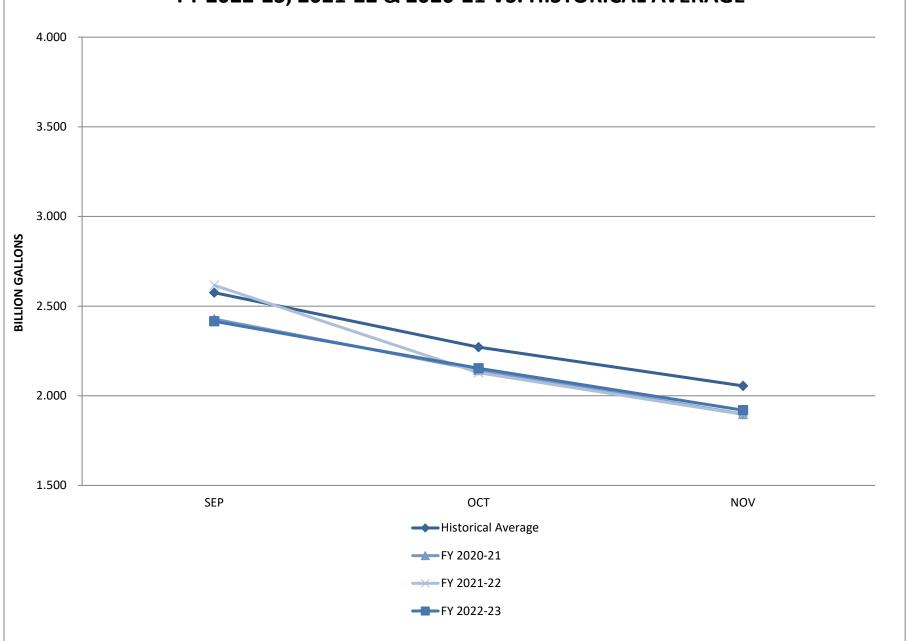
# DUPAGE WATER COMMISSION PWS FACILITY ID# - IL435400 MONTHLY OPERATIONS REPORT DUPAGE WATER COMMISSION LABORATORY BENCH SHEET RESULTS NOVEMBER 2022

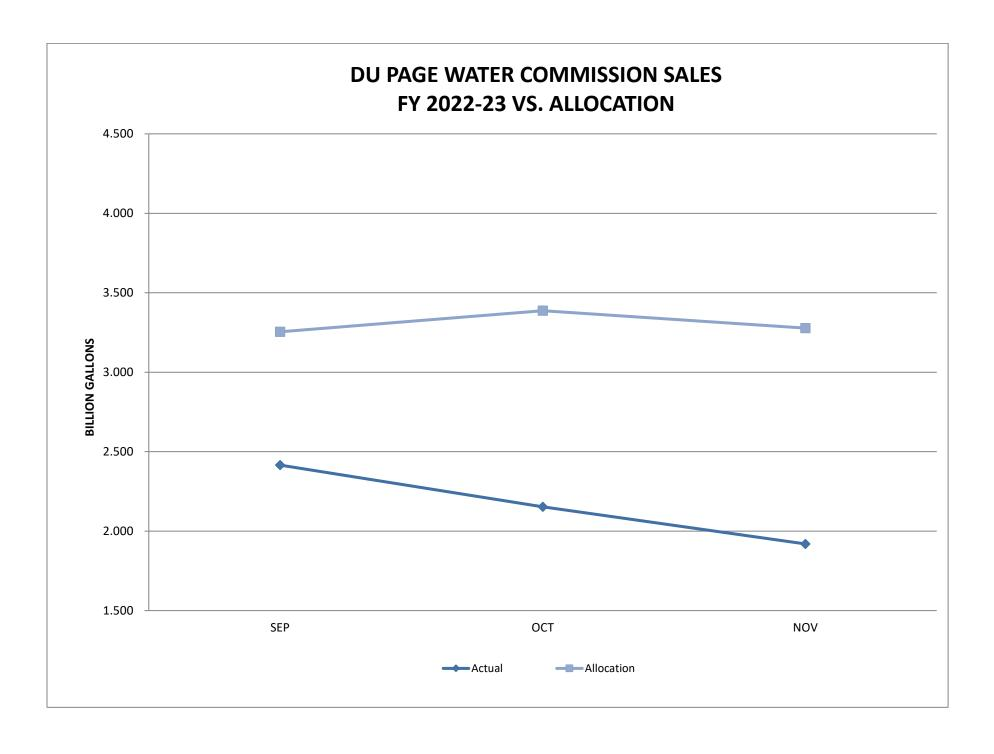
ANALYST	INT.	ΚD	RC	RC	RC	δ	δ	RC	RC	Ω	ΥD	Ω	RC	RC	δ	ð	RC	RC	RC	AM	AM	AM	ð	AM	AM	AM	BM	BM	BM	RC	BM			
	P.A.C. (LBS/MG)	0	0	0	0	0	0	0	0	0	0	0	0	0	0	0	0	0	0	0	0	0	0	0	0	0	0	0	0	0	0	0	0	0
	O-PO4 (mg/L)	0.62	0.61	0.57	0.59	0.60	0.63	0.66	0.61	0.63	09.0	0.62	0.57	0.60		0.64								0.57	0.59	0.58	0.59	0.59	0.56	0.56	0.56	09.0	99.0	0.56
ARGE	Fluoride (mg/L)	0.8	6.0	0.8	0.9	0.8	0.8	0.0	0.8	0.8	0.8	0.8	6.0	0.8	0.8	0.8	0.8	0.8	0.8	0.8	0.8	0.8	0.8	0.8	0.8	0.0	0.0	0.0	0.0	0.9	0.0	8.0	0.9	0.8
DUPAGE P.S. DISCHARGE	Hd	7.5	9.7	7.6	7.6	9.7	7.5	7.6	7.6	7.4	7.5	7.4	7.4	7.4	7.4	7.4	7.5	7.5	7.4	7.4	7.4	7.4	7.3	7.4	7.4	7.4	7.5	7.5	7.5	7.4	7.5	7.5	7.6	7.3
JPAGE P.	TEMP (°F)	62	63	64	63	63	64	63	64	62	63	61	61	61	09	09	09	62	28	22	28	22	26	22	24	24	22	99	22	54	22	59	64	54
Dr	TURBIDITY (ntu)	0.07	0.08	60.0	0.08	60.0	0.09	60.0	0.08	60'0	0.08	0.07	0.07	0.08	0.08	0.10	60.0	60.0	0.07	60.0	0.10	0.10	0.07	0.08	60.0	0.10	0.08	60.0	0.08	0.07	0.08	0.08	0.10	0.07
	FREE CI2 (mg/L)	1.19	1.34	1.19	1.23	1.17	1.19	1.08	1.19	1.11	1.16	1.17	1.24	1.33	1.27	1.04	1.16	1.15	1.28	1.22	1.20	1.27	1.26	1.28	1.32	1.36	1.18	1.35	1.36	1.35	1.36	1.23	1.36	1.04
PPLY	O-PO4 (mg/L)	0.62	0.57	0.61	0.58	0.63	09.0	0.59	0.57	0.61	09.0	0.62	0.61	0.56	0.63	0.62	0.61	0.57	09.0	0.61	0.58	09.0	0.57	0.59	0.57	0.56	0.55	0.58	0.59	0.55	0.58	0.59	0.63	0.55
LEXINGTON P.S. SUPPLY	TURBIDITY	0.05	90.0	90.0	0.07	0.08	0.08	0.07	0.00	0.08	0.07	0.07	0.08	0.07	0.07	0.08	0.08	0.07	0.07	0.08	0.08	0.08	0.07	0.09	0.10	0.09	0.09	0.09	0.07	0.07	0.07	0.08	0.10	0.05
LEXING	FREE CI2	1.31	1.43	1.39	1.36	1.33	1.30	1.41	1.34	1.39	1.31	1.32	124	1.35	1.28	1.29	1.32	1.30	1.26	1.21	1.29	1.32	1.28	1.34	1.36	1.39	1.26	1.28	1.40	1.28	1.29	1.32	1.43	1.21
	DATE	_	2	က	4	2	9		8	O	10	1	12	13	14	15	16	17	18	19	20	21	22	23	24	25	26	27	28	29	30		MAX.	MIN.

Alan E. Stark, Coordinating Engineer Illinois ROINC # 84789479

60 of 158







WATER SALES ANALYSIS

01-May-92 TO 30-Nov-22

PER DAY AVERAGE

78,218,138

	SALES TO	PURCHASES FROM	GALLONS	BILLINGS	BILLINGS	DOCUMENTED	DOCUMENTED COMMISSION	TOTAL ACCOUNTED	DWC OPER. &	
	CUSTOMERS	CHICAGO	BILLED	TO	FROM	COMMISSION	WATER USE	FOR	MAINT.	CHGO
MONTH	(GALLONS)	(GALLONS)	%	CUSTOMERS	CHICAGO	WATER USE (2)	%	%	RATE (3)	RATE
May-19	2,081,843,000	2,147,990,870	96.92%	\$10,346,759.71	\$8,469,528.00	6,561,100	0.31%	97.23%	\$4.97	\$3.943
Jun-19	2,176,802,000	2,246,817,638	96.88%	\$10,818,705.94	\$8,931,100.11	434,900	0.02%	96.90%		\$3.975
Jul-19	2,639,452,000	2,714,539,721	97.23%	\$13,118,076.44	\$10,790,295.39	649,900	0.02%	97.26%	\$4.97	\$3.975
Aug-19	2,649,696,000	2,735,242,272	96.87%	\$13,168,989.12	\$10,872,588.03	638,420	0.02%	96.90%	\$4.97	\$3.975
Sep-19	2,206,442,000	2,264,715,472	97.43%	\$10,966,016.74	\$9,002,244.00	617,581	0.03%	97.45%	\$4.97	\$3.975
Oct-19	2,016,445,000	2,084,749,872	96.72%	\$10,021,731.65	\$8,286,880.74	1,204,331	0.06%	96.78%	\$4.97	\$3.975
Nov-19	1,915,266,000	1,976,465,358	96.90%	\$9,518,872.02	\$7,856,449.80	8,679,153	0.44%	97.34%	\$4.97	\$3.975
Dec-19	1,990,807,000	2,061,549,253	96.57%	\$9,894,310.79	\$8,194,658.28	4,646,824	0.23%	96.79%	\$4.97	\$3.975
Jan-20	1,982,608,000	2,040,353,072	97.17%	\$9,853,561.76	\$8,110,403.46	789,652	0.04%	97.21%	\$4.97	\$3.975
Feb-20	1,871,298,000	1,913,980,302	97.77%	\$9,300,351.06	\$7,608,055.65	978,927	0.05%	97.82%	\$4.97	\$3.975
Mar-20	1,957,293,000	2,014,856,325	97.14%	\$9,727,746.21	\$8,009,053.89	697,896	0.03%	97.18%	\$4.97	\$3.975
Apr-20	1,863,825,000	1,911,777,366	97.49%	\$9,263,210.25	\$7,599,315.03	271,200	0.01%	97.51%	\$4.97	\$3.975
May-20	2,084,924,000	2,141,838,951	97.34%	\$10,362,072.28	\$8,513,809.83	376,100	0.02%	97.36%	\$4.97	\$3.975
Jun-20	2,522,634,000	2,596,146,493	97.17%	\$12,537,490.98	\$10,571,508.52	731,078	0.03%	97.20%	\$4.97	\$4.072
Jul-20	2,782,507,000	2,872,440,835	96.87%	\$13,829,059.79	\$11,696,579.08	647,000	0.02%	96.89%	\$4.97	\$4.072
Aug-20	3,078,522,000	3,180,137,701	96.80%	\$15,300,254.34	\$12,949,520.72	3,694,350	0.12%	96.92%	\$4.97	\$4.072
Sep-20	2,427,570,000	2,510,646,051	96.69%	\$12,065,022.90	\$10,223,350.72	1,148,848	0.05%	96.74%	\$4.97	\$4.072
Oct-20	2,143,671,000	2,203,255,879	97.30%	\$10,654,044.87	\$8,971,657.94	748,000	0.03%	97.33%	\$4.97	\$4.072
Nov-20	1,897,985,000	1,957,960,123	96.94%	\$9,432,985.45	\$7,972,813.62	200,026	0.01%	96.95%	\$4.97	\$4.072
Dec-20	1,955,711,000	2,027,160,874	96.48%	\$9,719,883.67	\$8,254,599.08	348,955	0.02%	96.49%	\$4.97	\$4.072
Jan-21	1,988,344,000	2,040,857,402	97.43%	\$9,882,069.68	\$8,310,371.34	205,828	0.01%	97.44%	\$4.97	\$4.072
Feb-21	1,915,366,000	1,971,858,620	97.14%	\$9,519,369.02	\$8,029,408.30	290,224	0.01%	97.15%	\$4.97	\$4.072
Mar-21	1,986,888,000	2,055,661,022	96.65%	\$9,874,833.36	\$8,370,651.68	512,237	0.02%	96.68%	\$4.97	\$4.072
Apr-21	1,959,759,000	2,010,756,459	97.46%	\$9,740,002.23	\$8,187,800.30	1,013,926	0.05%	97.51%	\$4.97	\$4.072
May-21	2,331,364,000	2,401,447,849	97.08%	\$11,586,879.08	\$9,778,695.64	1,625,835	0.07%	97.15%	\$4.97	\$4.072
Jun-21	2,646,312,000	2,727,518,236	97.02%	\$13,152,170.64	\$11,226,465.06	872,815	0.03%	97.05%	\$4.97	\$4.116
Jul-21	2,661,520,000	2,750,318,994	96.77%	\$13,227,754.40	\$11,320,312.98	772,815	0.03%	96.80%	\$4.97	\$4.116
Aug-21	2,736,795,000	2,818,422,046	97.10%	\$13,601,871.15	\$11,600,625.14	458,555	0.02%	97.12%	\$4.97	\$4.116
Sep-21	2,616,212,000	2,698,022,374	96.97%	\$13,002,573.64	\$11,105,060.09	1,237,080	0.05%	97.01%	\$4.97	\$4.116
Oct-21	2,128,141,000	2,179,013,387	97.67%	\$10,576,860.77	\$8,968,819.10	396,147	0.02%	97.68%	\$4.97	\$4.116
Nov-21	1,896,311,000	1,961,815,221	96.66%	\$9,424,665.67	\$8,074,831.45	462,613	0.02%	96.68%	\$4.97	\$4.116
Dec-21	1,950,793,000	2,010,917,641	97.01%	\$9,695,441.21	\$8,276,937.01	382,031	0.02%	97.03%	\$4.97	\$4.116
Jan-22	2,046,043,000	2,110,214,643	96.96%	\$10,168,833.71	\$8,685,674.26	621,078	0.03%	96.99%	\$4.97	\$4.116
Feb-22	1,879,376,000	1,935,513,559	97.10%	\$9,340,498.72	\$7,966,573.81	247,750	0.01%	97.11%	\$4.97	\$4.116
Mar-22	1,990,472,000	2,061,912,643	96.54%	\$9,892,645.84	\$8,486,832.44	459,838	0.02%	96.56%	\$4.97	\$4.116
Apr-22	1,935,992,000	1,981,414,298	97.71%	\$9,621,880.24	\$8,155,501.25	285,652	0.01%	97.72%	\$4.97	\$4.116
May-22	2,276,513,000	2,344,221,635	97.11%	\$11,792,337.34	\$9,648,816.25	5,698,667	0.24%	97.35%	\$5.18	\$4.116
Jun-22	2,682,480,000	2,772,533,130	96.75%	\$13,895,246.40	\$11,982,888.19	690,925	0.02%	96.78%	\$5.18	\$4.322
Jul-22	2,804,661,000	2,892,532,635	96.96%	\$14,528,143.98	\$12,501,526.05	883,858	0.03%	96.99%	\$5.18	\$4.322
Aug-22	2,688,224,000	2,772,533,130	96.96%	\$13,925,000.32	\$11,982,888.19	906,806	0.03%	96.99%	\$5.18	\$4.322
Sep-22	2,415,535,000	2,474,643,822	97.61%	\$12,512,471.30	\$10,695,410.60	1,021,063	0.04%	97.65%		\$4.322
Oct-22	2,153,410,000	2,220,050,683	97.00%	\$11,154,663.80	\$9,595,059.05	2,891,786	0.13%	97.13%		\$4.322
Nov-22	1,919,552,000	1,979,550,491	96.97%	\$9,943,279.36	\$8,555,617.22	1,008,092	0.05%	97.02%	\$5.18	\$4.322
TOTALS (1)	873,774,816,798 ======	899,058,302,170 ========	97.19%	\$2,091,338,671.69 =======	\$1,851,764,123.50 ========	859,496,836 ======	0.10%	97.28%	\$2.39	\$2.060
			STING AND (	CONSTRUCTION PROJE	ECT USAGE					
Nov-21	17,016,655,000	17,536,558,107	97.04%	84,572,775	72,074,809				\$4.97	\$4.110
Nov-22	16.940.375.000	17,350,356,107	97.05%	87.751.143	74.962.206				\$5.18	\$4.110

YTD							
Nov-21	17,016,655,000	17,536,558,107	97.04%	84,572,775	72,074,809	\$4.97	\$4.110
Nov-22	16,940,375,000	17,456,065,526	97.05%	87,751,143	74,962,206	\$5.18	\$4.294
	(76,280,000)	(80,492,581)		\$3,178,367	\$2,887,396		
	-0.4%	-0.5%		3.8%	4.0%		
Month							
Nov-21	1,896,311,000	1,961,815,221	96.66%	9,424,666	8,074,831	\$4.97	\$4.116
Nov-22	1,919,552,000	1,979,550,491	96.97%	9,943,279	8,555,617	\$5.18	\$4.322
	23,241,000	17,735,270		\$518,614	\$480,786		
	1.2%	0.9%		5.5%	6.0%		
Nov>Oct	(233,858,000)	(240,500,192)		(1,211,384)	(1,039,442)		



### MEMORANDUM

**To:** Paul May – General Manager

**From:** Chris Bostick – Manager of Water Operations

Mike Weed – Operations Supervisor Dariusz Panaszek – Pipeline Supervisor Jessica Haney – Coordinating Engineer

Alan Stark – Instrumentation/Remote Facilities Supervisor

Denis Cuvalo - Coordinating Engineer

**Date:** 1/12/2023

**Subject:** Status of Operations and Construction

### **Operations Overview**

The Commission's sales for the month of December 2022 were a total of 2.08 billion gallons. This represents an average daily demand of 67.7 million gallons per day (MGD), which is higher than the December 2021 average day demand of 63.4 MGD. The maximum day demand was 76.7 MGD recorded on December 27, 2022, which is higher than the December 2021 maximum day demand of 69.0 MGD. The minimum day flow was 60.1 MGD.

The Commission's recorded total precipitation for the month of December 2022 was 2.17 inches compared to 2.30 inches for December 2021. The level of Lake Michigan for December 2022 is 578.97 (Feet IGLD 1985) compared to 579.69 (Feet IGLD 1985) for December 2021.

### **Maintenance and Repair**

Resolution R-1-23 appears on the agenda authorizing the General Manager to Enter into an Agreement with TK Elevator through Omnia Partners Public Sector Purchasing Cooperative Contract. The proposed work includes necessary upgrades to the 30-year-old elevator to comply with current Elevator, Life and Safety Codes at a not-to-exceed cost of \$145,000.00.

The DuPage Pump Station's High Lift Pump (HLP) and Motor rehabilitation program includes inspecting, cleaning, and repairing to one pump and motor assembly per year. The DuPage Pump System has a total of nine (9) High Lift Pumps and Motor assemblies. HLP #9 and Motor #9 were removed and sent to Midwest Service Center for cleaning and performing electromechanical checks and provision of a status report

**DuPage Water Commission** 

600 E. Butterfield Road, Elmhurst, IL 60126-4642 | (630) 834-0100

| **1** of 4 |

including documentation of necessary repairs. The cleaning and inspection services are underway with a full report expected in the upcoming weeks.

### **Studies and Reports**

Raftelis, Inc. continues development of the Cost-of-Service Study in advance of contract negotiations with the City of Chicago regarding the Water Purchase and Sale Agreement. The City of Chicago has issued a partial response to the first round of questions generated by Raftelis. Staff has met with Raftelis to issue a following series of questions and data requests.

Carollo Engineers continues to investigate and report on various potential alternate sources of Lake Water for the Commission. The draft report is expected 1<sup>st</sup> quarter of 2023.

Burns & McDonnell Engineering Co. continues work on Task Order No. 01 to review and validate the DuPage Water Commission's Meter Testing Program and to support Commission Customer's annual LMO-2 IDNR water audit submittals. A draft report has been received and comments have been prepared by staff. The final document should be completed in the 1<sup>st</sup> Quarter of 2023.

### <u>Pipeline Maintenance and Construction Overview</u>

Pipeline staff is performing annual valve exercising program.

Pipeline staff is inspecting and performing maintenance work on Cathodic Protection Test Stations.

Pipeline Staff and DeLasCasas CP, LLC. Is performing testing on the galvanic cathodic protection system on Inner-Belt Transmission Water Main.

Pipeline, Operations, and Instrumentation Staff assisted Action Automation to repair 84-inch Motor Operated Valve at the DuPage Pump Station.

### **Instrumentation / Remote Facilities Overview**

Instrumentation / Remote Facilities staff continues with routine inspections, preventative maintenance, corrective work, equipment replacements, new installations, and calibrations.

The annual meter test program has been completed with performing Customer witness testing and calibration of all billing meters. The testing program resulted in no meter errors and also no meters tested outside of the standard deviation of  $\pm$ 2%.

### **Information Technology**

The SCADA Replacement Project (Contract PSD-9/22) is ongoing. Resolution R-2-23 appears on the agenda as Change Order No. 2 for necessary modifications to the Work at a net cost reduction of \$368,710.08, decreasing the Contract Value by 2.23% to \$16,104,422.92. In addition, the Control Room remodeling will commence in the upcoming weeks. The project workshops have continued to progress on the SCADA

| **2** of 4 |

system graphics design, network design, programming development, reporting development, security upgrades, alarm prioritization, and specific control strategies.

### **Capital Improvement Program**

The Pumping Station Drainage Improvement project is underway. The contractor, Benchmark Co., is excavating around a 72-inch diameter water main. Pipeline and Engineering Staff is monitoring work for compliance with the project documents and quality assurance.

Contract PSD-11/22, Influent, Effluent, and 72" Meter Buildings Coatings Rehabilitation Contract with G.P. Maintenance Services, Inc. is underway. The work includes abrasive blasting and apply insulated coatings to the pipelines as well as rehabilitation of steel support structures. The Contractor is submitting shop drawings and project schedules.

The DPPS Emergency Generation System Modifications (Contract PSD-10/22) project is ongoing. Excavation work is complete, concrete footings are being poured and under-slab electric conduits are being placed prior to pouring the top concrete slab. The Completion Date, expected by January 2024, remains as is for the time being.

Caterpillar/Altorfer Power Systems and Staff and the Engineers continue working through the submittal documents for the Generator Controls Update Project.

Schneider Electric, the Building Automation System (BAS) upgrade Contractor commenced work with the installation of the upgraded network cabling. This project consists of updating HVAC and Lighting Controls in the Pump Station and Generator Facilities.

Resolution R-4-23 appears on the agenda authorizing the General Manager to Enter into an Agreement with Johnson Controls through Omnia Partners Public Sector Purchasing Cooperative Contract. The proposed work includes replacement of two (2) roof-top chillers and appurtenances which have exceeded their useful lives. The request is at a not-to-exceed cost of \$250,000.00.

Resolution R-5-23 appears on the agenda requesting suspension the Commission's Purchasing Procedures and Authorizing the General Manager to purchase Residual Chlorine Analyzers from a Sole Source manufacturer and at a cost not to exceed \$100,000 over two fiscal years, 22/23 and 23/24.

### January 2023 Commission Agenda Items:

**Resolution No. R-1-23:** A Resolution Approving and Authorizing the General Manager to Enter into an Agreement with TK Elevator through Omnia Partners Public Sector Purchasing Cooperative Contract #R200502 (TK Elevator – Not-To-Exceed \$145,000.00)

**Resolution No. R-2-23:** A Resolution Approving and Ratifying Certain Change Orders to a Contract for the SCADA Replacement Project (Contract PSD-9/21) (Baxter & Woodman/Boller Construction, LLC – Reduction in Contract Price by \$368,710.08)

| **3** of 4 |

**Resolution No. R-4-23:** A Resolution Approving and Authorizing the General Manager to Enter into an Agreement with Johnson Controls through Omnia Partners Public Sector Purchasing Cooperative Contract #R200402 (Johnson Controls – Not-To-Exceed \$250,000.00)

**Resolution No. R-5-23:** A Resolution Requesting Suspension of Purchasing Procedures and Authorizing the General Manager to Purchase Residual Chlorine Analyzers from a Sole Source Manufacturer (Hach Chemical Co. – NTE \$100,000)

### **Attachments**

- 1. DuPage Laboratory Bench Sheets for December 2022
- 2. Water Sales Analysis 01-May-2018 to 31-December-2022
- 3. DuPage Water Commission Chart Sales vs. Historical Average
- 4. DuPage Water Commission Chart Sales vs. Allocation

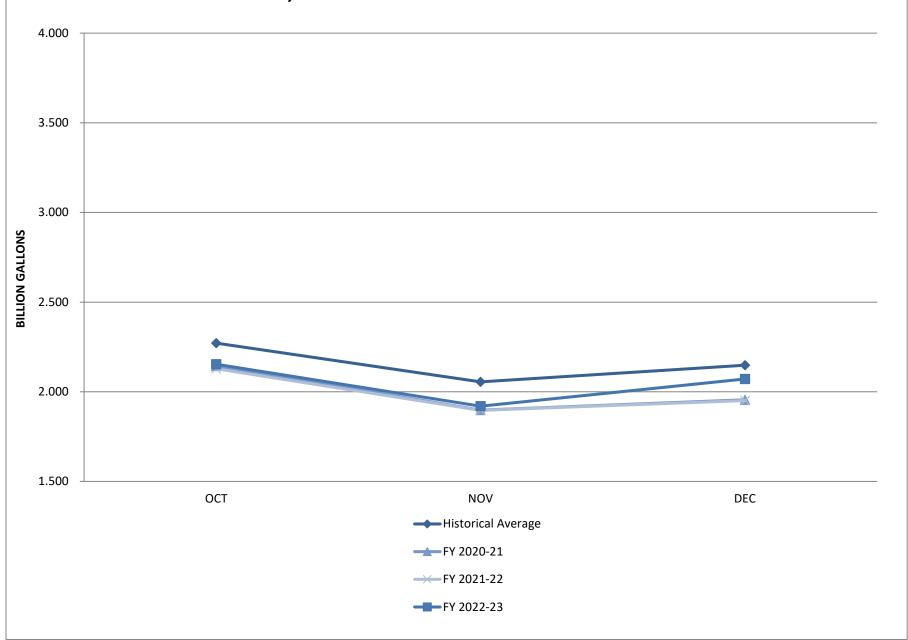
# DUPAGE WATER COMMISSION PWS FACILITY ID# - IL435400 MONTHLY OPERATIONS REPORT DUPAGE WATER COMMISSION LABORATORY BENCH SHEET RESULTS DECEMBER 2022

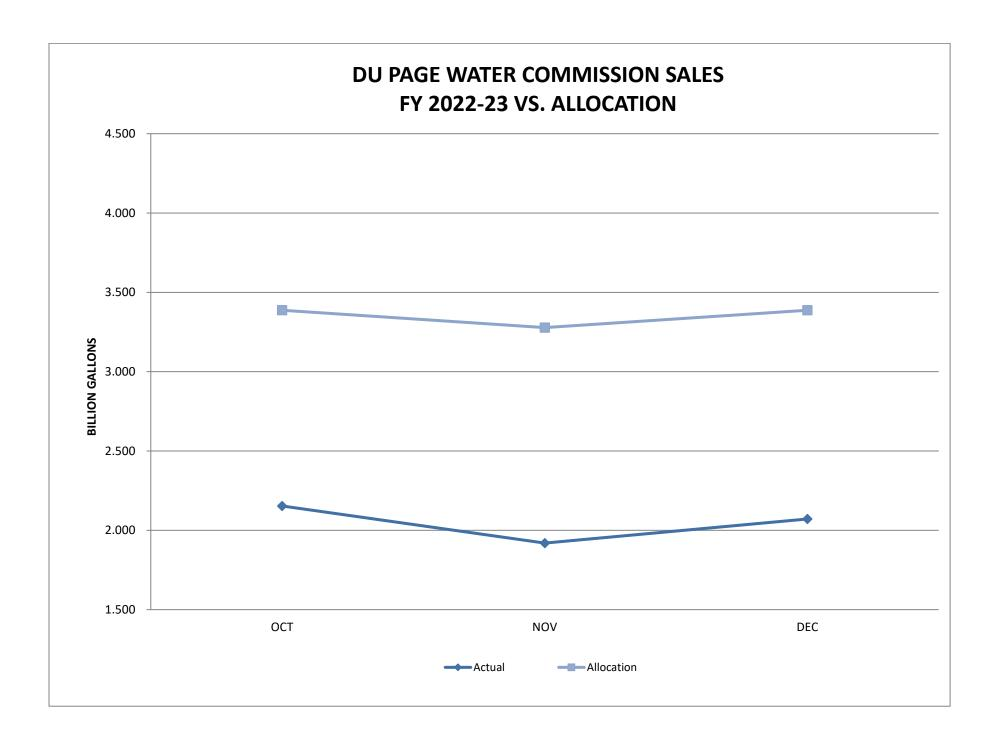
TSV IANA	INT.	BM	BM	AM	AM	BM	ВМ	AM	AM	AM	AM	ВМ	BM	RC	BM	BM	ВМ	ð	KD	BM	ВМ	ΚD	χO	ð	RC	RC	ΚD	ΚD	RC	RC	RC	RC			
	P.A.C. (LBS/MG)	0	0	0	0	0	0	0	0	0	0	0	0	0	0 ~	0	0	0	0	0	0	0	0	0	0	0	0	0	0	0	0	0	0	0	0
	O-PO4 (mg/L)		0.62	09.0	0.59	0.59	0.60	0.57	0.54	0.55	0.58	0.56	0.58	0.55	0.56	0.61	0.61	0.66	0.67	0.60	0.58	0.56	0.62	0.61	0.50	0.53	0.61	0.60	0.53	0.55	0.54	0.52	0.58	0.67	0.50
ARGE	Fluoride (mg/L)	6.0	6.0	6.0	6.0	6.0	6.0	0.8	6.0	6.0	6.0	6.0	6.0	6.0	6.0	6:0	0.0	0.8	0.7	0.8	0.8	0.8	0.8	0.8	0.9	0.8	0.8	0.7	0.8	0.8	0.8	0.8	9.0	0.9	0.7
DUPAGE P.S. DISCHARGE	Hd	7.4	7.5	7.4	7.4	7.5	7.5	7.4	7.4	7.4	7.4	7.5	7.5	7.4	7.5	7.5	7.4	7.4	7.4	7.5	7.5	7.4	7.4	7.4	7.5	7.5	7.5	7.5	7.4	7.4	7.5	7.5	7.4	7.5	7.4
JPAGE P	TEMP (°F)	53	53	52	51	52	53	51	51	20	20	54	53	21	53	52	53	22	55	22	20	46	48	47	47	54	48	47	49	48	49	20	51	55	46
DI	TURBIDITY (ntu)	80.0	0.08	0.10	60.0	0.08	0.08	60.0	0.09	0.10	0.10	0.09	0.08	0.08	0.08	0.08	0.08	0.07	0.09	0.08	0.08	0.08	0.08	0.09	0.09	0.09	0.09	0.08	0.09	0.09	0.09	0.08	60'0	0.10	0.07
	FREE CI2 (mg/L)	1.27	1.24	1.28	1.30	1.21	1.35	1.39	1.35	1.36	1.39	1.31	1.30	1.44	1,41	1.35	1.39	1.34	1.28	1.39	1.40	1.29	1.31	1.25	1.34	1.37	1.35	1.33	1.28	1.37	1.38	1.40	1.34	1.44	1.21
PPLY	O-PO4 (mg/L)	0.59	0.61	0.61	0.62	0.59	0.57	0.59	0.58	0.57	0.60	0.61	0.57	0.62	0.62	0.58	0.57	0.60	0.61	0.60	0.58	0.56	0.58	0.59	0.55	0.62	0.63	0.57	0.61	0.55	0.55	0.53	0.59	0.63	0.53
TON P.S. SUPPLY	TURBIDITY (mtu)	0.08	60.0	0.10	0.09	0.07	0.09	0.09	60.0	0.09	0.10	0.10	0.09	60:0	0.10		0.08	90.0	0.07	0.08	0.07	0.09	0.10	60.0	0.07	0.08	0.08	60:0	0.08	60.0	0.09	0.08	60'0	0.10	90.0
LEXING	FREE CI2 (mg/L)	1.41	1.22	1.37	1.39	1,44	1.35	1.38	1.40	1.37	1.42	1.27	1.43	1.24	1.46	1.47	1.42	1.35	1.50	1.35	1.37	1.37	1.31	1.30	1.48	1.46	1.40	1.46	1.42	1.49	1.29	1.39	1.39	1.50	1.22
	DATE	7	2	3	4	5	9	7	8	6	10	11	12	13	14	15	, 16	17	18	19	20	21	22	23	24	25	<b>5</b> 0	27	28	79	30		AVG.	MAX.	Ž Z

Alan E. Stark, Coordinating Engineer Illinois ROINC # 84789479

68 of 158







WATER SALES ANALYSIS 01-May-9

01-May-92 TO

31-Dec-22 78.186.568

PER DAY AVERAGE

DOCUMENTED TOTAL DWC SALES TO PURCHASES FROM GALLONS BILLINGS BILLINGS DOCUMENTED COMMISSION ACCOUNTED OPER. & CUSTOMERS CHICAGO BILLED TO FROM COMMISSION WATER USE FOR MAINT. CHGO MONTH (GALLONS) (GALLONS) CUSTOMERS CHICAGO WATER USE (2) % RATE (3) RATE May-19 2.081.843.000 2.147.990.870 96.92% \$10.346.759.71 \$8,469,528,00 6.561.100 0.31% 97.23% \$4.97 \$3.943 2,176,802,000 2,246,817,638 \$10,818,705.94 434,900 0.02% 96.90% \$3.975 Jun-19 96.88% \$8,931,100.11 \$4.97 2,639,452,000 2,714,539,721 97.23% \$13,118,076.44 \$10,790,295.39 649,900 0.02% 97.26% \$3.975 Jul-19 \$4.97 Aug-19 2,649,696,000 2,735,242,272 96.87% \$13,168,989.12 \$10,872,588.03 638,420 0.02% 96.90% \$4.97 \$3.975 Sep-19 2.206.442.000 2.264.715.472 97.43% \$10.966.016.74 \$9.002.244.00 617.581 0.03% 97.45% \$4.97 \$3.975 Oct-19 2.016.445.000 2.084.749.872 96.72% \$10.021.731.65 \$8,286,880,74 1,204,331 0.06% 96.78% \$4 97 \$3 975 Nov-19 1.915.266.000 1,976,465,358 96.90% \$9.518.872.02 \$7.856.449.80 8,679,153 0.44% 97.34% \$4.97 \$3.975 Dec-19 1.990.807.000 2 061 549 253 96.57% \$9 894 310 79 \$8 194 658 28 4 646 824 0.23% 96 79% \$4 97 \$3 975 Jan-20 1.982.608.000 2.040.353.072 97 17% \$9.853.561.76 \$8 110 403 46 789.652 0.04% 97.21% \$4 97 \$3 975 Feb-20 1.871.298.000 1.913.980.302 97.77% \$9.300.351.06 \$7,608,055,65 978.927 0.05% 97.82% \$4.97 \$3.975 97 14% \$8,009,053,89 697 896 0.03% 97 18% \$4 97 Mar-20 1 957 293 000 2 014 856 325 \$9 727 746 21 \$3,975 1.863.825.000 1.911.777.366 97.49% \$9.263.210.25 \$7,599,315,03 271.200 0.01% 97.51% Apr-20 \$4.97 \$3.975 376.100 0.02% 97.36% May-20 2.084.924.000 2.141.838.951 97.34% \$10.362.072.28 \$8.513.809.83 \$4.97 \$3.975 Jun-20 2.522.634.000 2.596.146.493 97.17% \$12.537.490.98 \$10.571.508.52 731.078 0.03% 97.20% \$4.97 \$4.072 2,782,507,000 2,872,440,835 \$13,829,059.79 \$11,696,579.08 647,000 0.02% 96.89% \$4.072 Jul-20 96.87% \$4.97 3,078,522,000 3,180,137,701 96.80% \$15,300,254.34 \$12,949,520.72 3,694,350 0.12% 96.92% \$4.97 \$4.072 Aug-20 Sep-20 2,427,570,000 2,510,646,051 96.69% \$12,065,022.90 \$10,223,350.72 1,148,848 0.05% 96.74% \$4.97 \$4.072 Oct-20 2,143,671,000 2,203,255,879 97.30% \$10,654,044.87 \$8,971,657.94 748,000 0.03% 97.33% \$4.97 \$4.072 Nov-20 1.897.985.000 1.957.960.123 96.94% \$9,432,985,45 \$7.972.813.62 200,026 0.01% 96.95% \$4.97 \$4.072 Dec-20 1.955.711.000 2.027.160.874 96.48% \$9.719.883.67 \$8,254,599,08 348.955 0.02% 96.49% \$4.97 \$4.072 2,040,857,402 97.43% 205,828 97.44% Jan-21 1,988,344,000 \$9,882,069.68 \$8,310,371.34 0.01% \$4.97 \$4.072 1,915,366,000 1,971,858,620 97.14% \$9,519,369.02 0.01% 97.15% \$4.072 Feb-21 \$8.029.408.30 290.224 \$4.97 1,986,888,000 2,055,661,022 96.65% \$9,874,833.36 \$8,370,651.68 512,237 0.02% 96.68% \$4.072 Mar-21 \$4.97 Apr-21 1.959.759.000 2.010.756.459 97.46% \$9.740.002.23 \$8,187,800,30 1.013.926 0.05% 97.51% \$4.97 \$4.072 May-21 2,331,364,000 2,401,447,849 97.08% \$11,586,879.08 \$9,778,695.64 1,625,835 0.07% 97.15% \$4.97 \$4.072 Jun-21 2.646.312.000 2.727.518.236 97 02% \$13,152,170,64 \$11,226,465,06 872.815 0.03% 97.05% \$4 97 \$4,116 Jul-21 2,661,520,000 2,750,318,994 96.77% \$13,227,754.40 \$11,320,312.98 772,815 0.03% 96.80% \$4.97 \$4.116 Aug-21 2.736.795.000 2.818.422.046 97 10% \$13 601 871 15 \$11 600 625 14 458.555 0.02% 97 12% \$4 97 \$4 116 1,237,080 Sep-21 2.616.212.000 2 698 022 374 96 97% \$13 002 573 64 \$11 105 060 09 0.05% 97 01% \$4.97 \$4 116 Oct-21 2.128.141.000 2.179.013.387 97.67% \$10.576.860.77 \$8.968.819.10 396.147 0.02% 97.68% \$4.97 \$4.116 96 66% 462 613 0.02% Nov-21 1 896 311 000 1 961 815 221 \$9 424 665 67 \$8 074 831 45 96 68% \$4.97 \$4 116 97.01% 382.031 0.02% Dec-21 1.950.793.000 2.010.917.641 \$9.695.441.21 \$8,276,937,01 97.03% \$4.97 \$4.116 621 078 2 046 043 000 2 110 214 643 96 96% \$10 168 833 71 \$8 685 674 26 0.03% 96 99% .lan-22 \$4.97 \$4 116 1.879.376.000 1.935.513.559 \$9.340.498.72 \$7.966.573.81 247.750 0.01% 97.11% \$4,116 Feb-22 97.10% \$4.97 459,838 Mar-22 1.990.472.000 2.061.912.643 96.54% \$9.892.645.84 \$8,486,832,44 0.02% 96.56% \$4.97 \$4.116 1,935,992,000 1.981.414.298 97.71% \$9.621.880.24 \$8,155,501,25 285.652 0.01% 97.72% Apr-22 \$4.97 \$4.116 2,276,513,000 2,344,221,635 97 11% \$11,792,337.34 \$9,648,816.25 5,698,667 0.24% 97.35% May-22 \$5.18 \$4,116 Jun-22 2.682.480.000 2.772.533.130 96.75% \$13.895.246.40 \$11.982.888.19 690,925 0.02% 96.78% \$5.18 \$4.322 Jul-22 2.804.661.000 2.892.532.635 96.96% \$14.528.143.98 \$12.501.526.05 883.858 0.03% 96.99% \$5.18 \$4.322 Aug-22 2.688.224.000 2.772.533.130 96.96% \$13.925.000.32 \$11.982.888.19 906,806 0.03% 96.99% \$5.18 \$4.322 Sep-22 2,415,535,000 2,474,643,822 97.61% \$12,512,471.30 \$10,695,410.60 1,021,063 0.04% 97.65% \$5.18 \$4.322 2,220,050,683 97.00% \$9,595,059.05 2,891,786 97.13% \$4.322 Oct-22 2.153.410.000 \$11.154.663.80 0.13% \$5.18 \$4.322 Nov-22 1,919,552,000 1,979,550,491 96.97% \$9,943,279.36 \$8,555,617.22 1,008,092 0.05% 97.02% \$5.18 2,071,113,000 2,123,449,660 97.54% \$10,728,365.34 \$9,177,549.43 552,389 0.03% 97.56% \$4.322 Dec-22 \$5.18

TOTALS (1) 875.845.929.798

97.19%

\$2.102.067.037.03

901.181.751.830

<sup>(3) -</sup> DOES NOT INCLUDE FIXED COST PAYMENTS

YTD							
Dec-21	18,967,448,000	19,547,475,748	97.03%	94,268,217	80,351,746	\$4.97	\$4.111
Dec-22	19,011,488,000	19,579,515,186	97.10%	98,479,508	84,139,755	\$5.18	\$4.297
	44,040,000	32,039,438		\$4,211,291	\$3,788,009		
	0.2%	0.2%		4.5%	4.7%		
Month							
Dec-21	1,950,793,000	2,010,917,641	97.01%	9,695,441	8,276,937	\$4.97	\$4.116
Dec-22	2,071,113,000	2,123,449,660	97.54%	10,728,365	9,177,549	\$5.18	\$4.322
	120,320,000	112,532,019		\$1,032,924	\$900,612		
	6.2%	5.6%		10.7%	10.9%		
Dec>Nov	151,561,000	143,899,169		785,086	621,932		

\$1.860.941.672.93

860.049.225

0.10%

97.28%

\$2.40

\$2.065

<sup>(1) -</sup> SINCE MAY 1, 1992

<sup>(2) -</sup> REPRESENTS DU PAGE PUMP STATION. METER TESTING AND CONSTRUCTION PROJECT USAGE



Resolution #: R-3-23

Account: 01-60-629000, \$54,298.80

**Approvals:** Author/Manager/Finance/Admin

DC PDM CAP PDM

# REQUEST FOR BOARD ACTION

**Date:** 1/6/2023

**Description:** A Resolution Suspending the Purchasing Procedures and Authorizing the

Execution of a Consulting Agreement with ITSavvy LLC for IT Network

**Managed Services** 

**Agenda Section:** Administration Committee

**Originating Department:** Administration

Resolution No. R-3-23 would approve a Consulting and Network Management Service Agreement with ITSavvy LLC for Information Technology (IT) Managed and Consulting Services in connection with the Commission Servers, Firewall, Switches, SAN, Backup System & Cloud Storage, Wireless Network, Cyber Security, and other IT projects that may arise.

The Commission relies heavily on technology to operate in the most efficient manner. The Commission's Information Technology needs continue to grow, and with current cyber security concerns, it is imperative to have subject matter experts available to assist staff. The Commission has utilized IT consulting services to provide both remote monitoring and on-call service to allow the Commission to continue operating at the highest level of efficiency and security.

The Commission has maintained a consulting agreement with IT Savvy LLC for the past six years. Commission staff periodically meet with other vendors that offer similar support and feel that ITSavvy LLC is providing a valuable service that matches or exceeds other vendors in the market. ITSavvy has performed well in supporting our IT Department in the maintenance and advancement of the network environment.

Commission staff recommends the renewal of ITSavvy's managed services for an additional year and the execution of a one-year agreement with IT Savvy LLC in the amount of \$4,524.90 per month or \$54,298.80 annually for Consulting and Network Management Services.

### **Recommended Motion:**

To Adopt Resolution R-3-23

#### **DUPAGE WATER COMMISSION**

#### **RESOLUTION NO. R-3-23**

# A RESOLUTION SUSPENDING THE PURCHASING PROCEDURES AND AUTHORIZING THE EXECUTION OF A CONSULTING AGREEMENT WITH ITSAVVY, LLC. FOR CONSULTING SERVICES

WHEREAS, the Commission was formed and exists pursuant to the Water Commission Act of 1985, 70 ILCS 3720/0.01 et seq., and Division 135 of Article 11 of the Illinois Municipal Code, 65 ILCS 5/11-135-1 et seq., for the purpose of securing an adequate source and supply of water for its customers; and

WHEREAS, the Commission desires to obtain monthly management services and from time to time additional IT project work, and ITSavvy, LLC, an Illinois limited Liability Corporation ("Consultant"), desires to provide monthly IT management services and from time to time additional IT project work in connection with the Commission's information technology systems; and

WHEREAS, for ease of administration, the Commission and Consultant desire to enter into a consulting agreement setting forth the terms and conditions pursuant to which the Commission will obtain monthly management services and from time to time additional IT project work, and the Consultant will provide monthly management services and from time to time additional IT project work to be approved by the Commission and Consultant; and

WHEREAS, the Commission further desires to obtain under the consulting agreement, and Consultant further desires to provide under the consulting agreement, consulting services in connection with information technology systems;

NOW, THEREFORE, BE IT RESOLVED by the Board of Commissioners of the DuPage Water Commission as follows:

SECTION ONE: The foregoing recitals are hereby incorporated herein and made a part hereof as

findings of the Board of Commissioners of the DuPage Water Commission.

SECTION TWO: A Consulting Agreement between the DuPage Water Commission and ITSavvy, LLC.

for Consulting Services, in substantially the form attached hereto and by this reference incorporated herein

and made a part hereof as Exhibit 1, with such modifications as may be required or approved by the General

Manager of the Commission, shall be and it hereby is approved. The General Manager shall be and hereby

is authorized and directed to execute the Consulting agreement in substantially the form attached hereto

as Exhibit 1 with such modifications as may be required or approved by the General Manager; provided,

however, that the Consulting Agreement shall not be so executed on behalf of the Commission unless and

until the General Manager shall have been presented with copies of the Consulting Agreement by ITSavvy,

LLC.

SECTION THREE: This Resolution shall be in full force and effect from and after its adoption.

		1			1
		Aye	Nay	Absent	Abstain
	Bouckaert, D.				
	Broda, J.				
	Fennell, J.				
	Gans, R.				
	Healy, J.				
	Novotny, D.				
	Pruyn, J.				
	Rush, K.				
	Russo, D.				
	Saverino, F.				
	Suess, P.				
	Van Vooren, D.				
	Zay, J.				
	ADOPTED THIS	DAY OF			, 2023.
			 Jar	mes Zay, Cha	irman
ATTEST:					
Danna Mundal	l, Clerk				

Board/Resolutions/2023/R-3-23.docx

| **4** of 5 |

#### EXHIBIT 1

#### DELETE PAGE IF NO ATTACHMENT



# savvyGuard Renewal Contract

Managed Services Renewal – 12 month Contract

#### **Presented to**

**DuPage Water Commission** 

Sanghyo Kim

**Network Administrator** 

kim@dpwc.org

630.834.0100

#### **Presented by**

ITsavvy

Jim Mundall

Senior Client Executive

jmundall@ITsavvy.com

630.396.6311

#### Date

January 6, 2023

#### Proposal #

98819

### Table of Contents

EXECUTIVE SUMMARY	3
SOLUTION OVERVIEW	
PROJECT MANAGEMENT PLAN	
INVESTMENT SUMMARY	
PROPOSAL ACCEPTANCE	
APPENDICES	12

#### **Confidentiality Statement**

The information contained in this document is for the exclusive use of the client specified above and may contain confidential, privileged and non-disclosable information. If the recipient of this report is not the client or addressee, such recipient is strictly prohibited from reading, photocopying, distributing or otherwise using this report or its contents in any way.



### **Executive Summary**

Information Technology is a crucial part of any business. DuPage Water Commission understands the challenges of monitoring and maintaining important IT infrastructure equipment. Keeping this infrastructure online, up to date and secure is critical to a continuous and efficient flow of processes.

ITsavvy is proposing renewing DuPage Water Commission savvyGuard contract, a flexible Managed Services offering to address the operational, and technological challenges of keeping its end users supported and updated. Moving these challenges to ITsavvy will ensure efficient device management and 100% availability. Partnering with ITsavvy significantly reduces the amount of time it takes from initial investigation of a problem to a resolution.

ITsavvy is a highly reliable Managed Services Provider that puts your infrastructure under expert care. ITsavvy's team of certified engineers monitor your network 24/7/365. Our Network Operations Center (NOC) leverages industry leading technology and expertise and provides several valuable benefits:

- Elimination of mundane support tasks freeing up resources to focus on higher-valued tasks
- Enhanced end user experience through reliable and comprehensive Help Desk Services
- Scalability and flexibility to meet future demands
- 24/7/365 availability
- Predictable monthly costs



### Solution Overview

ITsavvy recommends the following solution to provide the desired level of services:

savvyGuard NOC Managing and Monitoring Services

#### **Monitored Devices**

This proposal is based on information obtained from present contract with two changes that client requested below:

- 1. Removal of the Internet Link Monitoring Plus ISP Vendor Escalation line item
- 2. Reduce the quantity of Server monitoring from 18 to 12

savvyGuard NOC Services providing Network Monitoring & Remediation for the following:

1 x savvyGuard NOC Act Remote Monitor/Manage - Backup Application - Up to 5 Targets

35 x savvyGuard NOC Act Remote Monitor/Manage – Desktop

1 x savvyGuard NOC Act Remote Monitor/Manage - Closet Based Router

4 x savvyGuard NOC Act Remote Monitor/Manage - Storage - Each Controller

12 x savvyGuard NOC Act Remote Monitor/Manage – Server

5 x savvyGuard NOC Act Remote Monitor/Manage - Closet Based Switch

3 x savvyGuard NOC Act Remote/Manage - Virtual Host

18 x savvyGuard NOC Act Remote Monitor/Manage - Wireless Access Point

1 x savvyGuard NOC Act Remote Monitor/Manage - Firewall

34 x 3rd Party Application Updates Per Desktop

1 x Administrative Fee

savvyGuard Managed NOC Services

For monitoring, management and support of your organization's most critical assets, ITsavvy proposes to implement savvyGuard NOC Act 24x7 managed services for a term of 36 months.

savvyGuard NOC services provide continuous infrastructure monitoring using the most powerful Professional Services and Automation (PSA) and Remote Monitoring and Management (RMM) tools in the industry. savvyGuard's NOC Act provides full off-site managed services for round-the-clock monitoring and



management of a client's infrastructure. Our in-house, New York-based, vendor-certified technical support team will troubleshoot, remediate and report all issues and events, 24x7x365. savvyGuard's NOC personnel review incoming alerts and log files to quickly identify an issue and remediate a problem. If resolution is not possible, the problem will automatically be deployed to the Tier 3 support or ISP vendor for resolution. No action will be required on the client's part.

#### Solution Benefits

- Predictable Low Cost
- Scalability
- 24/7 Support
- Preventative, proactive approach to prevent common issues
- Proven Experts acting as partners for in-house IT team
- Minimized downtime with reduced impact from service interruptions

#### **Business Value Gained**

- Reduced Costs
- Reliable Budget
- Scalable and Flexible Platform
- Peace of Mind

#### **Integration Dependencies**

The following assumptions are to ensure optimal supportability of the IT environment

- All IT infrastructure to be under manufacturer support
- End-of-Life devices not part of the coverage and fall under "Best Effort" support only
- Windows Desktops are running the latest Operating Systems(currently Windows 10)
- ITsavvy will provide a phone number unique to Water Lilies Food, LLC for Help Desk services
- Onsite support is NOT part of this proposal and subject to further discussion about potential staff augmentation services

#### Additional Considerations

- Backup Management is based on existing N-able platform; Does not include restore testing
- Mobile Device assistance is not included in proposal.

#### **Client Engagement Team**



#### **DuPage Water Commission**

savvyGuard Renewal Contract

Managed Services Renewal – 12 month Contract

Client Executive (CE) – Manages the overall business relationship with the client, guides and manages the sales process of recommended solutions or product purchases to close and acts as the primary liaison between the client and ITsavvy. Works closely with the account's Client Technology Manager and Operations Management to ensure that technology management program is being followed, support engagements are being performed properly and on time and that client satisfaction is being met or exceeded. Attends Quarterly Business Reviews with the Client Technology Manager to facilitate client communications and strengthen business relationships.

vCIO – Serves as the client's virtual IT Director. Responsible for the supervision, management, and advisement of all technology at the client account. Matches business requirements to proper technologies, ensures that the client's network is continually supportable, secure, properly sized and designed. Works closely with the Client Executive to ensure proper client communications, executes Monthly Systems Assessments and Quarterly Business Reviews. Assigned as the primary technical resource to the managed services account. Serves as subject matter expert on client's networking, client/server and application environments. Performs or oversees required network administration. Serves as lead engineer on all implementation projects at assigned accounts. Works closely with the CE to ensure that the client's annual technology plan is executed and solutions are properly assessed, designed and implemented.



### Project Management Plan

In addition to the proposed technical solutions, ITsavvy provides detailed project management services with all client engagement activities. Project management activities will include a pro-active communications plan, a dedicated Project Manager to manage and monitor the schedule and resources, and a single point of contact for all project related activities.

#### **Project Initiation and Planning**

Prior to the project execution, the Project Manager will work with the client to determine and document the following:

- Requirements and activities related to project execution. These will be documented and reviewed with the client to validate the scope and assign tasks to the client and vendor resources.
- Risks related to the project and resources. A risk action plan will be developed which will include
  probability, potential impact to project activities, and a mitigation strategy to address all risks that
  come to fruition during project execution.
- Project Work Breakdown Schedule of activities based on the client's requirements and resource availability.

#### **Project Execution**

- Project execution will commence according to the project schedule and when all prerequisite activities and/or resources are identified and in place.
- System testing will occur as part of the project execution activities and will serve as a baseline for determining additional project activities and/or project closure.

#### **Project Monitoring and Control**

Project monitoring will occur throughout the duration of the project, and the Project Manager will take the required action on the following items when/if they occur:

- Project delays will be addressed with the client and assigned resources to determine the best course of action (i.e., schedule re-evaluation, resource additions, and critical path evaluation)
- Project scope control project scope creep will be addressed with the project sponsor and a resolution will be determined to avoid schedule delays and cost overages.



#### **DuPage Water Commission**

savvyGuard Renewal Contract

Managed Services Renewal – 12 month Contract

#### **Project Closure**

- Project closure will occur when all tasks and activities have been completed to the satisfaction of the client.
- Documented client acceptance of the project will be required in the form of a signed Project
  Acceptance and Closure document to be delivered to the client by the Project Manager upon
  completion.



### Investment Summary

#### Quote # 3679493

#### savvyGuard Renewal Contract (12 months)

#### 1. Recurring Investment (see attached quote)

1 x savvyGuard NOC Act Remote Monitor/Manage - Backup Application - Up to 5 Targets

35 x savvyGuard NOC Act Remote Monitor/Manage – Desktop

1 x savvyGuard NOC Act Remote Monitor/Manage - Closet Based Router

4 x savvyGuard NOC Act Remote Monitor/Manage - Storage - Each Controller

12 x savvyGuard NOC Act Remote Monitor/Manage – Server

5 x savvyGuard NOC Act Remote Monitor/Manage - Closet Based Switch

3 x savvyGuard NOC Act Remote/Manage - Virtual Host

18 x savvyGuard NOC Act Remote Monitor/Manage - Wireless Access Point

1 x savvyGuard NOC Act Remote Monitor/Manage - Firewall

34 x 3rd Party Application Updates Per Desktop

1 x Administrative Fee – this fee is being waived since a savvyGuard client before this fee was implemented and client is grandfathered.

**Total Recurring Investment** 

\$ 4.524.90

#### 2. Onboarding Services Investment

**Existing Client** 

**Total Services Investment** 

\$0.00

#### Notes:

\*This proposal along with the ITsavvy Master Services Agreement and Statement of Managed Services constitute an agreement between the parties.



<sup>\*</sup>Contract term is for 12 months.

<sup>\*3</sup>rd party updates are included AS LONG AS IT'S A KNOWN APPLICATION.

### Proposal Acceptance

This proposal and all of its content has been agreed to by the following representatives:

DuPage Water Commission	lTsavvy		
Signature	Signature		
Print Name	Print Name		
Title	Title		
Date			



# Thank you

1.855.ITsavvy ITsavvy.com

info@ITsavvy.com



### **Appendices**

#### savvyGuard Client Testimonials

"When I have an IT problem, it means someone in my company can't work, and I'm losing money. ITsavvy makes my problems a priority. ITsavvy understands my needs and has been a long standing partner"

IT Manager, Wine Manufacturing Company

"Knowing that you are on the end of the phone makes my job a lot easier. Having I.T. support and assistance with ITsavvy gives me not just one person, but a whole technical department without the cost. The advice you have given to us on new equipment, servers and technology to help make our office run smoothly has always been exemplary."

IT Director, Healthcare Company

"ITsavvy addresses all our needs for hardware purchasing, installation, and support. They've gone above and beyond with help desk support, and they maintain engagement—taking on special projects and making informed recommendations."

Chief Operating Office & Vice-President, Entertainment Company

savvyGuard Client References

Available by request.



#### ITsavvy General Managed Helpdesk SLA

#### SUPPORT/SERVICE REQUESTS.

To submit a service request, the Client can contact ITsavvy support via email at **servicedesk@ITsavvy.com**, by calling the Helpdesk using their assigned phone number if provided or using the installed desktop icon.

Each service request will be assigned a ticket number for tracking (T20XX.XXXX.XXXX). ITsavvy shall respond to each ticket, according to such procedures it may establish from time to time and according to the response periods set forth below and will provide the support as described in the Signed Proposal. If during the ITsavvy escalation efforts, a third-party involvement is required, ITsavvy's escalation matrix, no longer applies to that ticket. If a vendor/third party provides support services in addition to those provided by ITsavvy, ITsavvy will adhere to that third parties' escalation matrix. All covered support services provided by ITsavvy and/or third party, shall be "Support Services." All Support Services provided by ITsavvy and/or third party, during ITsavvy's published regular service hours are included in the listed monthly charges. Support Services provided outside the regular service hours (or on weekend or public holidays), or outside listed monthly charges, constitute Additional Services. If Client requests on-site Support Services, Client must provide ITsavvy access to Client's facility and equipment and ensure that a representative of the Client is always available during which the Support Services are being provided. In the event Client requests on-site Support Services during normal business hours and no problem is found or reproduced, such Support Services also shall be deemed Additional Services, and Client shall pay ITsavvy for such Additional Services.

#### ITsavvy - Support and Response Times (subject to change)

Priority	DESCRIPTION	Response time (in business hours)
CRITICAL  COMPANY, BRANCH, VIP USER IS UNABLE TO PERFORM ANY FUNCTION (Internet outage, terminations, firewall failure, server failure)		Within 1 hours
HIGH	LOSS OF FUNCTIONALITY FOR CORE BUSINESS SYSTEMS/APPLICATION, NO WORK AROUND AVAILABLE (Multiple user outage)	Within 4 hours
MEDIUM  DEGRADATION OF SERVICE FOR BUSINESS APPLICATIONS WITH NO WORK AROUND AVAILABLE (Single user outage, password resets)		Within 8 hours
LOW	NON-CRITICAL SERVICE REQUESTS (Change order, new user creation, software updates)	Within 16 hours
EXTENDED	UPDATES, NEW DEVICE SETUPS, SECURITY AUDIT NON-VENDOR SUPPORTED CONFIGURATIONS. END OF LIFE, END OF SUPPORT DEVICES AND SOFTWARE	TBD



Support Tier for Helpdesk	Description
Onboarding Phase	Once a support contract has begun, an onboarding activity will need to be scheduled as needed for the services being provided, full support services might not be available until this has been completed and documented. During this phase we will provide support based on the information available to us.
First response	All support incidents begin with an initial response, where a trouble ticket is created, and the issue is identified and clearly documented, and basic hardware/software troubleshooting is initiated. Communication with user begins at this time.
First escalation	All support incidents that cannot be resolved with First Response are escalated to an escalation team. This team will determine next steps including vendor support, senior engineering.
Final escalation	Team based, peer review of the escalation. Engaging leadership team and/or partners where necessary.

#### VIP users: List those users which will be considered VIP

VIP User	Contact Information/Title				



#### **DuPage Water Commission**

savvyGuard Renewal Contract

Managed Services Renewal – 12 month Contract

Support Information for Solution Providers (if any)					
Solution Provider	Contact Information				



ITsavvy LLC 313 South Rohlwing Road Addison, IL 60101 www.ITsavvy.com

#### Quote

Bill To: ACCT #: 550938 **DuPage Water Commission** Accounts Payable 600 East Butterfield Road Elmhurst, IL 60126 **United States** 630-516-1918

Ship To: DuPage Water Commission Sanghyo Kim 600 E Butterfield Rd Elmhurst, IL 60126-4642 **United States** 630-834-0100

**Client Contact:** Sanghyo Kim (P) 630-834-0100 kim@dpwc.org

Quote Details					
Quote #:	3679493				
Date:	01/06/2023				
Payment Method: Net 30 Days					
Client PO#:					
Cost Center:					
Shipping Method:	Ground				

**Client Executive:** Jim Mundall (P) 630.396.6311 (F) 630.396.6322 imundall@ITsavvy.com

Description: savvyGuard Renewal Contract - 12 months

	Item Description	Part #	Tax	Qty	Unit Price	Total
	Monthly Charges					
	savvyGuard NOC Act Remote Monitor/Manage Backup Application - Up to 5 Targets	NOC-ACT- BU	Y	1	\$75.00	\$75.00
2	savvyGuard NOC Act Remote Monitor/Manage Desktop	NOC-ACT- DT	Y	35	\$25.00	\$875.00
	savvyGuard NOC Act Remote Monitor/Manage Closet Based Router	NOC-ACT- RTR	Y	1	\$80.65	\$80.65
4	savvyGuard NOC Act Remote Monitor/Manage Storage - Each Controller	NOC-ACT- SAN	Y	4	\$269.00	\$1,076.00
	savvyGuard NOC Act Remote Monitor/Manage Server	NOC-ACT- SVR	Y	12	\$115.00	\$1,380.00
	savvyGuard NOC Act Remote Monitor/Manage Closet Based Switch	NOC-ACT- SW	Y	5	\$65.15	\$325.75
7	savvyGuard NOC Act Remote/Manage Virtual Host	NOC-ACT- VHOST	Y	3	\$150.00	\$450.00
8	savvyGuard NOC Act Remote Monitor/Manage Wireless Access Point	NOC-ACT- WAP	Y	18	\$10.00	\$180.00
9	savvyGuard Administrative Fee.	HD-TKT- DSTR	Y	1	\$0.00	\$.00
	Program Management Fee, ticket reports, QBR, etc. This Adminis implemented and client is grandfathered.	strative Fee. being waived sind	ce a sa	vvyGuard	d client before this	fee was
	savvyGuard NOC Act Remote Monitor/Manage Closet Based Firewall	NOC-ACT- FW	Y	1	\$82.50	\$82.50
	savvyGuard NOC Act Remote Monitor/Manage 3rd Party Application Updates Per Desktop	NOC-ACT- APDT	Y	34	\$0.00	\$.00
			Sub	total Mo	nthly Charges	\$4,524.90

Tax: Exempt

#### **Notes From Your Client Executive**

- a. Client requested the following changes on the renewal contract:
- 1. Removal of the Internet Link Monitoring Plus ISP Vendor Escalation line item. 2. Reduce the quantity of Server monitoring from 18 to 12. b. 3rd party updates are included AS LONG AS IT'S A KNOWN APPLICATION.

ITsavvy is always looking to deliver the lowest cost possible to our clients. This results in fluctuating prices that you will find are lower more often than not. However, prices are subject to increases without notice in the event of a manufacturer or distributor price increase. Available inventory is subject to change without notice. This document is a quotation only and is not an order or offer to sell.

We do accept credit cards for payment. However, if the credit card is provided after the order has been invoiced there will be a charge of 3% of the total purchase.

Unless specifically listed above, these prices do NOT include applicable taxes or material.	s, insurance, s	shipping, delivery, setup fees, or any cables or cabling services
All non-recurring services are 50% due upon signing of contract, 40% due upon	on delivery of	equipment, balance due upon install.
ITsavvy's General Terms and Conditions of Sale, which can be found at www agreements with Client, including all Orders.	v.ITsavvy.com	/termsandconditions, shall apply to and are incorporated into all
Printed Name:	Title:	
Authorized Signature:	_ Date:	



Resolution #: R-1-23

Account: 01-60-656000 - \$26,232.00 Account: 01-60-771200 - \$118,768.00

**Approvals:** Author / Manager / Finance / Admin

MW RCB CAP PDM

#### REQUEST FOR BOARD ACTION

**Date:** 12/14/2022

**Description:** A Resolution Approving and Authorizing the General Manager to Enter

into an Agreement with TK Elevator through Omnia Partners Public

Sector Purchasing Cooperative Contract #R200502

**Agenda Section:** Engineering & Construction

**Originating Department:** Operations

The DuPage Pumping Station was designed and constructed with a single-car Dover Elevator System to allow for personnel and freight transportation between the three levels of the DuPage Pump Station. In 1998 Thyssenkrupp purchased the Dover Corporation and in 2020 two international private equity firms acquired Thyssenkrupp's elevator division and was renamed TK Elevator. Currently, TK Elevator is sole authorized sales and service provider for existing Dover Elevators in the Chicagoland area.

The elevator system has been in use for over 30 years. While the primary elevator infrastructure remains in good shape the electromechanical control and communication systems have exceeded their lifecycle and require replacement and modernization to meet current Elevator, Life and Fire Safety Codes.

Staff was able to locate a Cooperative Purchasing arrangement for TK Elevators' design-build services. Staff believes that the design-build system offered by TK Elevator/Omnia Partners would be most beneficial for the continued operation and maintenance of the Commission's Elevator System.

The proposed improvements include upgrading and modernizing the electronic control systems at five locations - in the elevator equipment room, the elevator car, and on each service level. Additional work will include upgrading the hoist-way and elevator pit electro-mechanical systems, and the car, fixtures, and communication systems.

Commission Legal Counsel has previously vetted the Omnia Partners Public Sector Purchasing Agreement and has found the terms and conditions acceptable and determined that the Commission may legally participate in the program.

The TK Elevator cost proposal dated December 20, 2022, for the work is for \$99,836 plus an alternate in the amount of \$26,232 for the cab upgrade, for a total amount of \$126,068.00, however, Staff is requesting approval to allocate an additional 15% for contingencies related to potential supply chain issues and unforeseen circumstances for a cost Not-to-Exceed \$145,000.00

Elevator Improvements are included in the FY-22/23 Management Budget and proposed within the draft FY-23/24 Management Budget and 5-Year Capital Improvement Program.

#### **Recommended Motion:**

To adopt Resolution R-1-23

#### **DUPAGE WATER COMMISSION**

#### **RESOLUTION NO. R-1-23**

A RESOLUTION APPROVING AND AUTHORIZING THE GENERAL MANAGER TO ENTER INTO AN AGREEMENT WITH TK ELEVATOR THROUGH OMNIA PARTNERS PUBLIC SECTOR PURCHASING COOPERATIVE CONTRACT #R200502-318018

WHEREAS, The DuPage Water Commission's existing Elevator System has been in use for over 30 years and requires upgrades to maintain code compliance; and

WHEREAS, The DuPage Water Commission Staff has investigated and assessed various means to upgrade the Elevator System to current Elevator, life and safety Codes; and

WHEREAS, The DuPage Water Commission Staff is recommending authorization to purchase and and install of the TK Elevator proposed solution; and

WHEREAS, the Board of Commissioners of the DuPage Water Commission, based on the representations of Staff, believes it is in the best interest of the Commission to authorize the General Manager to purchase and install the TK Elevator proposed solution for the DuPage Water Commission via the Omnia Partners Public Sector Purchasing Cooperative Contract #R200502-318018 with TK Elevator, for a cost Not-To-Exceed of \$145,000.00;

NOW, THEREFORE, BE IT RESOLVED by the Board of Commissioners of the DuPage Water Commission as follows:

<u>SECTION ONE</u>: The foregoing recitals are hereby incorporated herein as findings of the DuPage Water Commission.

SECTION TWO: That the General Manager is authorized to authorize the purchase and installation of the TK Elevator solution as proposed on December 13, 2022, for the DuPage Water Commission via the Omnia Partners Public Sector Purchasing Cooperative Contract #R200502-318018 with TK Elevator, for a cost Not-To-Exceed of \$145,000.00, without further act.

SECTION THREE: This Resolution shall be in full force and effect from and after its adoption.

#### **RESOLUTION NO. R-1-23**

		Aye	Nay	Absent	Abstain
	Bouckaert, D.				
	Broda, J.				
	Fennell, J.				
	Gans, R.				
	Healy, J.				
	Novotny, D.				
	Pruyn, J.				
	Rush, K.				
	Russo, D.				
	Saverino, F.				
	Suess, P.				
	Van Vooren, D.				
	Zay, J.				
	ADOPTED THIS _	DAY OF			, 2023.
			 Ja	mes Zay, Cha	irman
ATTEST:					
Danna Mundall	, Clerk	_			

Board/Resolutions/2023/R-1-23.docx



#### **Dupage Water Commission**

December 20, 2022

Purchaser: Dupage Water Commission Location: Dupage Water Commission

Address: 600 E Butterfield Rd Address: 600 E Butterfield Rd

Elmhurst, IL 60126-4642 Elmhurst, IL 60126-4642

TK Elevator Corporation (hereinafter "TK Elevator") is dedicated to delivering Dupage Water Commission (hereinafter "Purchaser") the safest, highest quality vertical transportation solutions. I am pleased to present this customized Proposal (the "Proposal") in the amount of \$99,836.00 inclusive of all applicable sales and use taxes to modernize the elevator equipment described in the pages that follow at the above-referenced location.

#### \*This is a turkey proposal(See attachment A)

Our modernization package is engineered specifically for your elevator system and will include the elevator mechanical and electrical components being replaced, refurbished or retained.

Benefits of Modernization include:

- · Increased durability and reliability
- · Improved fire and life safety features
- · Decreased waiting times
- Reduced energy consumption
- · Reduced operational cost
- · Reduced troubleshooting time

This Proposal shall remain in effect for the next thirty (30) days unless it is revoked earlier by TK Elevator in writing. The price above is subject to escalation - even after Purchaser's acceptance of this Proposal – under certain circumstances including TK Elevator being subjected to increased charges by its suppliers for any of the applicable materials and/or components due to supply chain issues; the imposition of new or increased taxes, tariffs, or other charges imposed by applicable governmental authorities; TK Elevator being subjected to increased charges from its shippers and/or freight forwarders; any material called for in this Proposal being released into production more than 6 months following the written acceptance of this Proposal; or any work described in this Proposal is not completed by December 31, 2023.

In the event you have any questions regarding the content of this Proposal, please do not hesitate to contact me. We appreciate your consideration.

Sincerely,

Jesse Sanchez
Sales Representative
jesse.sanchez@tkelevator.com
+1 630 4415582



#### SCOPE OF WORK

**Grouping Name:** Only Elevator

Equipment Type: Hydraulic Speed: 125 fpm

3 Stops (3 Front /0 Rear) Capacity: 4000 lbs.

#### **Units Included**

Building Address	Nickname	TKE Serial #	
600 E Butterfield Rd	Only Elevator	US35835	

#### **Description of Work**

#### Controller

- Controller Machine Room Box
- TAC 32 Controller (Includes Options listed below)
  - 24 VDC Signal Voltage
  - · Auto Light and Fan Feature
  - · Car Independent Service
  - Car Traveling Lantern Circuitry
  - · Door Bypass Operation
  - Electronic Door Detector Interface
  - · Hoistway Access and Enable
  - THY Board
- Solid State Starters (6 or 12 leads) 460 / 575 VAC
- Battery Lowering in Controller
- Viscosity Control (Required over 150 FPM)
- eMax Monitoring Device Provisions

#### Jack

- Packing
- Pipe Stands

#### Car

- 21" Toe guard
- Fan: Two Speed
- Car Top Exit Switch
- 2019 Two-way Communication Camera (dome), Ethernet Extender (kit), & Battery Backup
- Cab Wiring Material (200MK1)

#### Hoistway

- HN Boxes (per each 2 cars, grouped)



- Section 18 Price Adjustment
- Base Wiring Package for 2019 Code
- Selector and magnets (terminal limits included) Existing Steel Tape to be reused
- TAC 32 Field Friendly Wiring Package Includes single traveling cable, hoistway wiring, interlock wiring, interlock connectors, and serial wiring.

#### Pit

- Pit Ladder 12" Wide

#### **Door Equipment**

- Micro Light 3D 2019 (Front)
- Front Door Operator (2SSS) Additional Lead Time
- LD-16 Plus Drive Only (FRONT)
  - includes Car Top Inspection station (w/ alarm signal)
- Front Car Door and Hatch Side Restrictors (vanes) complete kit (Front)
- 3D Cabsafe Components Package (Front)

#### **Car Fixtures**

- Section 22 Price Adjustment
- Main Car Station Includes Options Below
- • Swing Return (Mini-Swing (Column type) for New/Existing Dover/tkE Cabs)
- Vandal Resistant Floor Buttons
- Debranded Car Station (No Logo)
- Cast Braille Plates for Car Features
- Standard Key Switch Package
  - Fan
  - Light
  - Independent
  - Stop
  - Inspection/Hoistway Enable)
- Emergency Light mounted in COP
- 2004 and later Fire Service Phase II Features (includes instructions signage)
- Handicap Signal (Passing signal)
- Two-way Communication Position Indicator
- ADA Phone System integral with COP (Rath)
- Speaker Pattern for Intercom System/ADA Phone
- Locked Service Cabinet
- Certificate Window
- Default Engravings
- GFI Outlet
- #4 Stainless Steel Finish (441)
- Emergency Light Test Button
- Two-way Communication Machine Room Equipment (Primary Box)



- Car Riding Lantern (Standard) #4 S/S (441)

#### **Hall Fixtures**

- Section 23 Price Adjustment
- Fire Service Phase I Key Switch
- Fire Service Phase I Engraved Instructions
- Hoistway Access Switch (Standalone)
- Terminal Hall Stations (Surface Mounted) with
  - Appendix O (Polycarbonate insert flame with engraved verbiage)
  - Fusion (#4 S/S (304))
- 2009 & 2010 Elevator Communications Failure add
- TAC Serial Boards, Base Charge
- Terminal Hall Stations (Surface Mounted) with
  - Appendix O (Polycarbonate insert flame with engraved verbiage)
  - Fusion (#4 S/S (304))
- Intermediate Hall Stations (Surface Mounted) with
  - Appendix O (Polycarbonate insert flame with engraved verbiage)
  - Fusion (#4 S/S (304))

#### Value Engineering Opportunities & Alternates

(Initial next to the option below to indicate acceptance)

Alternate 1: Provide and install new cab interior (includes cab walls, Initials to Accept \_\_\_\_\_ handrails, ceiling + Cab Pads (\$3,000 flooring allowance included)See attachment B) – Add \$ 26,232

#### 1. Key Tasks and Approximate Lead Times

Key Tasks to be performed to be performed by Purchaser prior to equipment fabrication:

- a. Execution of this Proposal
- b. Payment for pre-production and engineering
- c. Approval of layout (if applicable)
- d. Execution of TK Elevator's Material Release Form



#### **Approximate Durations/Lead Times**

Contract execution (can run concurrently with layout drawing package preparation and approval)	Varies
Survey and Order of Materials (additional time required for cab, signal, entrance preparation and approval, if applicable)	4 - 6 Weeks
Fabrication time (from receipt of all approvals, fully executed contract, Material Release Form and initial progress payment)	16-20 Weeks
Modernization of elevator system (Per Unit): (Upon completion of all required preparatory work by others)	3 - 5 Weeks

The durations or lead times listed above are strictly approximations that can vary due to factors both within and outside of TK Elevator's control, are subject to change without notice to Purchaser and shall not be binding on TK Elevator.

#### 2. Payment Terms

35% of the price set forth in this Proposal as modified by options selected from the section entitled "Value Engineering Opportunities & Alternates" (if applicable) will be due and payable as an initial progress payment within 30 days from TK Elevator's receipt of a fully executed copy of this Proposal. This initial progress payment will be applied to project management, permits, engineering and shop drawings, submittals, drilling mobilization (if required) and raw material procurement. Material will be ordered once this payment is received and the parties have both executed this Proposal and the Material Release Form.

25% of the price set forth in this Proposal as modified by options selected from the section entitled "Value Engineering Opportunities & Alternates" (if applicable) shall be due and payable when the material described above has been furnished. Material is considered furnished when it has been received at the jobsite or TK Elevator staging facility. Supporting documentation of materials stored shall be limited to stored materials certificates of insurance and bills of lading. Receipt of this payment is required prior to mobilization of labor.

40% of the price set forth in this Proposal shall be made as progress payments throughout the life of the project. In the event TK Elevator fails to receive payment within thirty (30) days of the date of a corresponding invoice, TK Elevator reserves the right to demobilize until such a time that the payments have been brought up to date, and TK Elevator has the available manpower.

It is agreed that there will be no withholding of retainage from any billing and by the customer from any payment.

The payment terms breakdown above shall be considered the Schedule of Values for the project as written. Billing shall be submitted on or before the 25th day of the month according to the payment schedule above and accompanied by a form of G702-703 pay application/schedule of values and a conditional waiver, the format of which is hereby acknowledged and accepted.

The use of online Portals for the submission of billing shall follow the terms of the Proposal and Customer agrees to permit billing in accordance with the executed contract terms. Portal access and usage is to be provided free of



additional charge to TK Elevator and any additional cost for such use is to be reimbursed to TK Elevator via a reimbursable change order immediately upon acceptance.

Purchaser agrees that TK Elevator shall have no obligation to complete any steps necessary to provide Purchaser with full use and operation of the installed equipment until such time as TK Elevator has been paid 100% both of the price reflected in this Proposal and for any other work performed by TK Elevator or its subcontractors in furtherance of this Proposal. Purchaser agrees to waive any and all claims to the turnover and/or use of that equipment until such time as those amounts are paid in full.

Proposal price:		\$99,836.00
Initial progress payment:	(35%)	\$34,942.60
Material furnished:	(25%)	\$24,959.00
Total of remaining progress payments:	(40%)	\$39,934.40

Any work that Purchaser may require prior to turnover of the equipment that is outside of the scope described in this Proposal - other than Temporary Use as described below - will be performed only after the full execution of a mutually agreeable change order and only at the following rates:

Mechanic (Standard) per hour	\$325.00
Mechanic (OT) per hour	\$587.55
Team (Standard) per hour	\$585.00
Team (OT) per hour	\$1,057.59

Rates are not inclusive of any per diem, mileage or other expenses which may be dependent on jobsite location.

#### 3. Warranty

TK Elevator warrants any equipment it installs as described in this Proposal against defects in material and workmanship for a period of one (1) year from the date of Purchaser's execution of TK Elevator's "Final Acceptance Form" on the express conditions that all payments made under this Proposal and any mutually agreed-to change orders have been made in full and that such equipment is currently being serviced by TK Elevator. In the event that TK Elevator's work is delayed for a period greater than six (6) months, the warranty shall be reduced by the amount of the delay. This warranty is in lieu of any other warranty or liability for defects. TK Elevator makes no warranty of merchantability and no warranties which extend beyond the description in this Proposal, nor are there any other warranties, expressed or implied, by operation of law or otherwise. Like any piece of fine machinery, the equipment described in this Proposal should be periodically inspected, lubricated, and adjusted by competent personnel. This warranty is not intended to supplant normal maintenance service and shall not be construed to mean that TK Elevator will provide free service for periodic examination, lubrication, or adjustment, nor will TK Elevator correct,



without a charge, breakage, maladjustments, or other trouble arising from normal wear and tear or abuse, misuse, improper or inadequate maintenance, or any other causes other than defective material or workmanship. In order to make a warranty claim, Purchaser must give TK Elevator prompt written notice at the address listed on the cover page of this Proposal and provided all payments due under the terms of this Proposal and any mutually agreed to written change orders have been made in full, TK Elevator shall, at its own expense, correct any proven defect by repair or replacement. TK Elevator will not, under any circumstances, reimburse Purchaser for cost of work done by others, nor shall TK Elevator be responsible for the performance of any equipment that has been the subject of service, repair, replacement, revisions or alterations by others. If there is more than one (1) unit which is the subject of work described in this Proposal, this section shall apply separately to each unit as accepted.

#### 4. Preventative Maintenance Program

This Proposal does not include any maintenance, service, repair or replacement of the equipment or any other work not expressly described herein. TK Elevator will submit a separate proposal to Purchaser covering the maintenance and repair of this equipment to be supplied to Purchaser at an additional cost.

#### 5. Work Not Included

There are certain items that are not included in this Proposal, many of which must be completed by Purchaser prior to and as a condition precedent to TK Elevator's performance of its work as described in this Proposal. In order to ensure a successful completion of this project, it shall be solely Purchaser's responsibility to coordinate its own completion of those items with TK Elevator. The following is a list of those items that are not included in this Proposal:

#### A. Hoistways and Equipment Rooms

- 1. Purchaser shall provide the following:
  - a. A dry legal hoistway, properly framed and enclosed, and including a pit of proper depth and overhead. This is to include steel safety beam, inspection or access platforms, access doors, sump pump, lights, waterproofing and venting as required; dewatering of pit(s) and required permanent screening/
  - b. A legal machine/control room, adequate for the elevator equipment, including floors, trap doors, gratings, access platforms, ladders, railings, foundations, lighting, ventilation sized per the TK Elevator shop drawings. Purchaser must maintain machine/control room temperature between 55 and 90 degrees Fahrenheit, with relative humidity less than 95% non-condensing at all times.
  - c. Adequate bracing of entrance frames to prevent distortion during wall construction.
  - d. All grouting, fire caulking, cutting, x-ray and removal of walls and floors, patching, coring, setting of sleeves/knockouts, penetrations and painting (except as specified) and removal of obstructions required for elevator work; along with all proper trenching and backfilling for any underground piping and/or conduit.
  - e. All labor and materials necessary to support the full width of the hoistway at each landing for anchoring or welding TK Elevator sill supports, steel angles, sill recesses;
  - f. The furnishing, installing and maintaining of the required fire rating of elevator hoistway walls, including the penetration of firewall by elevator fixture boxes;
  - g. Ensuring that the elevator hoistways and pits are dewatered, cleaned and properly waterproofed;

#### B. Electrical and Life Safety:

1. Purchaser shall provide a dedicated, analog telephone or data line to the elevator telephone or communication device; one additional data line per group of elevators for diagnostic capability wired to designated controller;



This Proposal includes the installation of an in-car emergency elevator communication system for the benefit of the deaf, hard of hearing and speech impaired (the "Multimedia Equipment") in accordance with the current applicable requirements of both the International Building Code and ASME A17.1. Purchaser shall provide one permanent 110V 20 amp circuit with all piping and wiring to controller for the emergency elevator communication system. This Proposal does not, however, include the monitoring of any communications to and from that Multimedia Equipment and Purchaser (and any end user of the units) expressly acknowledge that it is solely their responsibility to ensure that any and all such communications are appropriately monitored in accordance with all applicable rules, codes, statutes and/or laws as a condition precedent to turnover of the units including but not limited to a modem and internet connection and a minimum of four (4) hours of battery backup for all communications.

#### 2. Purchaser shall provide the following:

- a. suitable connections from the power main to each controller and signal equipment feeders as required, including necessary circuit breakers and fused mainline disconnect switches per N.E.C. prior to installation. Suitable power supply capable of operating the new elevator equipment under all conditions;
- b. piping and wiring to controller for mainline power, car lighting, and any other building systems that interface with the elevator controls per N.E.C. Articles 620-22 and 620-51;
- c. any required hoistway / wellway, machine room, pit lighting and/or 110v service outlets;
- d. conduit and wiring for remote panels to the elevator machine room(s) and between panels. Remote panels required by local jurisdictions are not included in this proposal;
- e. a bonded ground wire, properly sized, from the elevator controller(s) to the primary building ground; and all remote wiring to the outside alarm bell as requested by all applicable code provisions;
- f. installed sprinklers, smoke/heat detectors on each floor, machine room and hoistways / wellways, shunt trip devices (not self-resetting) and access panels as may be required as well as normally open dry contacts for smoke/heat sensors, which shall be terminated by Purchaser at a properly marked terminal in the elevator controller;
- g. a means to automatically disconnect the main line and the emergency power supply to the elevator prior to the application of water in the elevator machine room that shall not be self-resetting;
- h. emergency power supply including automatic time delay transfer switch and auxiliary contacts with wiring to the designated elevator controller and along with electrical cross connections between elevator machine rooms for emergency power purposes;
- i. the following emergency power provisions are not included: interface in controller, pre-testing and testing, emergency power keyswitches;
- j. emergency power operation is included as part of the design of the elevator control system and based on each car in the group only, to properly sequence, one at a time to the programmed landing, and park. The design requires that the generator, transfer switch, and related circuitry are sufficient to run this function or any other function for any building other system that is associated with this project. In the event that the generator, transfer switch, and related circuitry are not sufficient, TK Elevator will provide Purchaser with a written change order for Purchaser's execution.
- k. a dry set of contacts which close 20 seconds prior to the transfer from normal power to emergency power or from emergency power to normal power whether in test mode or normal operating conditions in the event that an emergency power supply will be provided for the elevator;
- I. confirmation that the emergency standby power generator and/or building can accept the power generated to and from the elevator during both Hi-Speed and Deceleration. In cases where the generator and/or building load is not electrically sized to handle the power return from the regen drive, additional separate chopper and resistor



units are available for purchase but not included in this proposal. The additional chopper and resistor units allow regenerated power to be dissipated in the resistor bank and not sent back into the building grid.

#### C. Miscellaneous:

- 1. Purchaser shall provide all work relating to the finished cab flooring including, but not limited to, the provision of materials and its installation to comply with all applicable codes;
- 2. Hydraulic jack replacement:
  - a. the excavation of the elevator cylinder well hole in the event drilling is necessary through soil that is not free from rock, sand, water, building construction members and obstructions. Should obstructions be encountered, TK Elevator will proceed only after written authorization has been received from the Purchaser. The contract price shall be increased by the amount of additional labor at TK Elevator's standard labor rates as per the local office along with any additional expenses and materials required;
  - b. adequate ingress and egress, including ramping, for rail-mounted or truck-mounted drill rig;
  - c. Purchaser is responsible for pumping truck contractor to remove and dispose of spoils from the site. In the event that unforeseen and unfavorable below ground conditions are encountered, including but not limited to concrete around the cylinder, construction debris, adverse water and/or soil conditions, erosion, cavitations, oil contamination, or circumstances necessitating increased hole depth, etc., which require the employment of specialized contractors, TK Elevator shall immediately advise the Purchaser and costs will be extra to the contract;
  - d. in ground protection systems other than TK Elevator's standard HDPE or PVC protection system with bottomless corrugated steel casing;
  - e. any required trenching and backfilling for underground piping or casings, and conduit as well as any compaction, grouting, and waterproofing of block-out;
  - f. engineering, provision and installation of methane barriers or coordination/access;
  - g. access to 2" pressurized water supply within 100'-0" of the jack hole location;
  - h. a safe, accessible storage area for placement of D.O.T. 55 gallon containers for the purpose of spoils containment; obtaining of local environmental or disposal permits
  - i. any spoils or water testing;

#### 6. Working Hours, Logistics and Mobilization

- a. All work described in this Proposal shall be performed during TK Elevator's regular working days defined as Monday thru Friday and excluding IUEC recognized holidays and regular working hours defined as those hours regularly worked by TK Elevator modernization mechanics at the TK Elevator branch office that will provide labor associated with the performance of the work described in this Proposal unless otherwise specified and agreed to in writing by both TK Elevator and Purchaser (hereinafter TK Elevator's regular working days and regular working hours shall be collectively defined as "normal working hours"). TK Elevator shall be provided with uninterrupted access to the elevator hoistway and machine room areas to perform work during normal working hours.
- b. Purchaser shall provide on-site parking to all TK Elevator personnel at no additional cost to TK Elevator.
- c. Purchaser shall provide traffic control, lane closures, permits and flagmen to allow suitable access/unload of tractor trailer(s).
- d. Purchaser agrees to provide unobstructed tractor-trailer access and roll-able access from the unloading area to the elevator or escalator hoistways or wellways (as applicable).
- e. Purchaser will be required to sign off on the Material Release Form, which will indicate the requested delivery date of equipment to the site. If Purchaser is not ready to accept delivery of the equipment within ten (10) business days of the agreed upon date, Purchaser will immediately make payments due for equipment and



designate an area adjacent to the elevator shaft where Purchaser will accept delivery. If Purchaser fails to provide this location or a mutually agreeable alternative, TK Elevator is authorized to warehouse the equipment at the TK Elevator warehouse or designated distribution facility at Purchaser's risk and expense. Purchaser shall reimburse TK Elevator for all costs due to extra handling and warehousing. Storage beyond ten (10) business days will be assessed at a rate of \$100.00 per calendar day for each unit listed in this Proposal, which covers storage and insurance of the elevator equipment and is payable prior to delivery.

- f. Purchaser agrees to provide a dry and secure area adjacent to the hoistway(s) at the ground level for storage of the elevator equipment and tools within ten (10) business days from receipt at the local TK Elevator warehouse. Any warranties provided by TK Elevator for vertical transportation equipment will become null and void if equipment is stored in any manner other than a dry, enclosed building structure. Any relocation of the equipment as directed by Purchaser after initial delivery will be at Purchaser's expense.
- g. TK Elevator includes one mobilization to the jobsite. A mobilization fee of \$2,500.00 per crew per occurrence will be charged for pulling off the job or for any delays caused by others once material has been delivered and TK Elevator's work has commenced.
- h. Access for this project shall be free and clear of any obstructions. A forklift for unloading and staging material shall also be provided by Purchaser at no additional cost.
- i. Purchaser shall provide an on-site dumpster. TK Elevator will be responsible for cleanup of elevator/ escalator packaging material; however, composite cleanup participation is not included in this Proposal.
- j. The hiring of a disposal company which MUST be discussed prior to any material being ordered or work being scheduled. TK Elevator will provide environmental services ONLY if this is specifically included under the "Scope of Work" section above. TK Elevator assumes no responsibility and/or liability in any way whatsoever for spoils or other contamination that may be present as a result of the cylinder breach and/or other conditions present on the work site.
- k. One or more of the units described in this Proposal will be out of service and unavailable to move passengers and/or property during entire duration of the performance of the work described in this Proposal until re-certified by the applicable authority(ies) having jurisdiction and in good standing with payment schedules.

#### 7. Temporary Use, Inspection and Turnover

a. Unless required by specification, TK Elevator will not provide for "temporary use" of the elevator(s) described in this Proposal prior to completion and acceptance of the complete installation. Temporary use shall be agreed to via a change order to this Proposal which shall require Purchaser's execution of TK Elevator's standard Temporary Use Agreement. Cost for temporary use of an elevator shall be \$200.00 per calendar day per hydraulic elevator and \$250.00 per calendar day for each traction elevator for rental use only, excluding personnel to operate. All labor and parts, including callbacks required during the temporary use period will be billed at TK Elevator's standard local billing rates. In the event that an elevator must be provided for temporary use, TK Elevator will require 30 days to perform final adjustments and re-inspection after the elevator has been returned to TK Elevator with all protection, intercoms and temporary signage removed. This duration does not include any provisions for finish work or for repairs of same, which shall be addressed on a project-by-project basis. Cost for preparation of controls for temporary use, refurbishment due to normal wear and tear, readjustment and re-inspection is \$3,500.00 per elevator up to 10 floors. For projects above 10 stops, an additional cost of \$1,500.00 / 10 floors shall apply. These costs are based on work performed during normal working hours. Temporary use excludes vandalism or misuse. Any required signage, communication devices, elevator operators, and protection are not included while temporary use is being provided. All overtime premiums for repairs during the temporary use period will be billed at TK Elevator's local service billing rates.

b. The Proposal price set forth above includes one (1) inspection per unit by the applicable authority having jurisdiction if required by the government of the locality where the equipment is located. In the event the



equipment fails that inspection due to no fault of TK Elevator, TK Elevator will charge Purchaser for both the cost of each re-inspection which shall be \$1,500.00 and a remobilization fee which shall be \$2,500.00 via change order prior to scheduling a re-inspection.

- c. Upon notice from TK Elevator that the installation and/or modernization of the equipment is complete, Purchaser will arrange to have present at the jobsite a person authorized to make the final inspection and to execute TK Elevator's "Final Acceptance Form." The date and time that such person will be present at the site shall be mutually agreed upon but shall not be more than ten (10) business days after the date of TK Elevator's notice of completion to Purchaser unless both TK Elevator and Purchaser agree to an extension of that ten (10) day period in writing. Such final inspection and execution of TK Elevator's "Final Acceptance Form" shall not be unreasonably delayed or withheld.
- d. Should the Purchaser or the local authority having jurisdiction require TK Elevator's presence at the inspection of equipment installed by others in conjunction with the work described in this Proposal, Purchaser agrees to compensate TK Elevator for its time at TK Elevator's current billing rate as posted at its local office.
- e. At the conclusion of its work, TK Elevator will remove all equipment and unused or removed materials from the project site and leave its work area in a condition that, in TK Elevator's sole opinion, is neat and clean.
- f. Purchaser agrees to accept a live demonstration of equipment's owner-controlled features in lieu of any maintenance training required in the bid specifications.
- g. Purchaser agrees to accept TK Elevator's standard owner's manual in lieu of any maintenance, or any other, manual(s) required in the bid specifications.

#### 8. MAX

MAX is a cloud based Internet of Things (IoT) platform that we, at our election, may connect to your elevators and escalators by means of installation of a remote-monitoring device or modem (each a "device"). MAX will analyze the unique signal output of your equipment 24/7 and when existing or potential outages are identified, MAX will automatically communicate with our dispatch centers. When appropriate, the dispatch center will alert our technicians during normal working hours. These MAX alerts provide the technician with precise diagnostics detail, which greatly enhances our ability to fix your equipment right the first time, MAXimizing the equipment uptime.

- a. Purchaser authorizes TK Elevator and its employees to access purchaser's premises to install, maintain and/or repair the devices and, upon termination of the service agreement, to remove the same from the premises if we elect to remove.
- b. TK Elevator is and shall remain the sole owner of the devices and the data communicated to us by the devices. The devices shall not become fixtures and are intended to reside where they are installed. TK Elevator may remove the devices and cease all data collection and analysis at any time.
- c. If the service agreement between TK Elevator and Purchaser is terminated for any reason, TK Elevator will automatically deactivate the data collection, terminate the device software and all raw data previously received from the device will be removed and/or expunged or destroyed.
- d. Purchaser consents to the installation of the devices in your elevators and to the collection, maintenance, use, expungement and destruction of the daily elevator data as set forth in this agreement.
- e. The devices installed by TK Elevator contain trade secrets belonging to us and are installed for the use and benefit of our personnel only.
- f. Purchaser agrees not to permit purchaser personnel or any third parties to use, access, tamper with, relocate, copy, disclose, alter, destroy, disassemble or reverse engineer the device while it is located on purchaser's premises.



g. The installation of this equipment shall not confer any rights or operate as an assignment or license to you of any patents, copyrights or trade secrets with respect to the equipment and/or any software contained or imbedded therein or utilized in connection with the collection, monitoring and/or analysis of data.

# 9. Additional Terms and Conditions

- a. In no event shall TK Elevator be responsible for liquidated, consequential, indirect, incidental, exemplary, and special damages associated with the work described in this Proposal.
- b. This Proposal is made without regard to compliance with any special purchasing, manufacturing or construction/installation requirements including, but not limited to, any socio-economic programs, such as small business programs, minority or woman owned business enterprise programs, or local preferences, any restrictive sourcing programs, such as Buy American Act, or any other similar local, state or federal procurement regulations or laws that would affect the cost of performance. Should any such requirements be applicable to the work described in this Proposal, TK Elevator reserves the right to modify this Proposal or rescind it altogether.
- c. TK Elevator is an equal opportunity employer.
- d. TK Elevator's performance of the work described in this Proposal is contingent upon Purchaser furnishing TK Elevator with any and all necessary permission or priority required under the terms and conditions of government regulations affecting the acceptance of this Proposal or the manufacture, delivery or installation of the equipment. All applicable sales and use taxes, permit fees and licenses imposed upon TK Elevator as of the date of the Proposal are included in the price of the Proposal. Purchaser is responsible for any additional applicable sales and use taxes, permit fees and licenses imposed upon TK Elevator after the date of the Proposal or as a result of any law enacted after the date of the Proposal.
- e. All taxes, tariffs, duties, permit and/or license fees imposed upon TK Elevator as of the date of the execution of this Proposal are included in the price of the Proposal. After the date of acceptance of this Proposal and in addition to the Proposal price, Purchaser is also responsible to pay TK Elevator for any new (or any increase in): (1) applicable taxes, tariffs, duties, permit and/or license fees; (2) charges from its suppliers for any of the applicable materials and/or components: (A) due to supply chain issues, the imposition of new or increased taxes, tariffs, or other charges by applicable governmental authorities; (B) if the release of materials called for in this Proposal occurs after the mileston mentioned earlier in this Proposal; and/or (C) if the completion of work called for in this Proposal occurs after the milestone mentioned earlier in this Proposal; and/or (3) charges from TK Elevator's shippers and/or freight forwarders.
- f. Purchaser agrees to provide TK Elevator's personnel with a safe place in which to work and TK Elevator reserves the right to discontinue work at the jobsite whenever, in TK Elevator's sole opinion, this provision is being violated.
- g. The pricing set forth in this Proposal assumes that the elevator pits will not be classified as a confined space. TK Elevator will follow its standard safety policy and procedures. Any job specific safety requirements over and above TK Elevator's standard practices and policies may require additional costs.
- h. TK Elevator will furnish and install all equipment in accordance with the terms, conditions, scope and equipment nomenclature as noted herein. Requested changes or modifications to such provisions will require a written change order issued on the Purchaser's letterhead and accepted by TK Elevator in writing prior to the execution of such work. This change order shall detail the current contract price, the amount of the change, and new contract value.
- i. This Proposal does not include a schedule for the work described and any such schedule shall be mutually agreed upon by an authorized representative of both TK Elevator and Purchaser in writing before becoming effective.



j. In the event asbestos material is knowingly or unknowingly removed or disturbed in any manner at the jobsite, Purchaser shall monitor TK Elevator's work place and prior to and during TK Elevator's manning of the job, Purchaser shall certify that asbestos in the environment does not exceed .01 fibers per cc as tested by NIOSH 7400. In the event TK Elevator's employees or those of TK Elevator's subcontractors are exposed to an asbestos hazard, PCP's, lead or other hazardous substances, Purchaser agrees, to the fullest extent permitted by law, to indemnify, defend, and hold TK Elevator harmless from all damages, claims, suits, expenses, and payments resulting from such exposure. Identification, notification, removal and disposal of asbestos containing material, PCP's lead or other hazardous substances are the responsibility of the Purchaser.

k. TK Elevator retains title to and a security interest in all equipment it supplies – which TK Elevator and Purchaser agree can be removed without material injury to the real property – until all payments including deferred payments and any extensions thereof, are made. In the event of any default by Purchaser on any payment, or any other provision of this Proposal, TK Elevator may take immediate possession of the equipment and enter upon the premises where it is located – without legal process – and remove such equipment or portions thereof, irrespective of the matter of its attachment to the real estate or the sale, mortgage or lease of the real estate. Pursuant to the Uniform Commercial Code, and at TK Elevator's request, Purchaser agrees to execute any financial or continuation statements which may be necessary for TK Elevator to file in public offices in order to perfect TK Elevator's security interest in such equipment.

- I. TK Elevator reserves the right to assign payments owed to TK Elevator under this Proposal.
- m. TK Elevator shall not be liable for any loss, damage or delay caused by acts of government, labor troubles, strikes, lockouts, fire, explosion, theft, floods, riot, civil commotion, war, malicious mischief, acts of God or any cause beyond its control.
- n. The rights of TK Elevator under this Proposal shall be cumulative and the failure on the part of the TK Elevator to exercise any rights hereunder shall not operate to forfeit or waive any of said rights. Any extension, indulgence or change by TK Elevator in the method, mode or manner or payment or any of its other rights shall not be construed as a waiver of any of its rights under this Proposal.
- o. In the event TK Elevator engages a third party to enforce the terms of this Proposal, and/or to collect payment due hereunder, either with or without suit, Purchaser agrees to pay all costs thereof together with reasonable attorney's fees. Purchaser does hereby waive trial by jury and does hereby consent to the venue of any proceeding or lawsuit under this Proposal to be in the county where the work covered by this Proposal is located. p. TK Elevator can furnish Certificate of Workers' Compensation, Bodily Injury and Property Damage Liability Insurance coverage to Purchaser upon written request.
- q. Should loss of or damage to TK Elevator's material, tools or work occur at the project site, Purchaser shall compensate TK Elevator for such loss, unless such loss or damage results from TK Elevator's own acts or omissions.
- r. Purchaser, in consideration of TK Elevator performing the services set forth in this Proposal, to the fullest extent permitted by law expressly agrees to indemnify, defend, save harmless, discharge, release and forever acquit TK Elevator Corporation, TK Elevator Manufacturing, Inc., their respective employees, officers, agents, insurers, affiliates, and subsidiaries (hereinafter singularly a "TK Elevator party" and collectively the "TK Elevator parties") from and against any and all claims, demands, suits, and proceedings for loss, property damage (including damage to the equipment which is the subject matter of this Proposal), personal injury or death that are alleged to either have arisen out of or be connected with the sale, marketing, presence, use, misuse, maintenance, installation, removal, modernization, manufacture, design, operation or condition of the equipment that is the subject matter of this Proposal or the labor and materials furnished in connection with this Proposal. Purchaser's duty to indemnify a TK Elevator party does not apply to the extent that the loss, property damage (including damage to the equipment which is the subject matter of this Proposal), personal injury or death is determined to be caused by or resulting from the negligence of that TK Elevator party. Purchaser



recognizes that its obligation to defend the TK Elevator parties under this clause, which is separate and apart from its duty to indemnify the TK Elevator parties, includes payment of all attorneys' fees, court costs, judgments, settlements, interest and any other expenses of litigation arising out of such claims, demands, suits or proceedings.

- s. Purchaser further expressly agrees to name Tk Elevator Corporation and TK Elevator Manufacturing, Inc. along with their respective officers, agents, affiliates and subsidiaries as additional insureds in Purchaser's liability and any excess (umbrella) liability insurance policy(ies). Such insurance must insure TK Elevator Corporation and TK Elevator Manufacturing, Inc. for those claims and/or losses referenced in the above paragraph and those claims and/or or losses arising from the negligence of TK Elevator Corporation and TK Elevator Manufacturing, Inc. Such insurance must specify that its coverage is primary and non-contributory. Purchaser hereby waives its right of subrogation. JS 12/20/22
- t. TK Elevator's participation in any controlled insurance program is expressly conditioned upon review and approval of all controlled insurance program information and documentation prior to enrollment. Any insurance credits if applicable, will be provided at that time.
- u. Unless so mutually agreed upon in a separate signed agreement, TK Elevator shall not be required to interact or correspond with any third party with whom Subcontractor is not in privity of contract concerning matters pertinent to this Agreement.
- v. The Purchaser must inform TK Elevator if Purchaser is, or becomes, an individual or entity that is or that is majority owned or controlled by a party that is included on any list of restricted parties maintained by (i) the United States of America; (ii) the United Nations; (iii) the European Union or any EU member state; (iv) the UK; or (v) any other national authority binding the parties of this contract.

In case the Purchaser, or any other beneficiary of this transaction, e.g. the end-user, is or becomes an individual or entity that is - or that is majority owned or controlled by a party that is - included on any list of restricted parties, TK Elevator reserves the right to cancel this Proposal immediately.

If the goods subject to this Proposal would be exported, re-exported, resold, used, transferred or otherwise disposed of in violation of any sanctions applicable to TK Elevator, TK Elevator also reserves the right to cancel this Proposal immediately. In this respect, the Purchaser shall be obliged to disclose the final delivery address, end-user and end-use of the goods upon request - insofar as legally permissible - and to notify TK Elevator of all circumstances that indicate an aforementioned infringement.

"Sanctions" means here any economic, trade or financial sanctions, laws, regulations, embargoes or restrictive measures imposed, enacted, administered or enforced by any Sanctions Authority. "Sanctions Authority" means (i) the US;(ii) the UN Security Council;(iii) the EU and any EU member state;(iv) the UK; or(v) any governmental institutions of any of the foregoing which administer Sanctions, including HM Treasury, OFAC, the US State Department and the US Department of the Treasury.



# **Acceptance**

Purchaser's acceptance of this Proposal and its approval by an authorized manager of TK Elevator will constitute exclusively and entirely the agreement between the parties for the goods and services herein described and full payment of the sum of Ninety Nine Thousand Eight Hundred Thirty Six Dollars (\$99,836.00) inclusive of all applicable sales and use taxes.

All other prior representations or regarding this work, whether written or verbal, will be deemed to be merged herein and no other changes in or additions to this Proposal will be recognized unless made in writing and properly executed by both parties as a change order. Should Purchaser's acceptance be in the form of a purchase order or other similar document, the provisions of this Proposal will exclusively govern the relationship of the parties with respect to this transaction. No agent or employee shall have the authority to waive or modify any of the terms of this Proposal without the prior written approval of an authorized TK Elevator manager.

Dupage Water Commission (Purchaser):	TK Elevator Corporation Management Approval				
Ву:	Ву:				
(Signature of Authorized Individual) Mike Weed	(Signature of Branch Representative)				
	Ryan Tanzer				
(Print or Type Name)	Sales Manager				
(Print or Type Title)					
(Date of Acceptance)	(Date of Execution)				

# \*Attachment A





# CONSTRUCTION SERVICES — INC —

# **PROPOSAL**

DATE: DECEMBER 12. 2022

PROJECT: RELATED WORK FOR THE MODERNIZATION OF

PROJECT LOCATION: CENTRAL DUPAGE WATER COMMISSION | 600 E. BUTTERFIELD ROAD | ELMHURST, IL 60126

SITE SURVEY: NOVEMBER 23, 2022, AT 9:00 AM

CONSULTANT: N/A DATE OF SPECIFICATIONS: N/A

#### FOR THE ABOVE REFERENCED PROJECT:

We shall provide all labor, material, equipment, and management for the completion of this project, in accordance with a visual site survey conducted on date and time referenced above:

#### 1) Machine Room:

- a. Existing main line power disconnect switch to be retained.
- b. Install conduit and load side feeders from disconnect switch to new elevator controller.
- c. Facility is equipped with Emergency Power and elevator circuit is fed from existing ATS.
  - i. ATS to be retained.
  - ii. Install (2) sets of dry contacts for stand-by power provisions and test.
- d. Replace existing cab lighting switch with a (120v/30Amp/1P) fused and lockable in the open position disconnect switch.
- e. Install a new 120v/20Amp/1P fused and lockable disconnect switch, conduit, and feeders to new elevator network communications equipment.
  - i. Should an EM circuit not be available in the emergency lighting panel, the cab lighting circuit shall be utilized. Each disconnect will remove power from either branch line.
- f. Existing lighting conditions are sufficient. No new work required and/or included.
- g. Existing GFCI outlet to be retained. No work required and/or included.
- h. Route existing telephone cable into new conduit at point of entry into machine room to new elevator equipment.
- i. Install (3) addressable relays for automatic elevator recall.

# 2) Hoist way and Pit:

- a. Remove existing fire alarm device from overhead. Hoist way is not covered by an active fire sprinkler.
  - i. We will require approximately 2 hours of run time for removal. Please add to your base quote.

### 3) Testing:

- a. Edit fire alarm control panel programming as necessary to include new relay control modules for elevator recall, pre-test with elevator mechanic, and final test with elevator inspector, during normal working hours.
- b. Provide ATS pre-test with elevator mechanic and final test with elevator inspector.
- c. Both tests include (4) hours of pre-test and will require a (2) week notice to schedule. Final test will require (4) hours with a minimum of (3) weeks' notice to coordinate both fire alarm and critical power contractors to be present on day of final inspection.

# Notes:

4) We will require stand-by time to access hoist way overhead to for alarm devices. Please consider approximately 2 additional hours of stand-by time.

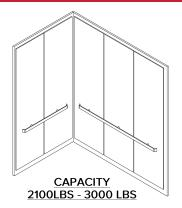
# 



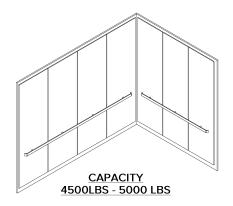
DESIGN: NASSAU

# FABACVB

# **ELEVATOR INTERIORS**







# **Popular Panel Color Options**

Other WilsonArt standard grade laminates available upon request.

Additional laminate options would be requested.



Wild Cherry 7054 (shown)



Veranda Teak 8209



Windsor Mahogany 7039



Flax Linen 4990



Asian Night 7949

# **Reveal Color Options**



#4 Finish Stainless Steel



Black Powdercoat

# **Ceiling Options**



Anegada t-frame with #4 Finish or black frame and #4 finish stainless steel drop in panels with Man-D-Tec SOLOBEAM Premium LEDs







Note: Nassau not recommended for skeleton/frame cab.



**Resolution #: R-2-23 Account:** 01-60-771700

**Approvals:** Author/Manager/Finance/Admin

DC PDM CAP PDM

# REQUEST FOR BOARD ACTION

**Date:** 1/6/2023

**Description:** A Resolution Approving and Ratifying Certain Change Orders to a Contract

for the SCADA Replacement Project (Contract PSD-9/21)

**Agenda Section:** Engineering & Construction

**Originating Department:** Engineering

Resolution No. R-2-23 would approve the following Change Orders (Contract Price Reduction of \$368,710.08):

# Change Order No. 2 to Contract for the SCADA Replacement Project (Contract PSD-9/21)

- 1. Removal of the purchase and installation of float level switches for the East and West DuPage Pump Station Reservoirs. (Deduction of \$1,950.00)
- 2. Purchase of an additional Rosemount pressure transmitter. (Addition of \$4,430.08)
- 3. Modification due to DuPage Pump Station Control Room design revisions. (Addition of \$82,105.84)
- 4. Purchase of additional input components for the Back-Up Telemetry System (BUTS). (Addition of \$24,159.00)
- 5. Increase the size of the Electrical Room security system controls enclosure. (Addition of \$2,483.00)
- 6. Removal of the purchase of the Tank Site 1 VFD Ethernet/IP card. (Reduction of \$3,718.00)
- 7. Removal of the purchase of the WIN 911 notification system and two operational terminals. (Reduction of \$31,855.00)
- 8. Removal of the purchase of the Meter Station SCADAmetrics Ethermeters. (Reduction of \$196,722.00)
- 9. Revisions to the SCADA network design. (Reduction of \$249,464.00)
- 10. Revisions to the SCADA radio purchasing. (Addition of \$1,821.00)

This Change Order request has been negotiated with the Contractor and has been found to be acceptable by the Commission's Design and Construction Engineers. A copy of their acceptance has been attached to this Change Order.

Approval of this Change Order would decrease the net Contract Price by \$368,710.08 revising the Contract Price from \$16,473,133.00 to \$16,104,422.92 for a 2.23% net total decrease from the Original Contract Price.

# **Recommended Motion:**

To Adopt Resolution R-2-23

# **DUPAGE WATER COMMISSION**

# **RESOLUTION NO. R-2-23**

A RESOLUTION APPROVING AND RATIFYING CERTAIN CHANGE ORDERS TO A CONTRACT FOR THE SCADA REPLACEMENT PROJECT (CONTRACT PSD-9/21)

BE IT RESOLVED by the Board of Commissioners of the DuPage Water Commission as follows:

SECTION ONE: The Change Orders set forth on Exhibit 1, attached hereto and by this reference incorporated herein and made a part hereof, shall be and hereby are approved and, if already issued, ratified because the Board of Commissioners of the DuPage Water Commission has determined, based upon the representations of Staff and the Contractors, that the circumstances said to necessitate the changes were not reasonably foreseeable at the time the contracts were signed, the Change Orders are germane to the original contracts as signed and/or the Change Orders are in the best interest of the DuPage Water Commission and authorized by law.

SECTION TWO: This Resolution shall constitute the written determination required by Section 33E-9 of Article 33E of the Criminal Code of 1961 and shall be in full force and effect from and after its adoption.

<u>SECTION THREE</u>: This Resolution shall be in full force and effect from and after its adoption.

# **RESOLUTION NO. R-2-23**

				1	
		Aye	Nay	Absent	Abstain
	Bouckaert, D.				
	Broda, J.				
	Fennell, J.				
	Gans, R.				
	Healy, J.				
	Novotny, D.				
	Pruyn, J.				
	Rush, K.				
	Russo, D.				
	Saverino, F.				
	Suess, P.				
	Van Vooren, D.				
	Zay, J.				
	ADOPTED THIS _	DAY OF			, 2023.
			Ja:	mes Zay, Cha	irman
ATTEST:					
Danna Mundal	l, Clerk				

Board/Resolutions/2023/R-2-23.docx

# EXHIBIT 1

# Resolution No. R-2-23

1. Change Order No. 2 to the Contract for the Construction of the SCADA Replacement Project (Contract PSD-9/21) for a \$368,710.08 net decrease in the Contract Price due to modifications in the approach of the work.



January 11, 2023

Denis Cuvalo DuPage Water Commission 600 Butterfield Rd. Elmhurst , IL 60126

Subject: SCADA Replacement Project – Change Order #2

Denis:

This letter approves Contractor Change Order #2 submitted by the Contractor Baxter & Woodman / Boller Construction (Concentric Controls) to Contract PSD-9/21 encompassing the following change proposals:

- 1. Removal of the purchase and installation of float level switches for the East and West DuPage Pump Station Reservoirs. (Deduction of \$1,950.00)
- 2. Purchase of an additional Rosemount pressure transmitter. (Addition of \$4,430.08)
- 3. Modification due to DuPage Pump Station Control Room design revisions. (Addition of \$82,105.84)
- 4. Purchase of additional input components for the Back-Up Telemetry System (BUTS). (Addition of \$24,159.00)
- 5. Increase the size of the Electrical Room security system controls enclosure. (Addition of \$2,483.00)
- 6. Removal of the purchase of the Tank Site 1 VFD Ethernet/IP card. (Reduction of \$3,718.00)
- 7. Removal of the purchase of the WIN 911 notification system and two operational terminals. (Reduction of \$31,855.00)
- 8. Removal of the purchase of the Meter Station SCADAmetrics Ethermeters. (Reduction of \$196,722.00)
- 9. Revisions to the SCADA network design. (Reduction of \$249,464.00)
- 10. Revisions to the SCADA radio purchasing. (Addition of \$1,821.00)

In review of the listed change proposals, all changes to pricing were found to be reasonable and accurate with the changes outlined in each proposal.



Denis Cuvalo DuPage Water Commission January 11, 2023

Page 2

The submitted price for these changes from Baxter & Woodman / Boller Construction was for a deduction of \$368,710.08 changing the current contract value as follows:

Current Contract Price: \$16,473,133.00 Revised Contract Price: \$16,104,422.92

In review of these changes and the submitted price by the Contractor, Carollo Engineers finds the change order to be reasonable and commensurate with the requested changes and recommends approval of the change order.

Sincerely,

Norman Anderson

Principal EI&C Engineer / Associate Vice President

Carollo Engineers, Inc.

non ank

# **CHANGE ORDER**

Issue Date:1/3/2023Effective Date:1/11/2023Owner:DuPage Water CommissionOwner's Contract No.:PSD-9/21Contractor:Boller / Baxter WoodmanContractor's Project No.:22008Engineer:Carollo EngineersEngineer's Project No.:11571A.10

Resident Engineer:

**Project:** SCADA Replacement Project

Strand Associates

# **Change Order Execution**

The Contract is modified as follows upon execution of this Change Order:

# Description:

- 1. Removal of the purchase and installation of float level switches for the East and West DuPage Pump Station Reservoirs. (Deduction of \$1,950.00)
- 2. Purchase of an additional Rosemount pressure transmitter. (Addition of \$4,430.08)
- 3. Modification due to DuPage Pump Station Control Room design revisions. (Addition of \$82,105.84)
- 4. Purchase of additional input components for the Back-Up Telemetry System (BUTS). (Addition of \$24,159.00)
- 5. Increase the size of the Electrical Room security system controls enclosure. (Addition of \$2,483.00)
- 6. Removal of the purchase of the Tank Site 1 VFD Ethernet/IP card. (Reduction of \$3,718.00)
- 7. Removal of the purchase of the WIN 911 notification system and two operational terminals. (Reduction of \$31,855.00)
- 8. Removal of the purchase of the Meter Station SCADAmetrics Ethermeters. (Reduction of \$196,722.00)
- 9. Revisions to the SCADA network design. (Reduction of \$249,464.00)
- 10. Revisions to the SCADA radio purchasing. (Addition of \$1,821.00)

Attachments: None

CHANGE IN CONTRACT PRICE	CHANGE IN CONT	FRACT TIMES
Original Contract Price:	Original Contract Times:	June 2022
\$ _16,443,000.00	Ready for Final Payment: _ (Final Completion)	May 2026 days or dates

Change O	rder Execution					
<ul><li>☑ Increase ☐ Decrease from previously approved Change Orders:</li><li>No. 1 to No. 1:</li></ul>	☐ Increase ☐ Decrease from previously approved Change Orders:  No. ## to No. ##:					
	Substantial Completion:	No changes				
\$ 30,133.00	Ready for Final Payment: (Final Completion)	No changes days or dates				
Contract Price prior to this Change Order:	Contract Times prior to this C	Change Order:				
	Substantial Completion:	June 2022				
\$ 16,473,133.00	Ready for Final Payment: (Final Completion)	May 2026 days or dates				
☐ Increase ☑ Decrease of this Change Order:	☐ Increase ☐ Decrease of this Change Order:					
	Substantial Completion:	June 2022				
\$ 368,710.08	Ready for Final Payment: (Final Completion)	May 2026 days or dates				
Contract Price Incorporating this Change Order:	Contract Times with all approved Change Orders:					
	Substantial Completion:	June 2022				
\$ 16,104,422.92	Ready for Final Payment:	May 2026				
	(Final Completion)	days or dates				
In signing a Change Order, the Owner and Contra	actor acknowledge and agree t	that:				
The Change Order constitutes full mutual accord and satisfaction for the change to the Work.     The stipulated compensation (Contract Price or Contract Times, or both) set forth in the Change Order includes not only all direct costs of Contractor such as labor, material, job overhead, and profit markup, but also includes any costs for modifications or changes in						

- sequence of work to be performed, delays rescheduling, disruptions, extended direct overhead or general overhead, acceleration, material, or other escalation which includes wages and other impact costs.
- 2. This Change Order will become a supplement to the Contract and all Contract provisions will apply hereto.
- 3. It is understood that this Change Order shall be effective on the date the Owner authorizes the Change Order by their signature.
- 4. No reservation of rights to pursue subsequent claims on the Change Order will be made by either party.
- 5. No subsequent claim or amendment of the Contract Documents will arise out of or as a result of the Change Order.

Change Order Execution							
	RECOMMENDED:		AUTHORIZED:				
By:	Phone Only  Engineer (Authorized Signature)  Associate Vice President	By:	Owner (Authorized Signature)	-			
Date:	1/11/2023	Date:					

END OF DOCUMENT

Copy to: Owner

# Dupage water commission Change order

SHEET <u>1</u> OF <u>3</u>

PROJECT NAME: SCADA Replacement Project CHANGE ORDER NO. 2

LOCATION: Cook and DuPage Counties, Illinois CONTRACT NO. PSD-9/22

CONTRACTOR: Baxter & Woodman/Boller Construction DATE: <u>January 20, 2023</u>

# I. A. DESCRIPTION OF CHANGES INVOLVED:

- 1. Removal of the purchase of float switches for the east and west reservoirs.
- 2. Purchase of an additional Rosemont pressure transmitter.
- 3. Cost modification due to Control Room design modification.
- 4. Purchase of additional I/O input components for the BUTS-2000.
- 5. Increase the size of the Electrical Room security enclosure.
- 6. Removal of the purchase of the Tank Site 1 VFD Ethernet/IP card.
- 7. Removal of the purchase of the WIN 911 system and two operational terminals.
- 8. Removal of the purchase of the Meter Station SCADAmetrics Ethermeters.
- 9. Modification of the SCADA network design.
- 10. Modification of radio purchase.

# B. REASON FOR CHANGE:

- It was determined that the replacement of the physical float level switches within the East and West Reservoir on the DuPage Water Commission campus is not required at this time.
   It was determined that the purchase of the physical float switches with the associated components and labor could be removed from the project with a proposed cost reduction of \$1,950.00.
- It was determined that a pressure transmitter at Meter Station 7B/8F was not accounted for in the contract drawings. The purchase of an additional Rosemount 3051S In-Line pressure transmitter comes at an additional cost of \$4,430.08.

- 3. Commission staff has worked with Carollo Engineers on the redesign of the Control Room to better fit the needs of the Operational staff. The redesign of the Control Room includes the modification of the room configurations, the change of the new flooring material to Terrazzo, the modification of the HVAC design, the modification of the electrical design, and the removal of storefront materials. The modifications to the design of the Control Room comes at an additional cost of \$82,105.84.
- 4. It was determined that there were additional I/O inputs required for the Backup Telemetry System (BUTS) cabinet that were not identified in the original contract drawings. The purchase of the additional analog and digital input cards comes at an additional cost of \$24,159.00.
- 5. Commission staff is revising contractor site access rules for the SCADA Replacement Project to critical site entryways of the DuPage Pump Station. Staff determined that the additional access controls would be better suited as a separate project with the exception of optimizing an existing security controls cabinet to allow for future expansion. The SCADA Replacement Project is replacing the existing access controls security cabinet, housed in the Electrical Room, but the Commission staff decided to increase the security cabinet size from an 8-door enclosure to a 16-door enclosure. Increasing the size of the security cabinet comes at an additional cost of \$2,483.00.
- 6. While working with Baxter & Woodman/Boller Construction LLC subcontractor, Concentric Integration, in response to RFI #10 it was determined the variable frequency drives (VFD) at Tank Site 1 has existing Ethernet/IP Cards that can be utilized for the upcoming communication upgrade. The removal of the purchase of Ethernet/IP cards for the Tank Site 1 VFDs comes with a proposed cost reduction of \$3,718.00.
- 7. While reviewing the SCADA system network design, there was a discussion regarding the addition of the WIN-911 software and associated alarm terminals. The software was added as part of the design to give the ability to add SCADA remote access terminals in the Pump Station. Throughout the continuous development of the SCADA network, it was determined there was a simpler alternative approach. The removal of the WIN-911 software and associated alarm terminals comes with a proposed cost reduction of \$31,855.00.
- 8. While progressing through the SCADA development workshops, a topic of discussion came up on the necessity of the SCADAMetrics EtherMeters and Duplexers. The units performed a redundant purpose of reading remote meter register reads. After further internal review and discussion with the Commission's Resident Engineers, it was determined the use of the EtherMeters and associated Duplexers were not necessary. The removal of the Ethermeters and Duplexers from the meter stations with the associated din rails and wire ducts comes with a proposed cost reduction of \$196,722.00.
- 9. As the SCADA network design has progressed through several stages of workshops there has been a common factor that has troubled the development process and caused

difficulty in designing a user-friendly and easily maintainable system. That factor was the segregation of the remote and pump station networks. After months of working with the integration and design teams and continuous discussion on optimization, it was determined the best solution to produce a SCADA system that would provide our Operators and IT staff with a strong and reliable system would be to combine the segregated networks. This decision was thoroughly discussed on a detailed level, and it was agreed upon by the Commission project team, the Integration team, and the Project Design team that this would be the optimal approach. With this network modification, there will be a reduction in the required network hardware, but with some modifications to maintain the level of security the Commission desires for the SCADA system. The modification and combination of the remote and pump station networks comes with a proposed cost reduction of \$249,464.00.

10. During the SCADA Replacement Project the Commission was informed that the SD9 radios currently used for the SCADA telemetry system will be sunsetting as GE is moving their focus to their new Orbit radios. The SCADA Replacement Project scope called for Baxter & Woodman/Boller Construction LLC. subcontractor, Concentric Integration, to purchase 15 spare SD9 radios for master station stress testing. With the future radio migration in mind, the Commission requested Concentric to purchase 15 of the new LN9 Orbit radios that we will eventually change over to rather than the SD9 radios. The purchase of the LN9 Orbit radios comes at a cost of \$1,821.00.

# C. <u>REVISION IN CONTRACT PRICE</u>:

1.	Removal of Float Switches	-\$1,950.00
2.	Removal of Float Switches	\$4,430.08
3.	Control Room Modifications	\$82,105.84
4.	Additional I/O Inputs for BUTS	\$24,159.00
5.	Security Enclosure	\$2,483.00
6.	Removal of VFD Ethernet Card	-\$3,718.00
7.	Removal of WIN 911	-\$31,855.00
8.	Removal of Ethermeters	-\$196,722.00
9.	Network Modification	-\$249,464.00
10.	Radio Purchase Modification	\$1,821.00
	Total Change in Contract Price This Change Order	-\$368,710.08

# II. CHANGE ORDER CONDITIONS:

- 1. The Completion Date established in the Contract, as signed or as modified by previous Change Orders, maintains the final Completion Date of May 31, 2026.
- 2. Any Increased Work to be performed under this Change Order shall be provided, performed, and completed in full compliance with, and as required by or pursuant to, the Contract, including any Specifications and Contract Drawings for the Increased Work and for Work of the same type as the Increased Work, and as specified in the preceding "Description of Changes Involved."
- 3. Unless otherwise provided herein, all Work included in this Change Order shall be guaranteed and warranted as set forth in, and Contractor shall not be relieved from strict compliance with, the guaranty and warranty provisions of the Contract.
- 4. All Work included in this Change Order shall be covered under the Bonds and the Required Coverages specified in the Contract. If the Contract Price, including this Change Order, exceeds the Contract Price set forth in the Contract, as signed, by twenty percent (20%), Contractor shall submit to Owner satisfactory evidence of such increased coverage under the Bonds if requested by Owner.

III.	ADJUS	TMENTS IN CONTRACT	PRICE:			
	1.	Original Contract Price	!	\$	16,443,000.	<u>00</u>
	2.	Net addition due to all previous Change Nos. 1 to 1	Orders	\$	30,133.0	<u>0</u>
	3.	Contract Price, not inc this Change Order	luding	\$	16,473,133.	<u>00</u>
	4.	<b>Reduction</b> to Contract Price due to this Chang		\$	-368,710.	<u>08</u>
	5.	Contract Price includir Change Order	g this	\$	16,104,422.	<u>92</u>
RECON	/MEND	ED FOR ACCEPTANCE:				
(	CONSUL	TING ENGINEERS:		Carollo Engineers		
			Ву:	Signature of Authorized Representative	()	Date
Contra	ctor tha	t this Change Order do	es not a	w, being first duly sworn uthorize or necessitate a more of the original Sub	n increase in the pr	
		CONTRACTOR:		Baxter & Woodman/Boll	er Construction, LLC	
			Ву:	Signature of Authorized Representative	()	Date
DuPAG	ie wate	R COMMISSION:				
			Ву:	Signature of Authorized Representative	( )	Date



Resolution #: R-4-23

**Account:** 01-60-772300 - \$250,000.00

**Approvals:** Author/Manager/Finance/Admin

RCB RCB CAP PDM

# REQUEST FOR BOARD ACTION

**Date:** 1/12/2023

**Description:** A Resolution Approving and Authorizing the General Manager to Enter

into an Agreement with Johnson Controls through Omnia Partners Public

Sector Purchasing Cooperative Contract #R200402

**Agenda Section:** Engineering & Construction

**Originating Department:** Operations

Account Numbers: 01-60-772300 (Not-to-Exceed \$250,000.00)

The existing Administration Building Roof-Top Chiller Units, installed in 2000, have outlived their useful life and have required numerous component repairs over the past several years.

Staff identified a Cooperative Purchasing arrangement with Johnson Controls for supply and installation services for the chiller removal, replacement and start-up services through Omnia Partners Public Sector Purchasing Cooperative Contract #R200402.

Commission Legal Counsel has previously vetted the Omnia Partners Public Sector Purchasing Agreement and has found the terms and conditions are acceptable, and the Commission may legally participate in the program.

The proposed improvements include two (2) new chiller units; chiller pumps and associated mechanical and electrical improvements. DWC Engineering and Operations Staff will be reviewing the work on the Commission's behalf to assure seamless coordination of activities including between Johnson Controls and the Commission's BAS contractor.

The Johnson Controls cost proposal dated January 5<sup>th</sup>, 2023, for the work is \$218,754.46, however Staff is requesting approval to allocate up to the budgeted amount of \$250,000.00 as contingency related to potential supply chain issues and unforeseen circumstance.

The Chiller Replacements are included in the FY-22/23 Management Budget as well as the 5-Year Capital Improvement Plan.

# **Recommended Motion:**

To adopt Resolution R-4-23

# **DUPAGE WATER COMMISSION**

# **RESOLUTION NO. R-4-23**

A RESOLUTION APPROVING AND AUTHORIZING THE GENERAL MANAGER TO ENTER INTO AN AGREEMENT WITH JOHNSON CONTROLS THROUGH OMNIA PARTNERS PUBLIC SECTOR PURCHASING COOPERATIVE CONTRACT #R200402

WHEREAS, The DuPage Water Commission's existing Administration Building Chiller System has been in operation since 2000 and has outlived its useful life; and

WHEREAS, The DuPage Water Commission Staff has investigated and assessed various means to replace the Chiller System; and

WHEREAS, The DuPage Water Commission Staff is recommending the purchase and installation of the Johnson Controls proposed solution; and

WHEREAS, the Board of Commissioners of the DuPage Water Commission, based on the representations of Staff, believes it is in the best interest of the Commission to authorize the General Manager to purchase and install the Johnson Controls proposed solution for the DuPage Water Commission via the Omnia Partners Public Sector Purchasing Cooperative Contract #R 200402 with Johnson Controls, for a cost Not-To-Exceed of \$250,000.00.

NOW, THEREFORE, BE IT RESOLVED by the Board of Commissioners of the DuPage Water Commission as follows:

SECTION ONE: The foregoing recitals are hereby incorporated herein as findings of the DuPage Water Commission.

SECTION TWO: That the General Manager to purchase and install the Johnson Controls solution as proposed on January 5, 2023, for the DuPage Water Commission via the Omnia Partners Public Sector Purchasing Cooperative Contract #R 170602 with Johnson Controls, for a cost Not-To-Exceed of \$250,000.00, without further act.

# **RESOLUTION NO. R-4-23**

<u>SECTION THREE</u>: This Resolution shall be in full force and effect from and after its adoption.

		Aye	Nay	Absent	Abstain
	Bouckaert, D.	,	,		
	Broda, J.				
	Fennell, J.				
	Gans, R.				
	Healy, J.				
	Novotny, D.				
	Pruyn, J.				
	Rush, K.				
	Russo, D.				
	Saverino, F.				
	Suess, P.				
	Van Vooren, D				
	Zay, J.				
	ADOPTED THIS	DAY OF			, 2023.
ATTEST:			Jai	mes Zay, Cha	irman
Danna Mundall	, Clerk				

Board/Resolutions/2023/R-4-23.docx



TO: Chris Bostick

Manager of Water Operations DuPage Water Commission 600 E Butterfield Rd

Elmhurst, Illinois 60126

**DATE:** January 5<sup>th</sup>, 2023

**PROJECT:** York Chiller Replacement

- Stock Option

Omnia Partners Contract No.

R2004002

Dear Chris,

The following is a proposal for the turnkey replacement of the existing York YCAL Chiller with a newer style York YCAL. The next available stock YCAL chiller is currently showing as 2/7/23; note that this cannot be reserved until a purchase order has been received by JCI.

# York YCAL Chiller Replacement:

The scope of work to include the following:

- LOTO of chillers and pumps
- Provide crane for demo and re installation of 2 roof mounted chiller
- · Demo of old piping connections at chillers
- Demo of old electrical connections at chillers
- Demo of old chilled water pumps
- Demo of piping connections at pumps
- Demo of electrical connection at pumps
- Furnish and install 2 new chillers and 2 chilled water pumps
- Furnish and install necessary piping revisions
- Furnish and install necessary electrical revisions
- Furnish and install necessary of piping insulation
- Pre and post read on pumps
- Start up on new 2 chillers and 2 pumps

# Exclusions:

- Testing and removal of any asbestos, or lead paint
- Permits and fees
- Premium time
- Painting, roof cutting or patching
- Escalation
- Structural steel, dumpsters
- · Security, fire, or controls systems

- Temporary heat or cooling
- Damage to pavement from crane
- Expedited shipping fees
- MBE or WBE participation
- Liquidated damages
- Customer downtime
- Code updates for existing systems

# Clarifications:

• The stock chiller option is unable to be provided with the power factor correction capacitors that are available on the made-to-order. Field modifications to add this option void the manufacturer warranty.

Total Cost of the Above Scope of Work:

Two Hundred Eighteen Thousand Seven Hundred Fifty-Four Dollars and 46/100......\$ 218,754.46

Sincerely,

Gabriele Manley
Gabriele Manley

Sales Engineer (630) 319-9870 Johnson Controls

gabriele.manley@jci.com





(IMPORTANT): This proposal incorporates by reference the terms and conditions which are attached to this document. All work is to be performed Monday through Friday during normal Johnson Controls, Inc. (JCI) business hours unless otherwise noted. This proposal, or any accepted alternates, are hereby accepted by Customer, and JCI is authorized to proceed with the work; subject, however, to credit approval by JCI, Milwaukee, Wisconsin.

#### TERMS AND CONDITIONS

By accepting this proposal, Customer agrees to be bound by the following terms and conditions:

- 1. SCOPE OF WORK. This proposal is based upon the use of straight time labor only. Plastering, patching, and painting are excluded. Disinfecting of chiller condenser and cooling tower water systems and components for biohazards, such as but not limited to Legionella, are excluded unless otherwise specifically stated in this agreement. In-line duct and piping devices, including, but not limited to valves, dampers, humidifiers, wells, taps, flow meters, orifices, etc., if required hereunder to be furnished by JCI, shall be distributed and installed by others under JCI's supervision but at no additional cost to JCI. Customer agrees to provide JCI with required field utilities (electricity, toilets, drinking water, project hoist, elevator service, etc.) without charge. JCI agrees to keep the job site clean of debris arising out of its own operations. Customer shall not back charge JCI for any costs or expenses without JCI's written consent. Unless specifically noted in the statement of the scope of work or services undertaken by JCI under this agreement, JCI's obligations under this agreement expressly exclude any language or provision of the agreement elsewhere contained which may authorize or empower the Customer to change, modify, or alter the scope of work or services to be performed by JCI and shall not operate to compel JCI to perform any work relating to Hazards or Biohazards, such as but not limited to Legionella, without JCI's express written consent.
- 2. INVOICE AND PAYMENTS. JCI may invoice Customer monthly for all materials delivered to the job site or to an off-site storage facility and for all work performed on-site and off-site. Customer shall pay JCI at the time Customer signs this agreement an advance payment equal to [10%] of the contract price, which advance payment shall be credited against the final payment (but not any progress payment) due hereunder. Unless otherwise agreed to by the parties, payment is due to JCI upon Customer's receipt of JCI's invoice. Such payment is a condition precedent to JCI's obligation to perform any work under this agreement. Invoices shall be paid by Customer via electronic delivery via EFT/ACH. Invoicing disputes must be identified by Customer in writing within 21 days of the date of the invoice. Payment of any disputed amounts are due and payable upon resolution of such dispute. Customer acknowledges and agrees that timely payments of the full amounts listed on invoices is an essential term of this Agreement and Customer's failure to make payment in full when due is a material breach of this Agreement. Customer further acknowledges that if there is any amount outstanding on an invoice; it is material to JCI and will give JCI, without prejudice to any other right or remedy, the right to, without notice: (i) suspend, discontinue or terminate performing any services and/or withhold further deliveries of equipment and other materials, terminate or suspend any unpaid software licenses, and/or suspend JCI's obligations under or terminate this Agreement; and (ii) charge Customer interest on the amounts unpaid at a rate equal to the lesser of one and one half (1.5) percent per month or the maximum rate permitted under applicable law, until payment is made in full. JCI's election to continue providing future services does not, in any way diminish JCI's right to terminate or suspend services or exercise any or all rights or remedies under this Agreement. JCI shall not be liable for any damages, claims, expenses, or liabilities arising from or relating to suspension of services for non-payment. In the event that there are exigent circumstances requiring services or the JCI otherwise performs services at the premises following suspension, those services shall be governed by the terms of this Agreement unless a separate contract is executed. If Customer disputes any late payment notice or JCI's efforts to collect payment. Customer shall immediately notify JCI in writing and explain the basis of the dispute. Customer will pay all of JCI's reasonable collection costs (including legal fees and expenses). In the event of Customer's default, the balance of any outstanding amounts will be immediately due and payable. Lien waivers will be furnished upon request, as the work progresses, to the extent payments are received.
- **3.** MATERIALS. If the materials or equipment included in this proposal become temporarily or permanently unavailable for reasons beyond the control and without the fault of JCI, then in the case of such temporary unavailability, the time for performance of the work shall be extended to the extent thereof, and in the case of permanent unavailability, JCI shall (a) be excused from furnishing said materials or equipment, and (b) be reimbursed for the difference between the cost of the materials or equipment permanently unavailable and the cost of a reasonably available substitute therefore.
- **4. EQUIPMENT WARRANTY.** JCI warrants that equipment manufactured or labeled by JCI shall be free from defects in material and workmanship arising from normal usage for a period of one year. No warranty is provided for third-party products and equipment installed or furnished by JCI. Such products and equipment are provided with the third party manufacturer's warranty to the extent available, and JCI will transfer the benefits, together with all limitations, of that manufacturer's warranty to Customer.\_All transportation charges incurred in connection with the warranty for equipment and/or materials not installed by JCI shall be borne by Customer. These warranties shall not extend to any equipment that has been abused, altered, misused or repaired by Customer or third parties without the supervision of and prior written approval of JCI, or if JCI serial numbers or warranty date decals have been removed or altered. Customer must promptly report any failure of the equipment to JCI in writing.
- **5. LIMITED WARRANTY.** JCI warrants its workmanship or that of its agents (Technicians) in relation to installation of equipment for a period of ninety (90) days from date of installation. Customer shall bear all labor costs associated with replacement of failed equipment still under JCI's equipment warranty or the original manufacturer's warranty, but outside the terms of this express labor

- warranty. All warranty labor shall be executed on normal business days during JCI normal business hours. These warranties do not extend to any equipment which has been repaired by others, abused, altered, or misused in any way, or which has not been properly and reasonably maintained. THESE WARRANTIES ARE IN LIEU OF ALL OTHER WARRANTIES, EXPRESSED OR IMPLIED, INCLUDING BUT NOT LIMITED TO THOSE OF MERCHANTABILITY AND FITNESS FOR A SPECIFIC PURPOSE. UNDER NO CIRCUMSTANCES SHALL JCI BE LIABLE FOR ANY SPECIAL, INDIRECT, OR CONSEQUENTIAL DAMAGES ARISING FROM OR RELATING TO ANY DEFECT IN MATERIAL OR WORKMANSHIP OF EQUIPMENT OR THE PERFORMANCE OF SERVICES. JCI makes no and specifically disclaims all representations or warranties that the services, products, software or third party product or software will be secure from cyber threats, hacking or other similar malicious activity, or will detect the presence of, or eliminate, treat, or mitigate the spread, transmission, or outbreak of any pathogen, disease, virus or other contagion, including but not limited to COVID 19.
- **6. LIABILITY.** To the maximum extent permitted by law, in no event shall JCI and its affiliates and their respective personnel, suppliers and vendors ("JCI Parties") be liable to you or any third party under any cause of action or theory of liability even if advised of the possibility of such damages, for any: (a) special, incidental, consequential, punitive, or indirect damages; (b) lost profits, revenues, data, customer opportunities, business, anticipated savings, or goodwill; (c) business interruption; or (d) data loss or other losses arising from viruses, ransomware, cyber-attacks or failures or interruptions to network systems. In any case, the entire aggregate liability of the JCI Parties under this proposal for all damages, losses, and causes of action (whether in contract, tort (including negligence), or otherwise) shall be limited to the amounts payable to JCI hereunder.
- 7. COVID-19 Vaccination. JCI expressly disclaims any requirement, understanding or agreement, express or implied, included directly or incorporated by reference, in any Customer purchase order, solicitation, notice or otherwise, that any of JCI's personnel be vaccinated against Covid-19 under any federal, state/provincial or local law, regulation or order applicable to government contracts or subcontracts, including, without limitation, Presidential Executive Order 14042 ("Ensuring Adequate COVID Safety Protocols for Federal Acquisition Regulation (FAR) 52.223-99 ("Ensuring Adequate COVID Safety Protocols for Federal Contractors"). Any such requirement shall only apply to JCI's personnel if and only to the extent contained in a written agreement physically signed by an authorized officer of JCI.
- **8. TAXES.** The price of this proposal does not include duties, sales, use, excise, or other taxes, unless required by federal, state, or local law. Customer shall pay, in addition to the stated price, all taxes not legally required to be paid by JCl or, alternatively, shall provide JCl with acceptable tax exemption certificates. JCl shall provide Customer with any tax payment certificate upon request and after completion and acceptance of the work.
- **9. DELAYS.** JCI shall not be liable for any delay in the performance of the work resulting from or attributed to acts of circumstance beyond JCI's control, including but not limited to; acts of God, fire, riots, labor disputes, conditions of the premises, acts or omissions of the Customer, Owner, or other Contractors or delays caused by suppliers or subcontractors of JCI, etc.
- 10. COMPLIANCE WITH LAWS. JCI shall comply with all applicable federal, state, and local laws and regulations, and shall obtain all temporary licenses and permits required for the prosecution of the work. Licenses and permits a permanent nature shall be procured and paid for by the Customer.
- 11. PRICING. JCI may increase prices upon notice to the Customer to reflect increases in material and labor costs. Prices for products covered by this Agreement may be adjusted by JCI, upon notice to Customer at any time prior to shipment and regardless of Customer's acceptance of JCI's proposal or quotation, to reflect any increase in JCI's cost of raw materials (e.g., steel, aluminum) inability to secure Products, changes or increases in law, labor, taxes, duties, tariffs or quotas, acts of government, any similar charges, or to cover any extra, unforeseen and unusual cost elements.
- 12. DISPUTES. All disputes involving more than \$15,000.00 shall be resolved by arbitration in accordance with the rules of the American Arbitration Association. The prevailing party shall recover all legal costs and attorneys' fees incurred as a result. Nothing here shall limit any rights under construction lien laws.
- 13. INSURANCE. Insurance coverage in excess of JCI's standard limits will be furnished when requested and required. No credit will be given or premium paid by JCI for insurance afforded by others.
- **14. INDEMNITY.** The Parties hereto agree to indemnify each other from any and all liabilities, claims, expenses, losses or damages, including attorney's fees which may arise in connection with the execution of the work herein specified and which are caused, by the negligent act or omission of the indemnifying Party.
- **15. CUSTOMER RESPONSIBILITIES.** Customer is solely responsible for the establishment, operation, maintenance, access, security and other aspects of its computer network ("Network") and shall



3007 Malmo Drive, Arlington Heights, IL 60005 Phone (847) 364-1500 ● Fax (847) 354-1536



supply Johnson Controls secure Network access for providing its services. Products networked, connected to the internet, or otherwise connected to computers or other devices must be appropriately protected by Customer and/or end user against unauthorized access. Customer is responsible to take appropriate measures, including performing back-ups, to protect information, including without limit data, software, or files (collectively "Data") prior to receiving the service or products.

16. FORCE MAJEURE. JCI shall not be liable, nor in breach or default of its obligations under this proposal, for delays, interruption, failure to render services, or any other failure by JCI to perform an obligation under this proposal, where such delay, interruption or failure is caused, in whole or in part, directly or indirectly, by a Force Majeure Event. A "Force Majeure Event" is a condition or event that is beyond the reasonable control of JCI, whether foreseeable or unforeseeable, including, without limitation, acts of God, severe weather (including but not limited to hurricanes, tornados, severe snowstorms or severe rainstorms), wildfires, floods, earthquakes, seismic disturbances, or other natural disasters, acts or omissions of any governmental authority (including change of any applicable law or regulation), epidemics, pandemics, disease, viruses, quarantines, or other public health risks and/or responses thereto, condemnation, strikes, lock-outs, labor disputes, an increase of 5% or more in tariffs or other excise taxes for materials to be used on the project, fires, explosions or other casualties, thefts, vandalism, civil disturbances, insurrection, mob violence, riots, war or other armed conflict (or the serious threat of same), acts of terrorism, electrical power outages, interruptions or degradations in telecommunications, computer, network, or electronic communications systems. data breach, cyber-attacks, ransomware, unavailability or shortage of parts, materials, supplies, or transportation, or any other cause or casualty beyond the reasonable control of JCI. If JCI's performance of the work is delayed, impacted, or prevented by a Force Majeure Event or its continued effects, JCI shall be excused from performance under this proposal. Without limiting the generality of the foregoing, if JCI is delayed in achieving one or more of the scheduled milestones set forth in this proposal due to a Force Majeure Event, JCI will be entitled to extend the relevant completion date by the amount of time that JCI was delayed as a result of the Force Majeure Event, plus such additional time as may be reasonably necessary to overcome the effect of the delay. To the extent that the Force Majeure Event directly or indirectly increases JCI's cost to perform the services, Customer is obligated to reimburse JCI for such increased costs, including, without limitation, costs incurred by JCI for additional labor, inventory storage, expedited shipping fees, trailer and equipment rental fees, subcontractor fees or other costs and expenses incurred by JCI in connection with the Force Maieure Event.

17. SAFETY, HEALTH AND HAZARDOUS MATERIALS. The Parties hereto agree to notify each other immediately upon becoming aware of an inspection under, or any alleged violation of the, Occupational Safety and Health Act relating in any way to the project or project site. ACM [Hazardous Materials: Customer shall supply Johnson Controls with any information in its possession relating to the presence of asbestos-containing materials ("ACM") or hazardous materials at any of its facilities where JCl's undertakes any Work or Services that may result in the disturbance of ACM or hazardous materials. JCl shall not be responsible for abatement and/or removal and disposal of hazardous materials or ACM. If either Customer or JCl becomes aware of or suspects the presence of ACM or hazardous materials that may be disturbed by JCl's Work or Services, JCl shall immediately stop all work until such ACM or hazardous or unsafe condition is rectified by Owner and Owner so notifies JCl in writing that work can safely be resumed, based on test conducted by a licensed testing organization. Timetables for delivery of JCl's products or services and the contract price shall be adjusted appropriately for any associated delay.

**18. ONE-YEAR CLAIMS LIMITATION.** No claim or cause of action, whether known or unknown, shall be brought against JCI more than one year after the claim first arose. Except as provided for herein, JCI's claims must also be brought within one year. Claims for unpaid contract amounts are not subject to the one-year limitation.

19. DIGITAL ENABLED SERVICES. If JCI provides Digital Enabled Services under this Agreement, these Digital Enabled Services require the installation and deployment of site assessment tools and the collection, transfer and ingestion of building, equipment, system time series, and other data to JCI's cloud-hosted software applications. DIGITAL ENABLED SERVICES mean services provided hereunder that employ JCI software and cloud-hosted software offerings and tools to improve and enable such services. Digital Enabled Service may include, but are not limited to, (a) remote inspection, (b) advanced equipment fault detection and diagnostics, and (c) data dashboarding and health reporting. Customer owns all the right, title and interest in and to the Customer data. Customer consents to the installation and deployment of site assessment tools and the collection, transfer and ingestion and use of such data by JCI to enable JCI to provide, maintain, protect and improve the Digital Enabled Services and JCI's products and services. Customer acknowledges that, while Digital Enabled Services generally improve equipment performance and services, Digital Enabled Services do not prevent all potential malfunction, insure against all loss, or guarantee a certain level of performance and that JCI shall not be responsible for any injury, loss, or damage caused by any act or omission of JCI related to or arising from the monitoring of the equipment under Digital Enabled Services. Certain equipment sold hereunder includes by default JCI's Connected Equipment Services. Digital Enabled Services may be on by default and the remote connection will continue to connect to Customer's Equipment through the full equipment lifecycle, unless Customer

specifically requests in writing that JCI disable the remote connection or JCI discontinues or removes such remote connection. If Customer's equipment includes Digital Enabled Services, JCI will provide a cellular modem or other gateway device ("Gateway Device") owned by JCI or Customer will supply a network connection suitable to establish a remote connection with Customer's applicable equipment to permit JCI to perform Digital Enabled Services. For certain subscriptions, Customer will be able to access equipment information from a mobile or smart device using Digital Enabled Service's mobile or web application. Any Gateway Devices provided hereunder shall remain JCI's property, and JCI may upon reasonable notice access and remove such Gateway Device and discontinue services in accordance with the Software Terms. If Customer does not permit JCI to connect via a connection validated by JCI for the equipment or the connection is disconnected by Customer, and a service representative must therefore be dispatched to the Customer site, then the Customer shall pay JCI at JCI's then-current standard applicable contract regular time and/or overtime rate for services performed by the service representative.

20. JCI DIGTAL SOLUTIONS. Use, implementation, and deployment of the software and cloud-hosted software products ("Software") offered under these terms shall be subject to, and governed by, JCI's standard terms for such Software and Software related professional services in effect from time to time at <a href="https://www.johnsoncontrols.com/techterms">https://www.johnsoncontrols.com/techterms</a> (collectively, the "Software Terms"). Applicable Software Terms are incorporated herein by this reference. Other than the right to use the Software as set forth in the Software Terms, JCI and its licensors reserve all right, title, and interest (including all intellectual property rights) in and to the Software and improvements to the Software. The Software that is licensed hereunder is licensed subject to the Software Terms and not sold. If there is a conflict between the other terms herein and the Software Terms, the Software Terms shall take precedence and govern with respect to rights and responsibilities relating to the Software, its implementation and deployment and any improvements thereto. Notwithstanding any other provisions of this Agreement, unless otherwise set forth in the applicable order, quote, proposal or purchase documentation, the following terms apply to Software that is provided to Customer on a subscription basis (i.e., a time limited license or use right), (each a "Software Subscription"):

Each Software Subscription provided hereunder will commence on the date the initial credentials for the Software are made available (the "Subscription Start Date") and will continue in effect until the expiration of the subscription term noted in the applicable order, quote, proposal or purchase documentation. At the expiration of the Software Subscription, such Software Subscription will automatically renew for consecutive one (1) year terms (each a "Renewal Subscription Term"), unless either party provides the other party with a notice of non-renewal at least ninety (90) days prior to the expiration of the then-current term. To the extent permitted by applicable law, Software Subscriptions purchases are non-cancelable and the sums paid nonrefundable. Fees for Software Subscriptions shall be paid annually in advance, invoiced on the Subscription Start Date and each subsequent anniversary thereof. Customer shall pay all invoiced amounts within thirty calendar days after the date of invoice. Payments not made within such time period shall be subject to late charges as set forth in the Software Terms. Unless otherwise agreed by the parties in writing, the subscription fee for each Renewal Subscription Term will be priced at Johnson Controls' then-applicable list price for that Software offering. Any use of Software that exceeds the scope, metrics or volume set forth in this Agreement and applicable SOW will be subject to additional fees based on the date such excess use began.

21. Privacy. Company as <u>Processor</u>: Where JCI factually acts as Processor of Personal Data on behalf of Customer (as such terms are defined in the DPA) the terms at <a href="www.johnsoncontrols.com/dpa">www.johnsoncontrols.com/dpa</a> ("DPA") shall apply. Company as <u>Controller</u>: JCI will collect, process and transfer certain personal data of Customer and its personnel related to the business relationship between it and Customer (for example names, email addresses, telephone numbers) as controller and in accordance with JCI's Privacy Notice at <a href="https://www.johnsoncontrols.com/privacy">https://www.johnsoncontrols.com/privacy</a>. Customer acknowledges JCI's Privacy Notice and strictly to the extent consent is mandatorily required under applicable law, Customer consents to such collection, processing and transfer. To the extent consent to such collection, processing and transfer by JCI is mandatorily required from Customer's personnel under applicable law, Customer warrants and represents that it has obtained such consent.

22. ENTIRE AGREEMENT. This proposal, upon acceptance, shall constitute the entire agreement between the parties and supersedes any prior representations or understandings. Customer acknowledges and agrees that any purchase order issued by Customer in connection with this Agreement is intended only to establish payment authority for Customer's internal accounting purposes and shall not be considered to be a counteroffer, amendment, modification, or other revision to the terms of this Agreement. No term or condition included or referenced in Customer's purchase order will have any force or effect and these terms and conditions shall control. Customer's acceptance of any Services shall constitute an acceptance of these terms and conditions. Any proposal for additional or different terms, whether in Customer's purchase order or any other document, unless expressly accepted in writing by JCI, is hereby objected to and rejected.

23. CHANGES. No change or modification of any of the terms and conditions stated herein shall be binding upon JCI unless accepted by JCI in writing.





Resolution #: R-5-23

**Account:** 01-60-685600-NTE \$100,000

**Approvals:** Author/Manager/Finance/Admin

RCB RCB CAP PDN

# REQUEST FOR BOARD ACTION

**Date:** 1/12/2023

**Description:** A Resolution Requesting Suspension of Purchasing Procedures and

Authorizing the General Manager to Purchase Residual Chlorine Analyzers

from a Sole Source Manufacturer

**Agenda Section:** Engineering & Construction

**Originating Department:** Operations

Since start-up, the Commission has employed Residual Chlorine Analyzers manufactured by the Hach Chemical Company. The Commission has purchased, installed, and maintained Hach Model Cl17 in several remote locations to monitor chlorine residuals throughout the distribution system and Staff desires to purchase additional Hach Cl17 units to improve water quality surveillance.

Maintaining adequate chlorine residuals throughout the Commission's distribution system is mandated by the Illinois Environmental Protection Agency, and the addition of selected surveillance points will enhance the ability to comply with the regulations and ensure the continued supply of safe drinking water throughout the system. In addition, the installation of more surveillance points will provide critical data for determining the age of the water throughout the distribution system and improved calibration and utilization of the Commission's Hydraulic Model.

Staff recommends to purchase and install additional six (6) Hach Cl17's in Fiscal Year 22/23, including all appurtenances, reagents and warranties at a cost of \$45,249.84. Approval of this Resolution would also approve the purchase of 6 additional Hach CL17's in Fiscal Year 23/24, which the proposed FY-23/24 Management Budget will be brought forth for consideration at the February 16, 2023 Commission Meeting. Therefore, staff recommends approval of this items in the amount of \$100K to accommodate any price changes that may occur within the next year, pending budget approval.

# **Recommended Motion:**

To Suspend Commission Purchasing Procedures and Authorize the General Manager to Purchase Hach CL17 Residual Chlorine Analyzers and Appurtenances from the Sole Source Manufacturer Hach Chemical Company in Fiscal Year 22/23 and FY 23/24 in an amount not to exceed \$100,000.

# **DUPAGE WATER COMMISSION**

# **RESOLUTION NO. R-5-23**

A RESOLUTION SUSPENDING THE PURCHASING PROCEDURES
AND AUTHORIZING THE GENERAL MANAGER TO PURCHASE RESIDUAL CHLORINE ANALYZERS FROM A
SOLE SOURCE MANUFACTURER

WHEREAS, the Commission was formed and exists pursuant to the Water Commission Act of 1985, 70 ILCS 3720/0.01 et seq., and Division 135 of Article 11 of the Illinois Municipal Code, 65 ILCS 5/11-135-1 et seq., for the purpose of securing an adequate source and supply of water for its customers; and

WHEREAS, the Commission desires to purchase Hach Cl17 Residual Chlorine Analyzers and appurtenances from the Hach Chemical Company; and

WHEREAS, for ease of maintenance, the commonality of parts and reagents, Staff wishes to directly purchase and install several Hach Residual Chlorine Analyzers and appurtenances over the current and subsequent Fiscal Years; and

WHEREAS, the Hach Chemical Company has supplied Residual Chlorine Analyzers since the original start-up of the Commission water system ;

NOW, THEREFORE, BE IT RESOLVED by the Board of Commissioners of the DuPage Water Commission as follows:

<u>SECTION ONE</u>: The foregoing recitals are hereby incorporated herein and made a part hereof as findings of the Board of Commissioners of the DuPage Water Commission.

SECTION TWO: The General Manager is hereby authorized to purchase Hach CL17 Residual Chlorine Analyzers and Appurtenances from the Sole Source Manufacturer Hach Chemical Company in Fiscal Year 22/23 and FY 23/24 in an amount not to exceed \$100,000.

# **RESOLUTION NO. R-5-23**

<u>SECTION THREE</u>: This Resolution shall be in full force and effect from and after its adoption.

		Aye	Nay	Absent	Abstain
	Bouckaert, D.				
	Broda, J.				
	Fennell, J.				
	Gans, R.				
	Healy, J.				
	Novotny, D.				
	Pruyn, J.				
	Rush, K.				
	Russo, D.				
	Saverino, F.				
	Suess, P.				
	VanVooren, D.				
	Zay, J.				
	ADOPTED THIS	DAY OF			, 2023.
ATTEST:			Jai	mes Zay, Chai	rman
 Danna Mundal	, Clerk				

Board/Resolutions/2023/R-5-23.docx



# Quotation

**Quote Number: 100852969v1**Use quote number at time of order to ensure that you receive prices quoted

Hach PO Box 608

Loveland, CO 80539-0608

Phone: (800) 227-4224 Email: quotes@hach.com Website: www.hach.com

Quote Date: 01-Dec-2022 Quote Expiration: 30-Jan-2023

DU PAGE WATER COMMISSION 600 E BUTTERFIELD RD SVC ENTRANCE OF BUTTERFILED RD ELMHURST, IL 60126-4642

Name: Jason Unger Phone: 630-834-0100 Email: unger@dpwc.org

Customer Account Number: 157532

Sales Contact: Trace Hudson Email: trace.hudson@hach.com Phone: 630-524-3860

# **PRICING QUOTATION**

Line	Part Number	Description	Qty	Net Unit Price	Extended Price
1	8572400	CL17sc Colorimetric Chlorine Analyzer with Pressure Regulator Installation Kit, w/o Reagents. Standard lead time 5 days.	6	3,245.00	19,470.00
2	LXV525.99A11551	SC4500 Controller, Prognosys, 5x mA Output, 2 digital Sensors, 100-240 VAC, without power cord. Standard lead time 10 days.	6	3,056.00	18,336.00
3	WRTUPGCL17SC	WarrantyPlus Service Partnership provides full coverage, including parts, labor, and travel for instrument startup, one preventative maintenance visit, and on-site repairs with priority status.	6	807.00	4,842.00
4	WRTUPGSC4500	WarrantyPlus Partnership provides full coverage, including parts, labor, and travel for instrument startup or one preventative maintenance visit, and onsite repairs with priority status.	6	274.00	1,644.00
5	2556900	Free Chlorine Reagent Set for chlorine analyzer CL17/CL17sc. Standard lead time 5 days.	18	75.00	1,350.00
		Shipping on orders over 10K is 2.5% of total, PPA			
				Grand Total	\$ 45,642.00

# **TERMS OF SALE**

Freight: Ground Prepay and Add FCA: Hach's facility

# ALL LEAD TIMES ARE ESTIMATED AND NOT GUARANTEED.

All purchases of Hach Company products and/or services are expressly and without limitation subject to Hach Company's Terms & Conditions of Sale ("Hach TCS"), incorporated herein by reference and published on Hach Company's website at www.hach.com/terms. Hach TCS are contained directly and/or by reference in Hach's offer, order acknowledgment, and invoice documents. The first of the following acts constitutes an acceptance of Hach's offer and not a counteroffer and creates a contract of sale "Contract" in accordance with the Hach TCS: (i) Buyer's issuance of a purchase order document against Hach's offer; (ii) acknowledgement of Buyer's order by Hach; or (iii) commencement of any performance by Hach pursuant to Buyer's order. Provisions contained in Buyer's purchase documents (including electronic commerce interfaces) that materially alter, add to or subtract

from the provisions of the Hach TCS are not part of the Contract.

Due to International regulations, a U.S. Department of Commerce Export License may be required. Hach reserves the right to approve specific shipping agents. Wooden boxes suitable for ocean shipment are extra. Specify final destination to ensure proper documentation and packing suitable for International transport. In addition, Hach may require: 1). A statement of intended end-use; 2). Certification that the intended end-use does not relate to proliferation of weapons of mass destruction (prohibited nuclear end use, chemical / biological weapons, missile technology); and 3). Certification that the goods will not be diverted contrary to U.S. and/or applicable laws in force in Buyer's jurisdiction.

#### ORDER TERMS

Terms are Subject to Credit Review

In order for Hach to process the order as quickly as possible, please provide the following information.

- · Complete Billing address.
- · Complete Shipping address
- Part numbers and quantities of items being ordered.
- Please reference the quotation number on your purchase order

If the order is over \$25,000 Hach will also require the following additional information.

Pricing

- Purchase Order Number
- Freight terms and INCO term FOB Origin or FCA Shipping Point
- · Required delivery date
- Vendor name should specify "Hach Company" with the Loveland address: o Hach, PO Box 389, Loveland, CO 80539
- Credit terms of payment. Default payment terms are Net 30.
- · Indicate if order needs to ship complete or if it can ship partial.
- Tax status
- Special invoicing instructions

Sales tax is not included on quote. Applicable sales tax will be added to the invoice based on the U.S. destination, if applicable provide a resale/exemption certificate.

Shipments will be prepaid and added to invoices unless otherwise specified.

Equipment quoted operates with standard U.S. supply voltage

Hach standard terms and conditions apply to all sales.

Additional terms and conditions apply to orders for service partnerships

Prices do not include delivery of product. Reference attached Freight Charge Schedule and Collect Handling Fees.

Standard lead time is 30 days.

This Quote is good for a one time purchase

Virtual and/or on-site training must be scheduled/completed within 30 days of order, or the price will be subject to change.

Sales Contact:

Name: Trace Hudson

Title: Regional Sales Manager

630-524-3860 Phone:

Fmail: trace.hudson@hach.com



# **HACH COMPANY**

#### Headquarters

P.O. Box 389 5600 Lindbergh Drive Loveland, CO 80539-0389

#### **Purchase Orders**

PO Box 608

Loveland, CO 80539-0608

Quotation Addendum WebSite: www.hach.com

#### U.S.A.

Phone: 800-227-4224
Fax: 970-669-2932
E-Mail: orders@hach.com

quotes@hach.com techhelp@hach.com

#### **Export**

Phone: 970-669-3050 Fax: 970-461-3939 Email: intl@hach.com

#### Remittance

2207 Collections Center Drive Chicago, IL 60693

#### Wire Transfers

Bank of America 231 S. LaSalle St. Chicago, IL 60604 Account: 8765602385 Routing (ABA): 071000039

# **ADVANTAGES OF WORKING WITH HACH**



# Hach Service

Protect your investment & peace of mind

- A global partner who understands your needs
- Delivers timely, high-quality service you can trust
- ✓ Provides team of unique experts to help you maximize instrument uptime
- ✓ Ensure data integrity
- ✓ Maintain operational stability
- ✓ Reduce compliance risk

•

# Pick&Ship™

Pick&Ship™ Program offers a better way to keep your supplies in stock

- Convenience of one purchase order for the entire year
- Flexibility to change, cancel or create new orders
- Savings from locking in prices & thus avoiding price surges and rush charges
- ✓ **Peace of mind** with automatic, reliable shipments just as you need them

www.Hach.com/pickandship

# **Technical Support**

Provides post-sale instrumentation and application support

- Hach's highly skilled Technical Support staff is dedicated to helping you resolve technical issues before, during and after the sale.
- Available via phone, e-mail, or live online chat at Hach.com!
- √ Fast access to answers at <a href="https://support.hach.com">https://support.hach.com</a>
- ✓ Toll-free phone: 800-227-4224
- ✓ E-mail: techhelp@hach.com

www.Hach.com

# ADVANTAGES OF SIMPLIFIED SHIPPING AND HANDLING

# Safe & Fast Delivery

 Receive tracking numbers on your order acknowledgement

www.hach.com/service-contracts

✓ Hach will assist with claims if an order is lost or damaged in shipment

# Save Time - Less Hassle

- No need to set up deliveries for orders or to schedule pickup
- Hach ships order as product is available, at no additional charge, when simplified shipping and handling is used.

# Save Money

- ✓ No additional invoice to process save on time and administrative costs
- Only pay shipping once, even if multiple shipments are required

STANDARD SIMPLIFIED SHIPPING AND HANDLING CHARGES 1, 2, 3, 4 Pricing Effective 4/11/2020							Collect <sup>4</sup>
Total Price of Merchandise Ordered	Standard Surface (Mainland USA)	Second Day Delivery (Mainland USA)	Next Day Delivery (Mainland USA)	Second Day Delivery (Alaska & Hawaii)	Next Day Delivery (Alaska & Hawaii)		Handling Fee Effective 4/11/2020
\$0.00 - \$49.99	\$17.99	\$44.99	\$83.90	\$72.21	\$137.27		\$13.47
\$50.00 - \$149.99	\$28.59	\$84.27	\$159.00	\$120.84	\$229.73	1 [	\$13.85
\$150.00 - \$349.99	\$50.22	\$133.98	\$272.91	\$169.07	\$329.04	1 ľ	\$14.72
\$350.00 - \$649.99	\$69.95	\$182.91	\$363.75	\$228.65	\$442.76	1 ľ	\$15.48
\$650.00 - \$949.99	\$88.16	\$191.13	\$399.98	\$236.66	\$446.10	1 ľ	\$16.04
\$950.00 - \$1,999.99	\$110.91	\$235.85	\$498.69	\$280.67	\$543.06	1 ľ	\$17.52
\$2,000.00-\$3,999.99	\$128.04	\$250.64	\$513.44	\$291.54	\$554.54	1 ľ	\$20.22
\$4,000.00-\$5,999.99	\$148.44	\$260.33	\$538.23	\$292.89	\$570.53	1 ľ	\$24.90
\$6,000.00-\$7,999.99	\$175.40	\$296.40	\$612.84	\$323.07	\$622.86	1 ľ	\$29.04
\$8,000.00-\$9,999.99	\$200.15	\$336.83	\$658.19	\$360.41	\$683.52	1 1	\$33.51
Over\$10,000	2.5% of Net Order Value	4.5% of Net Order Value	7% of Net Order Value	4.5% of Net Order Value	7% of Net Order Value		\$51.84

- 1 Shipping & Handling charges shown are only applicable to orders billing and shipping to U.S. destinations. Shipping & Handling charges will be prepaid and added to invoice. Shipping & Handling for the Pick&Ship Program is charged on each shipment release and is based on the total price of each shipment release. Shipping & Handling charges are subject to change without notice.
- Additional Shipping & Handling charges will be applied to orders containing bulky and/or especially heavy orders. Refrigerated and all weather Samplers do not qualify for simplified Shipping & Handling charges, and are considered heavy products. Dissolved Oxygen Sensors can be damaged if exposed to temps below freezing, causing sensor failure. Must be shipped over night or 2nd day air during the cold weather months.
- 3 Orders shipping to Alaska or Hawaii: Additional Shipping & Handling charges may be applied at time of order processing. Second Day and Next Day delivery is not available to all destinations.
- 4 Hach Company will assess a collect handling fee on orders with collect shipping terms. This handling fee covers the additional costs that Hach Company incurs from processing and managing collect shipments.

Due to variations in component characteristics, regulatory transportation requirements and/or associated shipping and handling costs, individual kit components may or may not be packaged together in a single carton at time of final packaging and shipping.

# **SALES TAX**

Sales Tax is not included in the attached quotation. Applicable sales and usage taxes will be added to your invoice, at the time of order, based on U.S. destination of goods, unless a valid resale/exemption certificate for destination state is provided to the above address or fax number, attention of the Tax Dept.

#### TERMS & CONDITIONS OF SALE FOR HACH COMPANY PRODUCTS AND SERVICES

This document sets forth the Terms & Conditions of Sale for goods manufactured and/or supplied, and services provided, by Hach Company of Loveland, Colorado ("Hach") and sold to the original purchaser thereof ("Buyer"). Unless otherwise specifically stated herein, the term "Hach" includes only Hach Company and none of its affiliates. Unless otherwise specifically stated in a previously-executed written purchase agreement signed by authorized representatives of Hach and Buyer, these Terms & Conditions of Sale establish the rights, obligations and remedies of Hach and Buyer which apply to this offer and any resulting order or contract for the sale of Hach's goods and/or services ("Products").

- 1. APPLICABLE TERMS & CONDITIONS: These Terms & Conditions of Sale are contained directly and/or by reference in Hach's offer, order acknowledgment, and invoice documents. The first of the following acts constitutes an acceptance of Hach's offer and not a counteroffer and creates a contract of sale ("Contract") in accordance with these Terms & Conditions: (i) Buyer's issuance of a purchase order document against Hach's offer; (ii) acknowledgement of Buyer's order by Hach; or (iii) commencement of any performance by Hach pursuant to Buyer's order. Provisions contained in Buyer's purchase documents (including electronic commerce interfaces) that materially alter, add to or subtract from the provisions of these Terms & Conditions of Sale are not a part of the Contract.
- 2. CANCELLATION: Buyer may cancel goods orders subject to fair charges for Hach's expenses including handling, inspection, restocking, freight and invoicing charges as applicable, provided that Buyer returns such goods to Hach at Buyer's expense within 30 days of delivery and in the same condition as received. Buyer may cancel service orders on ninety (90) day's prior written notice and refunds will be prorated based on the duration of the service plan. Inspections and re-instatement fees may apply upon cancellation or expiration of service programs. Seller may cancel all or part of any order prior to delivery without liability if the order includes any Products that Seller determines may not comply with export, safety, local certification, or other applicable compliance requirements.
- 3. DELIVERY: Delivery will be accomplished FCA Hach's facility located in Ames, lowa or Loveland, Colorado, United States (Incoterms 2010). Legal title and risk of loss or damage pass to Buyer upon transfer to the first carrier. Hach will use commercially reasonable efforts to deliver the Products ordered herein within the time specified on the face of this Contract or, if no time is specified, within Hach's normal lead-time necessary for Hach to deliver the Products sold hereunder. Upon prior agreement with Buyer and for an additional charge, Hach will deliver the Products on an expedited basis. Standard service delivery hours are 8 am 5 pm Monday through Friday, excluding holidays.
- 4. INSPECTION: Buyer will promptly inspect and accept any Products delivered pursuant to this Contract after receipt of such Products. In the event the Products do not conform to any applicable specifications, Buyer will promptly notify Hach of such nonconformance in writing. Hach will have a reasonable opportunity to repair or replace the nonconforming product at its option. Buyer will be deemed to have accepted any Products delivered hereunder and to have waived any such nonconformance in the event such a written notification is not received by Hach within thirty (30) days of delivery.
- 5. PRICES & ORDER SIZES: All prices are in U.S. dollars and are based on delivery as stated above. Prices do not include any charges for services such as insurance; brokerage fees; sales, use, inventory or excise taxes; import or export duties; special financing fees; VAT, income or royalty taxes imposed outside the U.S.; consular fees; special permits or licenses; or other charges imposed upon the production, sale, distribution, or delivery of Products. Buyer will either pay any and all such charges or provide Hach with acceptable exemption certificates, which obligation survives performance under this Contract. Hach reserves the right to establish minimum order sizes and will advise Buyer accordingly.
- 6. PAYMENTS: All payments must be made in U.S. dollars. For Internet orders, the purchase price is due at the time and manner set forth at www.hach.com. Invoices for all other orders are due and payable NET 30 DAYS from date of the invoice without regard to delays for inspection or transportation, with payments to be made by check to Hach at the above address or by wire transfer to the account stated on the front of Hach's invoice, or for customers with no established credit, Hach may require cash or credit

card payment in advance of delivery. In the event payments are not made or not made in a timely manner, Hach may, in addition to all other remedies provided at law, either: (a) declare Buyer's performance in breach and terminate this Contract for default; (b) withhold future shipments until delinquent payments are made; (c) deliver future shipments on a cash-withorder or cash-in-advance basis even after the delinquency is cured; (d) charge interest on the delinquency at a rate of 1-1/2% per month or the maximum rate permitted by law, if lower, for each month or part thereof of delinquency in payment plus applicable storage charges and/or inventory carrying charges; (e) repossess the Products for which payment has not been made; (f) recover all costs of collection including reasonable attorney's fees; or (g) combine any of the above rights and remedies as is practicable and permitted by law. Buyer is prohibited from setting off any and all monies owed under this from any other sums, whether liquidated or not, that are or may be due Buyer, which arise out of a different transaction with Hach or any of its affiliates. Should Buyer's financial responsibility become unsatisfactory to Hach in its reasonable discretion, Hach may require cash payment or other security. If Buyer fails to meet these requirements, Hach may treat such failure as reasonable grounds for repudiation of this Contract, in which case reasonable cancellation charges shall be due Hach. Buyer grants Hach a security interest in the Products to secure payment in full, which payment releases the security interest but only if such payments could not be considered an avoidable transfer under the U.S. Bankruptcy Code or other applicable laws. Buyer's insolvency, bankruptcy, assignment for the benefit of creditors, or dissolution or termination of the existence of Buyer, constitutes a default under this Contract and affords Hach all the remedies of a secured party under the U.C.C., as well as the remedies stated above for late payment or non-payment. See  $\underline{\texttt{120}}$  for further wire transfer requirements.

- LIMITED WARRANTY: Hach warrants that Products sold hereunder will be free from defects in material and workmanship and will, when used in accordance with the manufacturer's operating and maintenance instructions, conform to any express written warranty pertaining to the specific goods purchased, which for most Hach instruments is for a period of twelve (12) months from delivery. Hach warrants that services furnished hereunder will be free from defects in workmanship for a period of ninety (90) days from the completion of the services. Parts provided by Hach in the performance of services may be new or refurbished parts functioning equivalent to new parts. Any non-functioning parts that are repaired by Hach shall become the property of Hach. No warranties are extended to consumable items such as, without limitation, reagents, batteries, mercury cells, and light bulbs. All other guarantees, warranties, conditions and representations, either express or implied, whether arising under any statute, law, commercial usage or otherwise, including implied warranties of merchantability and fitness for a particular purpose, are hereby excluded. The sole remedy for Products not meeting this Limited Warranty is replacement, credit or refund of the purchase price. This remedy will not be deemed to have failed of its essential purpose so long as Hach is willing to provide such replacement, credit or refund.
- 8. INDEMNIFICATION: Indemnification applies to a party and to such party's successors-in-interest, assignees, affiliates, directors, officers, and employees ("Indemnified Parties"). Hach is responsible for and will defend, indemnify and hold harmless the Buyer Indemnified Parties against all losses, claims, expenses or damages which may result from accident, injury, damage, or death due to Hach's breach of the Limited Warranty. Buyer is responsible for and will defend, indemnify and hold harmless the Hach Indemnified Parties against all losses, claims, expenses or damages which may result from accident, injury, damage, or death due to negligence, misuse or misapplication of any goods or services, violations of law, or the breach of any provision of this Contract by the Buyer, its affiliates, or those employed by, controlled by or in privity with them. Buyer's workers' compensation immunity, if any, does not preclude or limit its indemnification obligations.
- 9. PATENT PROTECTION: Subject to all limitations of liability provided herein, Hach will, with respect to any Products of Hach's design or manufacture, indemnify Buyer from any and all damages and costs as finally determined by a court of competent jurisdiction in any suit for infringement of any U.S. patent (or European patent for Products that Hach sells to Buyer for end use in a member state of the E.U.) that has issued as of the delivery date, solely by reason of the sale or normal use of any Products sold to Buyer hereunder and from reasonable expenses incurred by Buyer in defense of such suit if Hach does not undertake the defense thereof, provided that Buyer promptly notifies



### TERMS AND CONDITIONS OF SALE FOR HACH® PRODUCTS

Hach of such suit and offers Hach either (i) full and exclusive control of the defense of such suit when Products of Hach only are involved, or (ii) the right to participate in the defense of such suit when products other than those of Hach are also involved. Hach's warranty as to use patents only applies to infringement arising solely out of the inherent operation of the Products according to their applications as envisioned by Hach's specifications. In case the Products are in such suit held to constitute infringement and the use of the Products is enjoined, Hach will, at its own expense and at its option, either procure for Buyer the right to continue using such Products or replace them with non-infringing products, or modify them so they become non-infringing, or remove the Products and refund the purchase price (prorated for depreciation) and the transportation costs thereof. The foregoing states the entire liability of Hach for patent infringement by the Products. Further, to the same extent as set forth in Hach's above obligation to Buyer, Buyer agrees to defend, indemnify and hold harmless Hach for patent infringement related to (x) any goods manufactured to the Buyer's design, (y) services provided in accordance with the Buyer's instructions, or (z) Hach's Products when used in combination with any other devices, parts or software not provided by Hach hereunder.

- 10. TRADEMARKS AND OTHER LABELS: Buyer agrees not to remove or alter any indicia of manufacturing origin or patent numbers contained on or within the Products, including without limitation the serial numbers or trademarks on nameplates or cast, molded or machined components.
- 11. SOFTWARE AND DATA. All licenses to Hach's separately-provided software products are subject to the separate software license agreement(s) accompanying the software media and/or included as an Appendix to these Terms & Conditions of Sale. Except to the extent such express licenses conflict with the remainder of this paragraph, the following also applies relative to Hach's software: Hach grants Buyer only a personal, non-exclusive license to access and use the software provided by Hach with Products purchased hereunder solely as necessary for Buyer to enjoy the benefit of the Products. A portion of the software may contain or consist of open source software, which Buyer may use under the terms and conditions of the specific license under which the open source software is distributed. Buyer agrees that it will be bound by all such license agreements. Title to software remains with the applicable licensor(s). In connection with Buyer's use of Products, Hach may obtain, receive, or collect data or information, including data produced by the Products. In such cases, Buyer grants Hach a non-exclusive, worldwide, royalty-free, perpetual, non-revocable license to use, compile, distribute, display, store, process, reproduce, or create derivative works of such data, or to aggregate such data for use in an anonymous manner, solely to facilitate marketing, sales and R&D activities of Hach and its affiliates.
- PROPRIETARY INFORMATION; PRIVACY: "Proprietary Information" means any information, technical data or know-how in whatever form, whether documented, contained in machine readable or physical components, mask works or artwork, or otherwise, which Hach considers proprietary, including but not limited to service and maintenance manuals. Buyer and its customers, employees and agents will keep confidential all such Proprietary Information obtained directly or indirectly from Hach and will not transfer or disclose it without Hach's prior written consent, or use it for the manufacture, procurement, servicing or calibration of Products or any similar products, or cause such products to be manufactured, serviced or calibrated by or procured from any other source, or reproduce or otherwise appropriate it. All such Proprietary Information remains Hach's property. No right or license is granted to Buyer or its customers, employees or agents, expressly or by implication, with respect to the Proprietary Information or any patent right or other proprietary right of Hach, except for the limited use licenses implied by law. Hach will manage Customer's information and personal data in accordance with its Privacy Policy, located at http://www.hach.com/privacypolicy.
- 13. CHANGES AND ADDITIONAL CHARGES: Hach reserves the right to make design changes or improvements to any products of the same general class as Products being delivered hereunder without liability or obligation to incorporate such changes or improvements to Products ordered by Buyer unless agreed upon in writing before the Products' delivery date. Services which must be performed as a result of any of the following conditions are subject to additional charges for labor, travel and parts: (a) equipment alterations not authorized in writing by Hach; (b) damage resulting from improper use or handling, accident, neglect, power surge, or operation in an environment or manner in which the instrument is not designed to operate or is not in accordance with Hach's operating manuals; (c) the use of parts or accessories not provided by Hach; (d) damage resulting from acts of war, terrorism or nature; (e) services outside standard business hours; (f) site

prework not complete per proposal; or (g) any repairs required to ensure equipment meets manufacturer's specifications upon activation of a service agreement.

- 14. SITE ACCESS / PREPARATION / WORKER SAFETY / ENVIRONMENTAL COMPLIANCE: In connection with services provided by Hach, Buyer agrees to permit prompt access to equipment. Buyer assumes full responsibility to backup or otherwise protect its data against loss, damage or destruction before services are performed. Buyer is the operator and in full control of its premises, including those areas where Hach employees or contractors are performing service, repair and maintenance activities. Buyer will ensure that all necessary measures are taken for safety and security of working conditions, sites and installations during the performance of services. Buyer is the generator of any resulting wastes, including without limitation hazardous wastes. Buyer is solely responsible to arrange for the disposal of any wastes at its own expense. Buyer will, at its own expense, provide Hach employees and contractors working on Buyer's premises with all information and training required under applicable safety compliance regulations and Buyer's policies. If the instrument to be serviced is in a Confined Space, as that term is defined under OSHA regulations, Buyer is solely responsible to make it available to be serviced in an unconfined space. Hach service technicians will not work in Confined Spaces. In the event that a Buyer requires Hach employees or contractors to attend safety or compliance training programs provided by Buyer, Buyer will pay Hach the standard hourly rate and expense reimbursement for such training attended. The attendance at or completion of such training does not create or expand any warranty or obligation of Hach and does not serve to alter, amend, limit or supersede any part of this Contract.
- 15. LIMITATIONS ON USE: Buyer will not use any Products for any purpose other than those identified in Hach's catalogs and literature as intended uses. Unless Hach has advised the Buyer in writing, in no event will Buyer use any Products in drugs, food additives, food or cosmetics, or medical applications for humans or animals. In no event will Buyer use in any application any Product that requires FDA 510(k) clearance unless and only to the extent the Product has such clearance. Buyer will not sell, transfer, export or re-export any Hach Products or technology for use in activities which involve the design, development, production, use or stockpiling of nuclear, chemical or biological weapons or missiles, nor use Hach Products or technology in any facility which engages in activities relating to such weapons. Unless the "ship-to" address is in California, U.S.A., the Products are not intended for sale in California and may lack markings required by California Proposition 65; accordingly, unless Buyer has ordered Products specifying a California ship-to address, Buyer will not sell or deliver any Hach Products for use in California. Any warranty granted by Hach is void if any goods covered by such warranty are used for any purpose not permitted hereunder.
- 16. EXPORT AND IMPORT LICENSES AND COMPLIANCE WITH LAWS: Unless otherwise specified in this Contract, Buyer is responsible for obtaining any required export or import licenses. Buyer will comply with all laws and regulations applicable to the installation or use of all Products, including applicable import and export control laws and regulations of the U.S., E.U. and any other country having proper jurisdiction, and will obtain all necessary export licenses in connection with any subsequent export, re-export, transfer and use of all Products and technology delivered hereunder. Buyer will comply with all local, national, and other laws of all jurisdictions globally relating to anti-corruption, bribery, extortion, kickbacks, or similar matters which are applicable to Buyer's business activities in connection with this Contract, including but not limited to the U.S. Foreign Corrupt Practices Act of 1977, as amended (the "FCPA"). Buyer agrees that no payment of money or provision of anything of value will be offered, promised, paid or transferred, directly or indirectly, by any person or entity, to any government official, government employee, or employee of any company owned in part by a government, political party, political party official, or candidate for any government office or political party office to induce such organizations or persons to use their authority or influence to obtain or retain an improper business advantage for Buyer or for Hach, or which otherwise constitute or have the purpose or effect of public or commercial bribery, acceptance of or acquiescence in extortion, kickbacks or other unlawful or improper means of obtaining business or any improper advantage, with respect to any of Buyer's activities related to this Contract. Hach asks Buyer to "Speak Up!" if aware of any violation of law, regulation or our Standards of Conduct ("SOC") in relation to this Contract. See http://danaher.com/integrity-and-compliance and www.danaherintegrity.com for a copy of the SOC and for access to our Helpline portal.
- 17. RELATIONSHIP OF PARTIES: Buyer is not an agent or representative of Hach and will not present itself as such under any circumstances unless and to

#### TERMS AND CONDITIONS OF SALE FOR HACH® PRODUCTS

the extent it has been formally screened by Hach's compliance department and received a separate duly-authorized letter from Hach setting forth the scope and limitations of such authorization.

- 18. FORCE MAJEURE: Hach is excused from performance of its obligations under this Contract to the extent caused by acts or omissions that are beyond its control of, including but not limited to Government embargoes, blockages, seizures or freeze of assets, delays or refusals to grant an export or import license or the suspension or revocation thereof, or any other acts of any Government; fires, floods, severe weather conditions, or any other acts of God; quarantines; labor strikes or lockouts; riots; strife; insurrections; civil disobedience or acts of criminals or terrorists; war; material shortages or delays in deliveries to Hach by third parties. In the event of the existence of any force majeure circumstances, the period of time for delivery, payment terms and payments under any letters of credit will be extended for a period of time equal to the period of delay. If the force majeure circumstances extend for six months, Hach may, at its option, terminate this Contract without penalty and without being deemed in default or in breach thereof.
- 19. NON ASSIGNMENT AND WAIVER: Buyer will not transfer or assign this Contract or any rights or interests hereunder without Hach's prior written consent. Failure of either party to insist upon strict performance of any provision of this Contract, or to exercise any right or privilege contained herein, or the waiver of any breach of the terms or conditions of this Contract will not be construed as thereafter waiving any such terms, conditions, rights, or privileges, and the same will continue and remain in force and effect as if no waiver had occurred.
- 20. FUNDS TRANSFERS (PAYMENTS): Buyer and Hach both recognize that there is a risk of banking fraud when individuals impersonating a business demand payment under new banking or mailing instructions. To avoid this risk, Buyer must verbally confirm any new or changed bank transfer or mailing instructions by calling Hach at +1-970-663-1377 and speaking with Hach's Credit Manager before mailing or transferring any monies using the new instructions. Both parties agree that they will not institute mailing or bank transfer instruction changes and require immediate payment under the new instructions but will instead provide a ten (10) day grace period to verify any payment instruction changes before any new or outstanding payments are due using the new instructions.
- 21. LIMITATION OF LIABILITY: None of the Hach Indemnified Parties will be liable to Buyer under any circumstances for any special, treble, incidental or consequential damages, including without limitation, damage to or loss of property other than for the Products purchased hereunder; damages incurred in installation, repair or replacement; lost profits, revenue or opportunity; loss of use; losses resulting from or related to downtime of the products or inaccurate measurements or reporting; the cost of substitute products; or claims of Buyer's customers for such damages, howsoever caused, and whether based on warranty, contract, and/or tort (including negligence, strict liability or otherwise). The total liability of the Hach Indemnified Parties arising out of the performance or nonperformance hereunder or Hach's obligations in connection with the design, manufacture, sale, delivery, and/or use of Products will in no circumstance exceed in the aggregate a sum equal to twice the amount actually paid to Hach for Products delivered hereunder.
- 22. APPLICABLE LAW AND DISPUTE RESOLUTION: The construction, interpretation and performance hereof and all transactions hereunder shall be governed by the laws of the State of Colorado, without regard to its principles or laws regarding conflicts of laws. If any provision of this Contract violates any Federal, State or local statutes or regulations of any countries having jurisdiction of this transaction, or is illegal for any reason, said provision shall be self-deleting without affecting the validity of the remaining provisions. Unless otherwise specifically agreed upon in writing between Hach and Buyer, any dispute relating to this Contract which is not resolved by the parties shall be adjudicated in order of preference by a court of competent jurisdiction (i) in the State of Colorado, U.S.A. if Buyer has minimum contacts with Colorado and the U.S., (ii) elsewhere in the U.S. if Buyer has minimum contacts with the U.S. but not Colorado, or (iii) in a neutral location if Buyer does not have minimum contacts with the United States.
- 23. ENTIRE AGREEMENT & MODIFICATION: These Terms & Conditions of Sale constitute the entire agreement between the parties and supersede any prior agreements or representations, whether oral or written. No change to or modification of these Terms & Conditions shall be binding upon Hach unless in a written instrument specifically referencing that it is amending these Terms & Conditions of Sale and signed by an authorized representative of Hach. Hach

rejects any additional or inconsistent Terms & Conditions of Sale offered by Buyer at any time, whether or not such terms or conditions materially alter the Terms & Conditions herein and irrespective of Hach's acceptance of Buyer's order for the described goods and services.

- 24. APPENDICES: If checked, the following Appendices are attached hereto and incorporated by reference into these Terms & Conditions of Sale:
  - ☐ CLAROS SOFTWARE AS A SERVICE SUBSCRIPTION AGREEMENT

\* \* \*



#### MEMORANDUM

To: Paul May, General Manager

**From:** Cheryl Peterson, Financial Administrator

**Date:** 12/7/2022

**Subject:** Accounts Payable Listings

Following is a summary of the Accounts Payable to be considered at the December 15, 2022, Commission meeting:

November 9, 2022, to December 7, 2022, A/P Report \$8,605,354.30

Accrued and estimated payments required before January 2023 Commission meeting

1,432,675.00

Total \$10,038,029.30

cc: Chairman and Commissioners

# A OVALINATION OF THE PROPERTY OF THE PROPERTY

# DuPage Water Commission

# **Board Open Payable Report**

As Of 12/06/2022

Summarized by Payable Account

Payable Number	Description	Post Date	Payable Amount		Net Amount
Payable Account:	01-211000 - ACCOUNTS PAYABLE			Develop County (4)	24.44
Vendor: <u>1017</u> <u>P56851795</u>	BATTERIES PLUS  Batteries for Switchgear Protection Devices	11/17/2022	24.14	Payable Count: (1)	<b>24.14</b> 24.14
Vendor: <u>1162</u>	BEE CLEAN SPECIALTIES, LLC			Payable Count: (1)	130.00
2231342	Semi-Annual Air Cleaner Service	11/29/2022	130.00		130.00
Vendor: 2283	BMO HARRIS CREDIT CARD			Payable Count: (1)	3,818.30
INV0006402	Combined November 2022 Statement	11/30/2022	3,818.30	,,,,,,,,,,,,,,,,,,,,,,,,,,,,,,,,,,,,,,,	3,818.30
Vendor: <u>2264</u>	CAROLLO			Payable Count: (1)	20,307.19
FB29617	Alternative Water Supply Study	11/22/2022	20,307.19		20,307.19
Vendor: <u>1023</u>	CDW Government			Payable Count: (2)	1,472.84
DZ51891	Monitors for Temp Control Room Mitigation Project	11/10/2022	754.64		754.64
FG76258	Extreme Customer Software Support	11/29/2022	718.20		718.20
Vendor: 1912	CHICAGO SUN-TIMES			Payable Count: (1)	343.20
INV0006425	Subscription Renewal	12/06/2022	343.20	, ,,	343.20
Vendor: <u>1135</u>	CITY OF CHICAGO SUPERINTENDENT OF WATER COLI	LECTION		Payable Count: (1)	8,555,617.22
INV0006427	WATER BILLING: November 2022	11/30/2022	8,555,617.22		8,555,617.22
Vendor: <u>2363</u>	DATAMATION IMAGING SERVICES			Payable Count: (1)	3,249.65
NOV-76504	Document Scanning Project	11/17/2022	3,249.65		3,249.65
Vendor: <u>2080</u>	DIXON ENGINEERING, INC.			Payable Count: (1)	920.00
22-1160	Standpipe #2 Inspection	11/30/2022	920.00		920.00
Vendor: <u>2171</u>	Friendly Ford			Payable Count: (1)	854.13
<u>C89618</u>	Vehicle Maint: Ford F-150	11/15/2022	854.13		854.13
Vendor: <u>1055</u>	GRAINGER			Payable Count: (1)	5,435.52
9529138209	Emergency Light Fixtures for Meter Stations	11/30/2022	5,435.52		5,435.52
Vendor: <u>1194</u>	MK BATTERY			Payable Count: (2)	-16.97
SC0000069547	Batteries - Return	09/21/2021	-239.00		-239.00
<u>IV963481</u>	Replacement Batteries for UPS	09/28/2021	222.03		222.03
Vendor: <u>1930</u>	PARK PLACE TECHNOLOGIES LLC			Payable Count: (1)	785.16
PUSA10090081285	Annual Server Maintenance Service Agreement	11/22/2022	785.16		785.16
Vendor: <u>1777</u>	SCHNEIDER ELECTRIC BUILDINGS AMERICA, INC			Payable Count: (1)	2,291.00
<u>916346</u>	Security Camera Encoder Replacement	11/29/2022	2,291.00		2,291.00
Vendor: <u>2230</u>	Strategia Consulting LLC			Payable Count: (1)	8,456.25
<u>1721</u>	Consulting Services	11/15/2022	8,456.25		8,456.25
Vendor: <u>2096</u>	William A. Fates			Payable Count: (1)	1,666.67
INV0006400	Service as Treasurer: December 2022	12/01/2022	1,666.67		1,666.67
		Pay	able Account 01-211000	Payable Count: (18) Total:	8,605,354.30

12/6/2022 2:27:27 PM Page 1 of 2

# **Payable Account Summary**

Account		Count	Amount
01-211000 - ACCOUNTS PAYABLE		18	8,605,354.30
	Report Total:	18	8.605.354.30

### **Payable Fund Summary**

Fund			Amount
01 - WATER FUND		18	8,605,354.30
	Report Total:	18	8,605,354.30

12/6/2022 2:27:27 PM Page 2 of 2

#### DUPAGE WATER COMMISSION ITEMS TO BE PAID BY 1-19-23 Board Meeting Date: December 15, 2022

Estimate Amount	Description	Check Number	Payment Date	Payment Amount
	Blue Cross Blue Shield - Health Insurance		Date	Amount
	Euclid Managers - Dental Insurance			
	Illinois Public Risk Fund - Workers Comp.			
	Envision Health Care - Administration Fees			
	Healthiest You			
	NCPERS - IMRF			
	ComEd - Utility Charges			
	Mid American Energy Services - Utility Charges			
	City of Chicago - Lexington. Electric			
	City of Chicago - Lexington Labor Costs			
	City of Chicago - Repairs & Maintenance			
	City of Naperville -Meter Station Electric Bills			
	Nicor - Gas			
	Comcast - Internet Service			
	AT & T - Telephone Charges  AT & T - Scada Backhaul Network/IP Flex			
	Fed - Ex - Postage/Delivery			
	Procurement Card Charges  Anderson - Pest Control			
	Republic Services - Disposal Services			
	Aramark - Supplies			
	Cintas- Supplies			
	Elecsys - Cell Data Services			
	AL Warren - Fuel			
	Konica Minolta - Copy and Lease Charges			
	Multisystem Management - Cleaning Services			
	Onyx - Supplies			
	Pitney Bowes - Postage			
	Grainger - Supplies for Operations  Verizon - Wireless Service			
	Verizon Connect - Diagnostics  City of Aurera, Microbial Anglysis			
	City of Aurora - Microbial Analysis  Logical Media - Hosting Services			
	William Fates - Treasurer			
	Baker Tilly Schirott, Luetkehans & Garner, LLC			
	IT Savvy - Network Support			
	Alexander Kefaloukos - Security			
	Red Wing - Uniforms			
	Elmhurst Occupational Health - New employee			
	Friendly Ford - Vehicle Maintenance			
	Elmhurst Standard Plaza - Vehicle Maintenance			
	Sooper Lube - Vehicle Maintenance			
	Sterling - Background Checks			
	Storino Ramello & Durkin			
	Local 399 Training courses			
	AL Warren - Diesel			
	Alterfer - Adventage ESC Platinum Parts & Labor			
	Altorfer - Advantage ESC Platinum Parts & Labor			
4,000.00	Beary - Landscaping			

4,000.00 Beary - Tanksite Landscaping

#### DUPAGE WATER COMMISSION ITEMS TO BE PAID BY 1-19-23 Board Meeting Date: December 15, 2022

	Board Meeting Date: December 15, 2022
3,000.00	Beary - Meter Station Landscaping ROV43A
2,000.00	Bedrock - Landscaping
3,000.00	CLC Lubricants - Oil for Highlift Pumps and Motors
600.00	Core & Main - Parts for Inlet Valve Replacement
5,500.00	Core & Main - Gaskets for Highlift Pump and Motor Replacement
100.00	Daily Herald - Notice for Janitorial Service
500.00	Door Systems - Overhead Dorr Repairs
800.00	Duke's Oil - Waste Oil Removal from Storage Tank
11,000.00	Esscoe - Installation of Remote PLC Fire Panel & Annunciator
3,800.00	Evans Consoles - Control Room Furniture
5,600.00	Farwest - CP Supplies
2,000.00	Five Star Safety Equipment - Safety Items
1,100.00	Five Star Safety Equipment - Self Retracting Winch Repair
6,000.00	Grainger - Material for Chlorine Analyzer Installations
45,000.00	Greeley & Hansen - DPPS EGEN System
51,000.00	Hexagon (Infor) - Annual Software Maintenance
2,000.00	Home Depot - Christmas Decorations & Project Supplies
100.00	HP Products/Ferguson - Cord for Pacer Vacuum
25,000.00	HSQ - Custom Report Development
1,000.00	Joliet Junior College - Electrical Safety Classes (Scurek)
2,600.00	Lucas Brush - Tuition Reimbursement
800.00	McMaster Carr - Heater Replacement Supplies
1,900.00	Meccon - Install Hose Reel in Covered Parking Area
300.00	Minuteman Press - Helmet Stickers
700.00	Nilfisk - Floor scrubber inspection and replacement brushes
1,600.00	NIS - Reverse Current Switch Inspection
1,200.00	Office Depot - Office Supplies
15,000.00	Painter's Inc - Prepare/Paint Fire Sprinkler Pipes in Covered Parking & Delivery Bay Ceiling
600.00	Park Place - Additional Annual Service Maintenance
900.00	Program One - Window Cleaning
300.00	Red Wing - Safety Shoes (Wegner)
300.00	Red Wing - Safety Shoes (Constantopoulos)
300.00	Red Wing - Safety Shoes (Chapman)
300.00	Red Wing - Safety Shoes (Scurek)
17,000.00	SET - Removal of Lab Equip, Paint, Chemicals, Thermometers
5,000.00	SET - Environmental Diesel Spill Clean Up
8,000.00	Siemens - Replacement of Fault Fire Sprinkler Panel
800.00	Specialty Mat - Mat Service
500.00	Staples - Office Supplies
20,000.00	Superior - Alignment & Mechanical Seal Service on HLP #9
10,000.00	Volt - Electrical De-termination and Re-Termination
1,800.00	Whiting - Repairs to Crane & Monorails
0.400.00	0

1,432,675.00

2,100.00 Commissioner Checks 180,000.00 HSA Payment



#### MEMORANDUM

**To:** Paul May, General Manager

**From:** Cheryl Peterson, Financial Administrator

**Date:** 1/10/2023

**Subject:** Accounts Payable Listings

Following is a summary of the Accounts Payable to be considered at the January 19, 2023, Commission meeting:

December 8, 2022, to January 10, 2023, A/P Report \$9,258,645.44

Accrued and estimated payments required before February 2023 Commission meeting

3,783,575.00

Total \$13,042,220.44

cc: Chairman and Commissioners



# DuPage Water Commission

# **Board Open Payable Report**

As Of 01/10/2023

Summarized by Payable Account

Payable Number	Description	Post Date	Payable Amount		Net Amount
Payable Account:	01-211000 - ACCOUNTS PAYABLE			- 11 - (4)	
<b>Vendor:</b> <u>1566</u> 9287	ALLIANCE FOR WATER EFFICIENCY Annual Membership Dues	01/03/2023	2,362.50	Payable Count: (1)	<b>2,362.50</b> 2,362.50
<u>3287</u>	Annual Wembership Dues	01/03/2023	2,302.30		2,302.30
Vendor: <u>1886</u>	ANDERSON PEST SOLUTIONS			Payable Count: (3)	1,050.00
<u>30157279</u>	Rodent Control	12/31/2022	350.00		350.00
<u>30157426</u>	Rodent Control	12/31/2022	350.00		350.00
<u>30157491</u>	Rodent Control	12/31/2022	350.00		350.00
Vendor: <u>2173</u>	Atomatic Mechanical Services, Inc.			Payable Count: (2)	8,790.70
SRV22-63283	HVAC Mechanical Services at DPS	12/31/2022	3,562.50		3,562.50
SRV22-63325	HVAC Mechanical Services at DPS	12/31/2022	5,228.20		5,228.20
Vendor: 2365	Auto Owners Life Insurance Company			Payable Count: (1)	251.75
INV0006458	Auto Insurance Policy Premium: SS	01/03/2023	251.75	, , , , ,	251.75
W 1 2442	DI AGY DOV AITTIMODY SERVICES			5 11 5 . (1)	505.00
Vendor: 2112 9500059614	BLACK BOX NETWORK SERVICES	12/31/2022	695.00	Payable Count: (1)	<b>695.00</b> 695.00
9300039014	Phone Support	12/31/2022	033.00		093.00
Vendor: <u>2283</u>	BMO HARRIS CREDIT CARD			Payable Count: (1)	796.37
INV0006476	Combined Statements: December 2022	12/31/2022	796.37		796.37
Vendor: 2264	CAROLLO			Payable Count: (1)	16,211.77
FB30570	Alternative Water Supply System Study	12/20/2022	16,211.77	(2,	16,211.77
Vendor: <u>1023</u>	CDW Government	42/20/2022	205.00	Payable Count: (1)	386.99
FQ63257	Printer for Metershop	12/20/2022	386.99		386.99
Vendor: <u>1135</u>	CITY OF CHICAGO SUPERINTENDENT OF WATER C	OLLECTION		Payable Count: (1)	9,177,549.43
INV0006491	WATER BILLING: December 2022	12/31/2022	9,177,549.43		9,177,549.43
Vendor: 2129	ESSCOE, L.L.C.			Payable Count: (1)	480.00
55984	Regulatory Elevator FAID Testing	12/22/2022	480.00	rayable count. (1)	480.00
<u>5550 .</u>	negation, prevator that resume	11, 11, 1011	100100		.00.00
Vendor: <u>2041</u>	F.E. MORAN, INC.			Payable Count: (1)	860.00
001-302211421	Repairs to Generator Bldg Preaction Fire System	12/22/2022	860.00		860.00
Vendor: <u>1872</u>	FARWEST CORROSION CONTROL COMPANY			Payable Count: (1)	6,022.99
0384240-IN	Cathodic Protection Supplies	12/31/2022	6,022.99		6,022.99
Vendor: 2218	Ferguson Facilities			Payable Count: (1)	129.82
0529026	Filter Bags for Pacer Vacuum	12/31/2022	129.82	rayable count. (1)	129.82
0323020	The Bugs for Fuel Vacuum	12/31/2022	123.02		123.02
<b>Vendor:</b> <u>2130</u>	Lauterbach & Amen, LLP			Payable Count: (1)	860.00
<u>73370</u>	Professional Services: GASB 74/75 Report	12/31/2022	860.00		860.00
Vendor: <u>1054</u>	MCMASTER-CARR SUPPLY COMPANY			Payable Count: (1)	1,088.06
90107202	Supplies for BOV Lids	12/31/2022	1,088.06	, , , ,	1,088.06
W 1 1101	AAV DATTERV			5 11 6 . (2)	45.07
Vendor: <u>1194</u> SC0000069547	MK BATTERY Batteries - Return	09/21/2021	-239.00	Payable Count: (2)	<b>-16.97</b> -239.00
IV963481	Replacement Batteries for UPS	09/28/2021	222.03		222.03
	·				
Vendor: <u>2189</u>	NCPERS Group Life Ins.			Payable Count: (1)	44.28
INV0006467	NCPERS - IMRF 6641	01/06/2023	44.28		44.28
Vendor: <u>1373</u>	NEUCO INC.			Payable Count: (1)	327.12
<u>6456431</u>	Damper Motor for Baseboard Heat	12/31/2022	327.12		327.12
Vendor: <u>2356</u>	NICK CONSTANTOPOULOS			Payable Count: (1)	835.99
VCIIAOI. <u>2330</u>	HICK CONSTANTOR COLOS			i ayabic Coulit. (1)	633.33

1/10/2023 1:58:57 PM Page 1 of 3

Board Open Payable Report	As Of 01/10/2023
---------------------------	------------------

Payable Number	<b>Description</b> Reimbursement for COD Welding Class	Post Date 12/31/2022	Payable Amount 835.99		Net Amount 835.99
Vendor: <u>1395</u> <u>279257176001</u>	ODP Business Solutions, LLC Office Supplies	12/22/2022	1,223.58	Payable Count: (1)	<b>1,223.58</b> 1,223.58
Vendor: <u>1321</u> <u>104171</u>	PERSPECTIVES, LTD. EMPLOYEE ASSISTANCE SVC: QUARTER 1	01/10/2023	273.00	Payable Count: (1)	<b>273.00</b> 273.00
Vendor: <u>1777</u> <u>924996</u>	SCHNEIDER ELECTRIC BUILDINGS AMERICA, INC BAS System Repairs	12/31/2022	720.00	Payable Count: (1)	<b>720.00</b> 720.00
Vendor: <u>1302</u> <u>84933</u>	SIR SPEEDY PRINTING AND MARKETING SERVICES Business Cards	12/15/2022	115.34	Payable Count: (1)	<b>115.34</b> 115.34
Vendor: <u>1773</u> <u>3525256538</u>	STAPLES ADVANTAGE Office Supplies	12/10/2022	116.44	Payable Count: (1)	<b>116.44</b> 116.44
<b>Vendor:</b> 2163 9204206	Sterling Talent Solutions Background Checks	12/31/2022	1,655.30	Payable Count: (1)	<b>1,655.30</b> 1,655.30
Vendor: 1123 23-0036	THOMPSON ELEVATOR INSPECTION SERVICE, INC. Semi Annual Regulatory Elevator Inspection	12/31/2022	55.00	Payable Count: (1)	<b>55.00</b> 55.00
<b>Vendor:</b> 2401 3259006 3259007 3259008	TOSHIBA AMERICA BUSINESS SOLUTIONS Replacement of Office Printers Replacement of Office Printers Replacement of Office Printers	12/22/2022 12/22/2022 12/22/2022	11,582.82 7,326.06 9,533.65	Payable Count: (3)	<b>28,442.53</b> 11,582.82 7,326.06 9,533.65
Vendor: 2416 INV000459	Traliant Operating, LLC Course License Implementation Fees	12/20/2022	1,995.00	Payable Count: (1)	<b>1,995.00</b> 1,995.00
Vendor: 2417 136622	TSW 2015 LLC Danada Leak (McNelly)	12/20/2022	3,656.78	Payable Count: (1)	<b>3,656.78</b> 3,656.78
Vendor: 2096 INV0006488	William A. Fates Service as Treasurer: January 2023	01/05/2023	1,666.67	Payable Count: (1)	<b>1,666.67</b> 1,666.67

1/10/2023 1:58:57 PM Page 2 of 3

9,258,645.44

Payable Account 01-211000 Payable Count: (36) Total:

# **Payable Account Summary**

Account		Count	Amount
01-211000 - ACCOUNTS PAYABLE		36	9,258,645.44
	Report Total:	36	9,258,645.44

### **Payable Fund Summary**

Fund			Amount
01 - WATER FUND		36	9,258,645.44
	Report Total:	36	9,258,645.44

1/10/2023 1:58:57 PM Page 3 of 3

#### DUPAGE WATER COMMISSION ITEMS TO BE PAID BY 2-16-23 Board Meeting Date: January 19, 2023

Estimate Amount	Description	Check Number	Payment Date	Payment Amount
	Blue Cross Blue Shield - Health Insurance		Date	Amount
8,000.00	Euclid Managers - Dental Insurance			
12,000.00	Illinois Public Risk Fund - Workers Comp.			
200.00	Envision Health Care - Administration Fees			
400.00	Healthiest You			
150.00	NCPERS - IMRF			
20,000.00	ComEd - Utility Charges			
400,000.00	Mid American Energy Services - Utility Charges			
180,000.00	City of Chicago - Lexington. Electric			
35,000.00	City of Chicago - Lexington Labor Costs			
	City of Chicago - Repairs & Maintenance			
	City of Naperville -Meter Station Electric Bills			
	Nicor - Gas			
	Comcast - Internet Service			
	AT & T - Telephone Charges			
3,000.00	AT & T - Scada Backhaul Network/IP Flex			
	Fed - Ex - Postage/Delivery			
	Procurement Card Charges			
	Anderson - Pest Control			
	Republic Services - Disposal Services			
	Aramark - Supplies			
	Cintas- Supplies			
	Elecsys - Cell Data Services			
	AL Warren - Fuel			
	Konica Minolta - Copy and Lease Charges			
	Toshiba - Copy and Leas Charges			
	Multisystem Management - Cleaning Services			
	Pitney Bowes - Postage			
	Grainger - Supplies for Operations			
	Verizon - Wireless Service			
	Verizon Connect - Diagnostics			
	City of Aurora - Microbial Analysis			
	Logical Media - Hosting Services			
	William Fates - Treasurer			
,	Baker Tilly			
	Schirott, Luetkehans & Garner, LLC			
	IT Savvy - Network Support			
	Alexander Kefaloukos - Security			
	Red Wing - Uniforms			
	Elmhurst Occupational Health - New employee			
	Friendly Ford - Vehicle Maintenance			
	Elmhurst Standard Plaza - Vehicle Maintenance			
	Sooper Lube - Vehicle Maintenance			
	Sterling - Background Checks			
	Storino Ramello & Durkin			
	Local 399 Training courses			
	Admiral Heating & Ventilation - Install Access Doors for Generator Damper	5		
	AMPP - Coatings Inspector Class (2)	-		
	Anderson Pest - Meter Station Rodent Control			
	Beary - Tanksite Landscaping			
	Centro - Parts for Parco Cabinets			
	City of Elmhurst			
	Overhead Door repair discovered during annual inspection			
300.00	Ebel's Ace Hardware - Project Supplies			

2,100.00 Esscoe - Annual Fire Alarm Inspection

#### DUPAGE WATER COMMISSION ITEMS TO BE PAID BY 2-16-23 Board Meeting Date: January 19, 2023

18,000.00 Evans Consoles Corporation - Worksurface for Reception Area 15,000.00 Ferguson - Bypass & Spare Valve Actuator Service 7,000.00 Grainger - Fluke 718 Pressure Calibration Devices 2,100.00 Hach - Monthly Chemicals 1,000.00 Hach - pH and NTU Standards and DPD 46.000.00 Hach - CL17 Chlorine Analyzers 3,000.00 Holiday Inn - AMPP Coatings Inspector Conference Lodging for Bill & Dave 300.00 Home Depot - Project Supplies 10,000.00 HSQ - Chlorine Analyzer Slide & Input Development 2,600.00 Jessica Haney - Tuition Reimbursement 15.000.00 Julie - Quarterly Service 2,600.00 Lucas Brush - Communication for Workplace Reimbursement 3,800.00 Metro Tank and Pump - Underground Storage Tank Repairs 500.00 Office Depot - Supplies 4.500.00 Painters USA - Pump 9 Base Painting 900.00 Program One - Window Cleaning 800.00 Radwell International - HSQ 2500 RTU Board 1 600 00 Schneider Electric - Camera Encoder Relocation 2,000.00 SET Environmental Diesel Spill Clean Up 1,000.00 Specialty Mat - Mat Service 500.00 Staples - Supplies 2.500.00 Stonkus Hydraulic - Valve packing for Parco Cylinder 1,800.00 Thermo/Cense - Replacement Signal Conditioner for RTU 200.00 Viking Awards - Plaque 3.000.00 Whiting - Brake Replacement on 20 Ton Crane 200,000.00 Benchmark - WAO 12.016 400,000.00 Baxter and Woodman/Boller Construction - Estimate 5 30,000.00 Carollo Engineers - SCADA Replacement Project 15.000.00 Strand - SCADA System Replacement 80,000.00 Benchmark - Anode and Coupon Purchase 20,000.00 DeLasCasas - Stray Current Mitigation Resident Engineering 40,000.00 DeLasCasas - TIB Feasibility Testing 5,000.00 NIS - RCS Investigation 15,500.00 NIS - Indeterminate need (ACVG for leak/Nicor interference) 15,500.00 NIS - TS-3/88 Work 15.500.00 NIS - TOB 3/87 Work 500,000.00 Schneider - BAS System Upgrade 100,000.00 Pure Technologies - Valve Assessments 60,000.00 Dixon Engineering - effluent/influent piping 250.000.00 G.P. Maintenance Services - Recoating Influent/Effluent 2.200.00 Tribune - PSD-11 Ad 6,000.00 Painters USA - Paint Pump Base 9 15,000.00 Action Automation - Bypass Valve Work 700,000,00 JJH - Generator Building Contractor 75,000.00 Greeley & Hansen - Resident Engineering Services 20,000.00 CGMT - Testing for PSD-10 50,000.00 CAT - Jessica Haney 20.000.00 SET - Work on Generator Building 150,000.00 TK Elevator - DPS Dover Elevator Modernization Upgrade 1,500.00 Gallagher - Public Officials Bond

3,783,575.00



#### **MEMORANDUM**

**To:** Commissioners

From: Paul D. May, P.E., General Manager

**Date:** January 19, 2023

Subject: Luetkehans, Brady, Garner & Armstrong October and November 2022 Invoices

I reviewed the Luetkehans, Brady, Garner & Armstrong invoices for services rendered during the periods of October 1, 2022 through October 31, 2022 and November 1, 2022 through November 30, 2022 and recommend them for approval. The invoices should be placed on the January 19, 2023 Commission meeting accounts payable.

#### October 2022

Luetkehans Brady Garner & Armstrong

			AVERAGE		
0.475.000\/	FFFO	HOURS	HOURLY	ATTORNEYS &	MA IOD A OTIVITIES
CATEGORY	FEES	BILLED	RATE	PARALEGALS EMPLOYED	MAJOR ACTIVITIES
General	\$6,232.50	27.7	\$225.00	Luetkehans (14.60 @ \$225/hr.) Armstrong (1.10 @225/hr.) Garner (12.50@225/hr)	various (meetings, review agreements, correspondence, contracts, telephone conferences, and attend Board meeting)
Misc:	\$2,948.22			,	
Total:	\$9,180.72	27.7	\$225.00		
November 2022 Luetkehans Brady Garner & Armstron	a				
Edetherians Brady Garrier & Armstron	9				
			AVERAGE		
		HOURS	HOURLY	ATTORNEYS &	
CATEGORY	FEES	BILLED	RATE	PARALEGALS EMPLOYED	MAJOR ACTIVITIES
General	\$15,165.00	67.4	\$225.00	Luetkehans (18.70 @ \$225/hr.) Armstrong (13.50 @225/hr.) Garner (21.00 @225/hr) Padilla (14.20 @225/hr)	various (meetings, review agreements, correspondence, contracts, telephone conferences, and attend Board meeting)
Misc:	\$5,965.10				
Total:	\$21,130.10	67.4	\$225.00		