

AGENDA – Board of Commissioners Thursday, October 19, 2023 6:30 P.M.

Participants interested in observing the meeting virtually must contact the DuPage Water Commission at 630-834-0100 by 4:30 PM on October 19, 2023.

- I. Call to Order and Pledge of Allegiance
- II. Roll Call
- III. Public Comments (limited to 3 minutes per person)

IV. Approval of Minutes

(Concurrence of a Majority of those Commissioners Present, provided there is a quorum-minimum 4)

RECOMMENDED MOTION: To approve the Minutes of the September 21, 2023 Regular Meeting of the DuPage Water Commission, September 21, 2023 Executive Session Minutes (Voice Vote)

V. Treasurer's Report

(Concurrence of a Majority of those Commissioners present, provided there is a quorum—minimum 4)

RECOMMENDED MOTION: To accept the September 2023 Treasurer's Report (Voice Vote).

VI. Committee Reports

- A. Finance Committee
 - 1. Report of 10/19/23 Finance Committee
 - 2. RFBA Authorization for the General Manager to engage in a two-year agreement with Sikich LLC for audit services at the DuPage Water Commission, at a not to exceed amount of \$33,000 per year.

(Affirmative Majority of the Appointed Commissioners, containing the votes of at least 1/3 of the County Appointed Commissioners and 40% of the Municipal Appointed Commissioners—3 County + 3 Muni+1=7)

 Purchase Property and Liability Insurance - To Suspend the Purchasing Procedures of the Commission's By-Laws and to Purchase Property and Liability Insurance as proposed by AJ Gallagher Risk Management Services, Inc, at a not to exceed cost of \$625,000.00.

(Affirmative Majority of the Appointed Commissioners, containing the votes of at least 1/3 of the County Appointed Commissioners and 40% of the Municipal Appointed Commissioners—3 County + 3 Muni+1=7)

4. Purchase Workers' Compensation and Employer's Liability Insurance - To Suspend the Purchasing Procedures of the Commission's By-Laws and to Purchase Workers' Compensation and Employer's Liability Insurance as proposed by Illinois Public Risk Fund and outlined by Arthur J. Gallagher Risk Management Services, Inc., at a cost of \$127,000.00.

(Affirmative Majority of the Appointed Commissioners, containing the votes of at least 1/3 of the County Appointed Commissioners and 40% of the Municipal Appointed Commissioners—3 County + 3 Muni+1=7)

RECOMMENDED MOTION: To adopt item numbers 2 through 4 under the Finance Committee Report section of the agenda in a single group pursuant to the Omnibus Vote procedures. (Roll Call)

- 5. Actions on other items listed on the 10/19/23 Finance Committee Agenda.
- B. Administration Committee
 - 1. Report of 10/19/23 Administration Committee
- C. Engineering & Construction Committee
 - 1. Report of 10/19/23 Engineering & Construction Committee

VII. Accounts Payable

- A. September 2023
 - 1. Approval of Accounts Payable invoices received

RECOMMENDED MOTION: To approve the Accounts Payable in the amount of \$11,767,628.40 (September 2023), subject to submission of all contractually required documentation, for invoices that have been received (Roll Call). (Affirmative Majority of the Appointed Commissioners, containing the votes of at least 1/3 of the County Appointed Commissioners and 40% of the Municipal Appointed Commissioners—3 County + 3 Muni+1=7)

2. Approval of Accounts Payable estimated invoices

RECOMMENDED MOTION: To approve the Accounts Payable in the amount of \$4,311,675.00 (September 2023), subject to submission of all contractually required documentation, for invoices that have not yet been received but have been estimated (Roll Call). (Affirmative Majority of the Appointed Commissioners, containing the votes of at least 1/3 of the County Appointed Commissioners and 40% of the Municipal Appointed Commissioners—3 County + 3 Muni+1=7)

- VIII. Source Water Update and Presentations
 - A. Presentation by Carollo Engineering
 - B. Presentation by Raftelis Financial

- IX. Consideration of Chicago Source Water Contract Extension
 - A. Resolution No. R-54-23: A Resolution seeking approval from the Charter Customers under Section 16 of the Water Purchase and Sale Contract to extend the Chicago Water Supply Contract.

(Affirmative Majority of the Appointed Commissioners, containing the votes of at least 1/3 of the County Appointed Commissioners and 40% of the Municipal Appointed Commissioners—3 County + 3 Muni+1=7)

- X. Chairman's Report
- XI. Old Business
- XII. New Business

XIII. Executive Session

(Concurrence of a Majority of those Commissioners Present, provided there is a quorum-minimum 4)

RECOMMENDED MOTION: To go into Executive Session to discuss security procedures pursuant to 5 ILCS 120/2(c)(8), to discuss matters related to personnel pursuant to 5 ILCS 120/2(c)(1) and (2), to discuss acquisition of real estate pursuant to 5 ILCS 120/2(c)(5), to discuss the setting of a price for sale or lease of property owned by the DuPage Water Commission 5 ILCS 120/2(c)(6), to discuss pending, probable, or imminent litigation pursuant to 5 ILCS 120/2(c)(11), and/or to discuss minutes of closed meetings pursuant to 5 ILCS 120/2(c)(21) (Roll Call).

RECOMMENDED MOTION: To come out of Executive Session (Voice Vote).

XIV. Adjournment

(Concurrence of a Majority of those Commissioners Present, provided there is a quorum—minimum 4)

Minutes of a Meeting of the

BOARD OF COMMISSIONERS

DuPage Water Commission 600 E. Butterfield Road, Elmhurst, Illinois

September 21, 2023

- I. The meeting was called to order by Chairman Zay at 6:30 PM
- II. <u>Roll Call</u>

Commissioners in attendance: D. Bouckaert, N. Cuzzone, J. Fennell, J. Healy, D. Novotny, D. Russo, F. Saverino, P. Suess, D. Van Vooren, J. Zay.

Commissioners absent: J. Pruyn, K. Rush

Also in attendance: P. May, C. Bostick, C. Peterson, M. Weed, D. Panaszek, D. Cuvalo, D. Mundall, William Fates, Mara Georges of Georges & Synowiecki, Ltd., Phil Luetkehans of Luetkehans, Brady, Garner & Armstrong, LLC, Warren Green of LAN Inc., Ozzie Garza of LAN Inc.

- III. <u>Public Comments</u> No public comment was offered.
- IV. Oath of Office

The Oath of Office was postponed

V. <u>Approval of Minutes</u>

Commissioner Russo moved to approve the minutes of the August 17, 2023 Regular Meeting of the DuPage Water Commission, seconded by Commissioner Saverino, unanimously approved by a voice vote. All Aye, motion carried.

VI. <u>Treasurer's Report</u>

Treasurer Fates presented the August 2023 Treasurer's Reports consisting of 13 pages with pages 1 and 2 containing a brief summary of the report.

August 2023

Treasurer Fates noted \$228.9 million of cash and investments on page 4, a increase of \$2.2M from the previous month. Treasurer Fates also pointed out the schedule of investments on pages 5 through 11 totaling \$201.4 million and the market yield on the total portfolio showed 3.15% which is up slightly from the prior month. On page 12, the statement of cash flows showed an increase in cash and investments by about \$1.1 million and operating activities decreased by approximately

\$0.2 million. Also noted on page 13, the monthly cash/operating report showed that the Commission has met all recommended reserve balances.

Commissioner Russo moved to accept the August 2023 Treasurer's Reports, seconded by Commissioner Saverino, unanimously approved by a voice vote. All aye, motion carried.

VII. <u>Committee Reports</u>

A. Finance Committee

Item 1: Commissioner Suess provided an update of the Finance Committee meeting.

Item 2: Resolution R-50-23: A Resolution Authorizing Professional Services Task Order #3 for a Source Water Project Financial Validation and Strategy Report, to Raftelis, Inc., at a cost of \$28,500.00. Commissioner Suess clarified for the Commissioners, the cost of the report will be split three (3) ways with prospective partners NSMJAWA and NWC.

Commissioner Suess moved to accept Resolution R-50-23, seconded by Commissioner Russo, unanimously approved by a Roll Call Vote.

Ayes: D. Bouckaert, N. Cuzzone, J. Fennell, J. Healy, D. Novotny, D. Russo, F. Saverino, P. Suess, D. Van Vooren, J. Zay

Nay: None

Absent: J. Pruyn, K. Rush

B. Administration Committee

- Item 1: Commissioner Healy gave a brief update on the Administration Committee meeting.
- Item 2: Request for Board Action: Approval of Professional Development travel and expenses as listed in the approved FY 23/24 Management Budget.
- Item 3: Request for Board Action: Approval of the 2024 Schedule of Board Meetings
- Item 4: Resolution No. R-48-23: A Resolution to approve the Collective Bargaining Agreement between the DuPage Water Commission and the International Union of Operating Engineers Local 399 (AFL-CIO)
- Item 5: Resolution No. R-49 A Resolution authorizing staff to hold Joint Meetings to discuss the DWC/Customer Contract and the DWC/Chicago contract, pursuant to Section 16 of the current DWC/Customer contract

the renewal of the Unitrends Services and the Purchase and Installation of a new Unitrends Appliance, at a cost of \$83,137.17.

Commissioner Suess asked for clarification of terms and provisions of the agreement with International Union of Operating Engineers Local 399 (AFL-CIO), specifically vacation, sick pay and turnover consistent with all other Commission employees. General Manager May responded that a "me-too" clause is in place to ensure all benefits are consistent among bargaining and nonbargaining unit employees. Additionally, a personnel manual update is underway, which will be presented to the Board at a later date and will include incentive pay considerations for employees that procure and retain professional certifications. Commissioner Van Vooren asked for clarification on the competitive wage in regard to this new contract. General Manager May responded that specific wage ranges and CPI adjustments are not designated in the contract but are a factor of the annual adjustments for all staff associated with the budget approval process. Mr. May further noted that additional information regarding the competitiveness of wages will be presented at the same time as the personnel manual update, after additional data is collected. Chairman Zay thanked staff for their hard work managing numerous simultaneous tasks.

Commissioner Healy moved to adopt item numbers 2 through 6 under the Administration Report section of the agenda in a single group pursuant to the Omnibus Vote Procedures. Seconded by Commissioner Cuzzone and unanimously approved by a Roll Call Vote.

- Ayes: D. Bouckaert, N. Cuzzone, J. Fennell, J. Healy, D. Novotny, D. Russo, F. Saverino, P. Suess, D. Van Vooren, J. Zay
- Nay: None

Absent: J. Pruyn, K. Rush

C. Engineering & Construction Committee

- Item 1: Commissioner Fennell gave a brief update on the Engineering Committee meeting,
- Item 2: Resolution No. R-46-23: A Resolution Approving and Ratifying Task Order 8 Under a Master Contract with DeLasCasas CP, LLC., at a not to exceed cost of \$59,000.00.
- Item 3: Resolution No. R-47-23: A Resolution Approving and Ratifying Task Order 9 Under a Master Contract with DeLasCasas CP, LLC., at a not to exceed cost of \$43,000.00.
- Item 4: Resolution No. R-52-23: A Resolution Approving exterior standpipe cleaning services, with Jetco, Ltd., at a not to exceed cost of \$26,350.00.
- Item 5: Resolution R-53-23: A Resolution Approving a Fifth Amendment to Task Order No. 03 under a Master Contract with Greeley and Hansen, additional cost not-to-exceed \$65,000.00.

Commissioner Fennell moved to approve Items 2 through 5 under the Engineering & Construction Committee Report section of the agenda in a single group pursuant to the Omnibus Vote

Procedures. Seconded by Commissioner Bouckaert, unanimously approved by a roll call vote.

- Ayes: D. Bouckaert, N. Cuzzone, J. Fennell, J. Healy, D. Novotny, D. Russo, F. Saverino, P. Suess, D. Van Vooren, J. Zay
- Nay: None
- Absent: J. Pruyn, K. Rush

VIII. <u>Accounts Payable</u>

A. August 2023

- Item 1: To approve the Accounts Payable in the amount of \$12,696,559.68 (August 2023), subject to submission of all contractually required documentation for invoices that have been received.
- Item 2: To approve the Accounts Payable in the amount of \$4,641,175.00 (August 2023), subject to submission of all contractually required documentation, for invoices that have not yet been received but have been estimated.

Chairman Zay asked for a motion to combine and approve the accounts payable disbursements and the estimated accounts payable for August 2023, Commissioner Russo moved, seconded by Commissioner Healy and unanimously approved by a roll call vote.

Ayes: D. Bouckaert, N. Cuzzone, J. Fennell, J. Healy, D. Novotny, D. Russo, F. Saverino, P. Suess, D. Van Vooren, J. Zay

Nay: None

Absent: J. Pruyn, K. Rush

IX. Chairman's Report

Chairman Zay invited all to the Illinois Municipal League communication event on Friday, September 22, 2023.

X. Old Business

- A. Customer Contract/Customer Meeting General Manager May informed the Commissioners the Customer Meeting information has been sent out, and questions have been very limited to date - likely indicating the effectiveness of the Steering Group and enhanced communication activities relative to this matter.
- B. Chicago contract update

| **4** of 6 |

Time is of the essence; DWC will continue to faithfully negotiate with the City of Chicago, but it does not appear that satisfactory terms will be agreed to in time for authorization of a new contract. The existing contract includes more favorable terms, so extension of the current contract is likely to be in the best interest of the Commission and our customers.

- C. Source Water project update/North Route Report
 - A presentation will be made at the October 19th Board meeting; Carollo Engineers will be presenting an updated study on the North route which is under validation review by Burns & McDonnell, as well as financial review by Raftelis. The October meeting will provide an opportunity to investigate the engineering, financial feasibility, and overall viability of the project. Commissioner Suess asked if decisions will be made at that meeting. General Manager May responded that the Board will not be asked to commit to the project at that time, but that the information presented may be pertinent to the length of time most appropriate for the extension of the Chicago contract. As the source water contract advances, additional discussion, data, and resources will be provided, which will continue to inform the Commissioners on whether to take the next step at that time. Commissioner Van Vooren asked why the focus of the engineering firms is on the North route only, when the Central route is shorter and more cost effective. General Manager May agreed that the Central route is most cost effective and shortest without partners, however, it is the most complex; the north route presents the opportunity to engage with additional partners and control some of the risk associated with uncertainty as compared to the central route. Commissioner Russo noted that it may be in the Commission's best interest to secure critical real estate assets early, noting that may be a critical component to both cost and schedule.
- D. Bylaw update

The current Bylaws are being updated and will be presented to the Board for consideration at a future date.

XI. New Business

No new business was offered.

XII. Executive Session

A motion was made by Commissioner Russo to enter into Executive Session to discuss matters related to the acquisition of real estate pursuant to 5 ILCS 120/2(c)(5) and to discuss pending, probable, or imminent litigation pursuant to 5 ILCS 120/2(c)(11). Seconded by Commissioner Healy and unanimously approved by a roll call vote.

- Ayes: D. Bouckaert, N. Cuzzone, J. Fennell, J. Healy, D. Novotny, D. Russo, F. Saverino, P. Suess, D. Van Vooren, J. Zay
- Nay: None

Absent: J. Pruyn, K. Rush

5 of 6

The Commission went into Executive Session at 7:01 PM.

Commissioner Healy moved to come out of Executive Session at 7:42 PM, seconded by Commissioner Saverino and unanimously approved by a voice vote. All present voting aye, motion carried.

XIII. <u>Adjournment</u>

Commissioner Cuzzone made a motion to adjourn, seconded by Commissioner Healy, unanimously approved by a voice vote. All aye, motion carried.

Meeting adjourned at 7:45 PM.



MEMORANDUM

To: Chairman and Commissioners

From: Bill Fates, Treasurer

Date: 10/10/2023

Subject: TREASURER'S REPORT – September 30, 2023

I am pleased to report that I have reviewed and approved all journal entries and bank reconciliations for the month of September. I have also reviewed the monthly financial statements and budget status reports and found them to be in order.

Summary of Cash & Investments (Page 4)

- 1. Cash and investments totaled \$230.5 million on September 30th, an increase of \$1.6 million compared to the previous month.
- 2. The balance in the BMO Harris checking account was \$25.4 million on September 30th, an increase of \$0.6 million compared to the \$24.8 million reported last month. The Waterlink Escrow account had a balance of \$3.5 million. The BMO Harris money market accounts had \$2.8 million at monthend, relatively unchanged from the prior month.
- During the month of September, the IIIT money market accounts increased by \$1.1 million from the prior month. Corporate notes and asset backed/collateralized mortgage obligations increased by \$1.0 million and \$2.1 million, respectively. In addition, U.S. Agency investments decreased by \$3.9 million.
- 4. The current holdings of cash and investments are in compliance with the approved investment policy.
- 5. For the five months ended September 30, 2023, the Commission's cash and investments increased a total of \$2.8 million.
 - The Operating & Maintenance Account decreased by \$6.9 million for an ending balance of \$28.2 million.
 - The Waterlink Escrow Account increased by \$3.5 million.
 - The General Account increased by approximately \$2.0 million for an ending balance of \$29.3 million.
 - The Operating Reserve Account increased by approximately \$1.6 million for a balance of \$75.7 million.

- The Long-Term Capital Reserve Account increased by approximately \$2.2 million for a balance of \$27.0 million.
- The Capital Reserve Fund increased by approximately \$308,000 for a balance of \$66.7 million.

					Increase
ACCOUNT	Bala	ance 4/30/2023	Bal	ance 9/30/2023	(Decrease)
Operations & Maintenance	\$	35,062,282	\$	28,202,656	\$ (6,859,626)
Waterlink Escrow		-		3,536,295	3,536,295
General Account		27,337,988		29,313,487	1,975,499
Operating Reserve		74,109,825		75,729,866	1,620,041
Long-Term Capital Reserve		24,832,174		27,021,550	2,189,376
Capital Reserve		66,393,788		66,701,383	307,595
Total Cash & Investments	\$	227,736,057	\$	230,505,237	\$ 2,769,180

Summary of the Changes in Cash and Investments by Account

Schedule of Investments (Pages 5-11)

- 1. The average yield to maturity on the Commission's investments was 3.32%, up from the prior month average yield to maturity of 3.15%.
- 2. The portfolio ended the month of September 2023 with \$7.6 million of unrealized losses, compared to \$6.0 million in unrealized losses at April 30, 2023.
- 3. The amortized cost of our investments was \$201.5 million at September 30th.

Statement of Cash Flows (Page 12)

- 1. The statement of cash flows shows a breakdown of the \$2.8 million increase in cash and investments for the fiscal year.
- 2. Operating activities increased cash by approximately \$1.1 million as of the end of September 2023.
- 3. The decrease in Loans Receivable increased cash by approximately \$230,000.
- 4. Capital Assets purchased were \$2.6 million. Net escrow funds received was \$2.9 million.
- 5. Cash flow from investment activity generated approximately \$1.2 million of income.

Reserve Analysis (Page 13)

- 1. The Operating Reserve account was \$75.7 million which is approximately 180 days, this amount meets the minimum balance per the reserve policy.
- 2. The Operating and Maintenance Account was \$26.6 million which is a balance currently sufficient to cover an estimated 63 days of normal operation and maintenance costs.

| **2** of 3 |

Respectfully submitted,

Wull fates, CPA Treasurer

Dupage Water Commission Treasurer's Report SUMMARY OF CASH AND INVESTMENTS 9/30/2023

FUNDS CONSIST OF:	9/30/2023		8/31/2023	Inc	rease/(Decrease)
PETTY CASH	\$ 1,300.00	Ś	1,300.00	\$	-
OPERATING & MAINTENANCE	25,431,636.31		24,803,686.53		627,949.78
WATERLINK ESCROW	3,536,295.34		2,689,178.65		847,116.69
TOTAL CASH	\$ 28,969,231.65	\$	27,494,165.18	\$	1,475,066.47
BMO HARRIS MONEY MARKET FUNDS	\$ 2,769,719.72	\$	2,764,266.92	\$	5,452.80
IIIT MONEY MARKET FUNDS	6,507,097.97		5,365,807.10		1,141,290.87
U. S. TREASURY INVESTMENTS	91,528,439.67		91,722,605.75		(194,166.08)
U. S. AGENCY INVESTMENTS	21,521,800.11		25,451,585.25		(3,929,785.14)
MUNICIPAL BONDS	7,871,291.11		7,872,147.48		(856.37)
COMMERCIAL PAPER	9,790,918.89		9,744,827.22		46,091.67
ASSET BACKED SEC/COLLATERALIZED MORTGAGE OBLIG	34,173,744.61		32,078,554.70		2,095,189.91
CERTIFICATES OF DEPOSIT	0.00		0.00		-
CORPORATE NOTES	 27,372,993.45		26,367,779.60		1,005,213.85
TOTAL INVESTMENTS	\$ 201,536,005.53	\$	201,367,574.02	\$	168,431.51
TOTAL CASH AND INVESTMENTS	\$ 230,505,237.18	\$	228,861,739.20	\$	1,643,497.98
	9/30/2023		8/31/2023		% CHANGE
IIIT MONEY MARKET FUNDS	 3.1%		2.8%		21.3%
BMO HARRIS MONEY MARKET FUNDS	1.4%		1.4%		0.2%
U. S. TREASURY INVESTMENTS	45.4%		45.5%		-0.2%
U. S. AGENCY INVESTMENTS	10.7%		12.6%		-15.4%
MUNICIPAL BONDS	3.9%		3.9%		0.0%
COMMERCIAL PAPER	4.9%		4.8%		0.5%
ASSET BACKED SEC/COLLATERALIZED MORTGAGE OBLIG	17.0%		15.9%		6.5%
CERTIFICATES OF DEPOSIT	0.0%		0.0%		N/A
CORPORATE NOTES	 13.6%		13.1%		3.8%
TOTAL INVESTMENTS	 100.0%		100.0%		0.1%

Note 1 - Investments are carried at amortized cost.

									110071755		10001150
	COUPON	DUDCUACE	MATURITY		YIELD TO		PAR	PURCHASE	AMORTIZED		ACCRUED
FUND SOURCE	RATE	PURCHASE DATE	MATURITY DATE		MATURITY (COST)		VALUE	PURCHASE	DISCOUNT (PREMIUM)	AMORTIZED COST	09/30/23
TOND SOURCE	INATE	DATE	DATE		(0001)		VALUE	PRICE	(FILEINIONI)	AMONTIZED COST	05/50/25
Water Fund Oper. & Maint. Acct. (01-121103)											
BMO Harris - Money Market	2.400%	09/30/23	10/01/23	1	2.400%	\$	2,769,719.72	\$ 2,769,719.72	0.00	\$ 2,769,719.72	-
Water Fund General Account (01-121700)											
IIIT - Money Market	5.438%	09/30/23	10/01/23	1	5.438%		5,718,076.51	5,718,076.51	0.00	5,718,076.51	-
US Treasury Notes	0.125%	11/28/22	10/15/23	15	4.770%		1,000,000.00	960,507.81	37,769.79	998,277.60	577.19
US Treasury Notes	0.250%	11/28/22	11/15/23	46	4.800%		1,000,000.00	957,656.25	36,930.49	994,586.74	944.29
US Treasury Notes	0.125%	02/06/23	12/15/23	76	4.930%		2,000,000.00	1,920,859.38	60,055.26	1,980,914.64	737.70
US Treasury Notes	0.125%	02/06/23	01/15/24	107	4.910%		2,000,000.00	1,913,515.63	59,679.27	1,973,194.90	529.89
US Treasury Notes	0.125%	03/22/23	02/15/24	138	4.670%		4,000,000.00	3,841,093.75	92,936.08	3,934,029.83	638.59
US Treasury Notes	0.250%	03/22/23	03/15/24	167	4.610%		4,000,000.00	3,834,531.25	88,956.74	3,923,487.99	439.56
Liberty Street FDG LLC	0.000%	07/18/23	10/13/23	13	5.510%		1,000,000.00	986,853.33	11,333.34	998,186.67	
Manhattan Asset FDG	0.000%	06/30/23	11/08/23	39	5.540%		1,000,000.00	980,240.83	14,027.50	994,268.33	-
MUFG Bank LTD NY	0.000%	06/23/23	12/19/23	80	5.690%		1,000,000.00	972,503.61	15,361.11	987,864.72	-
NATIXIS NY	0.000%	06/27/23	01/16/24	108	5.780%		1,000,000.00	968,422.22	14,933.33	983,355.55	-
ING (US) Funding LLC	0.000%	06/30/23	01/31/24	123	5.730%		1,000,000.00	966,913.89	14,311.67	981,225.56	
Cooperative Rabobank UA	0.000%	06/27/23	03/08/24	160	5.650%		1,000,000.00	961,537.50	14,480.00	976,017.50	-
MUFG Bank LTD NY	0.000%	08/17/23	04/15/24	190	5.810%		2,000,000.00	1,924,845.56	13,975.00	1,938,820.56	-
Cooperative Rabobank UA	0.000%	08/17/23	05/10/24 84	223	5.820% 5.004%	Ś	2,000,000.00	1,917,230.00 \$ 28.824,787,52	13,950.00	1,931,180.00	-
Water Fund Operating Reserve (01-121800)	Weighted Ave	g Maturity	84	-	5.004%	Ş	29,718,076.51	\$ 28,824,787.52	488,699.58	\$ 29,313,487.10 \$	3,867.22
IIIT - Money Market	5.438%	09/30/23	10/01/23	1	5.438%		737,859.21	737,859.21	0.00	737,859.21	
US Treasury Notes	1.750%	01/02/20	12/31/24	458	1.650%		500,000.00	502,363.28	(1,770.19)	500,593.09	2,211.28
US Treasury Notes	1.375%	02/03/20	01/31/25	489	1.370%		300,000.00	300,023.44	(17.16)	300,006.28	694.97
US Treasury Notes	2.000%	05/06/21	02/15/25	504	0.490%		1,000,000.00	1,056,406.25	(35,801.79)	1,020,604.46	2,554.35
US Treasury Notes	1.125%	03/02/20	02/28/25	517	0.830%		1,000,000.00	1,014,335.94	(10,275.93)	1,004,060.01	958.10
US Treasury Notes	0.250%	06/29/21	09/30/25	731	0.760%		700,000.00	685,207.03	7,839.42	693,046.45	4.78
US Treasury Notes	0.250%	11/03/20	10/31/25	762	0.390%		500,000.00	496,523.44	2,024.50	498,547.94	523.10
US Treasury Notes	0.375%	12/08/20	11/30/25	792	0.380%		160,000.00	159,968.75	17.64	159,986.39	201.64
US Treasury Notes	0.375%	01/05/21	12/31/25	823	0.370%		1,500,000.00	1,500,410.16	(224.81)	1,500,185.35	1,421.54
US Treasury Notes	0.375%	03/01/21	01/31/26	854	0.690%		1,000,000.00	984,765.63	7,994.86	992,760.49	631.79
US Treasury Notes	1.625%	03/01/21	02/15/26	869	0.690%		1,000,000.00	1,045,585.94	(23,724.84)	1,021,861.10	2,075.41
US Treasury Notes	0.500%	09/03/21 06/02/21	02/28/26 03/31/26	882	0.720%		1,000,000.00	990,507.81 749,707.03	4,374.31	994,882.12 749,848.27	425.82 15.37
US Treasury Notes US Treasury Notes	0.750%	06/02/21	03/31/26	913 943	0.760%		750,000.00 750,000.00	749,121.09	141.24 416.64	749,848.27	2,353.94
US Treasury Notes	1.625%	11/05/21	04/30/20	958	1.050%		680,000.00	697,265.63	(7,263.69)	690,001.94	4,173.78
US Treasury Notes	0.750%	08/02/21	05/31/26	974	0.630%		500,000.00	502,753.91	(1,232.30)	501,521.61	1,260.25
US Treasury Notes	0.875%	10/26/21	06/30/26	1,004	1.150%		1,000,000.00	987,304.69	5,235.79	992,540.48	2,211.28
US Treasury Notes	0.625%	11/02/21	07/31/26	1,035	1.120%		750,000.00	732,744.14	6,948.20	739,692.34	789.74
US Treasury Notes	0.750%	01/05/22	08/31/26	1,066	1.350%		750,000.00	729,902.34	7,499.66	737,402.00	479.05
US Treasury Notes	0.875%	12/02/21	09/30/26	1,096	1.210%		600,000.00	590,648.44	3,530.09	594,178.53	14.34
US Treasury Notes	1.250%	02/14/22	11/30/26	1,157	1.920%		1,500,000.00	1,453,886.72	15,652.16	1,469,538.88	6,301.23
US Treasury Notes	1.250%	02/14/22	12/30/26	1,187	1.930%		1,500,000.00	1,453,007.81	15,672.86	1,468,680.67	4,738.45
US Treasury Notes	2.750%	05/04/22	04/30/27	1,308	2.960%		1,000,000.00	990,312.50	2,738.23	993,050.73	11,508.15
US Treasury Notes	2.375%	07/06/22	05/15/27	1,323	2.910%		750,000.00	731,923.83	4,605.65	736,529.48	6,728.09
US Treasury Notes	2.625%	06/03/22	05/31/27	1,339	2.940%		500,000.00	492,812.50	1,912.20	494,724.70	4,410.86
US Treasury Notes	2.625%	06/03/22	05/31/27	1,339	2.920%		1,000,000.00	986,289.06	3,647.73	989,936.79	8,821.72
US Treasury Notes US Treasury Notes	3.250% 2.750%	08/05/22 08/05/22	06/30/27 07/31/27	1,369 1,400	2.780% 2.770%		1,000,000.00 600,000.00	1,021,250.00 599,320.31	(5,009.78) 157.51	1,016,240.22 599,477.82	8,213.32 2,779.89
US Treasury Notes	2.750%	08/05/22 01/06/23	12/31/27	1,400	2.770%		580,000.00	599,320.31 578,187.50	266.90	578,454.40	2,779.89 5,679.82
US Treasury Notes	3.875%	02/02/23	01/31/28	1,553	3.940%		650,000.00	645,962.89	200.90 533.41	578,454.40 646,496.30	3,832.88
US Treasury Notes	4.000%	02/02/23	02/29/28	1,584	4.240%		200,000.00	197,882.81	246.08	198,128.89	681.32
US Treasury Notes	1.125%	09/11/23	02/29/28	1,613	4.450%		700,000.00	606,621.09	1,144.35	607,765.44	670.67
US Treasury Notes	3.500%	05/02/23	04/30/28	1,674	3.600%		1,500,000.00	1,493,320.31	556.34	1,493,876.65	21,970.11
US Treasury Notes	1.250%	09/13/23	04/30/28	1,674	4.480%		2,000,000.00	1,732,812.50	2,844.10	1,735,656.60	10,461.96
US Treasury Notes	3.625%	06/05/23	05/31/28	1,705	3.700%		750,000.00	747,539.06	159.38	747,698.44	9,136.78
Inter-American Devel Bk Notes	0.500%	09/23/21	09/23/24	359	0.520%		710,000.00	709,474.60	353.78	709,828.38	78.89

	1 1				YIELD TO	,	1	AMORTIZED		ACCRUED
	COUPON	PURCHASE	MATURITY		MATURITY	PAR	PURCHASE	DISCOUNT		INTEREST
FUND SOURCE	RATE	DATE	DATE		(COST)	VALUE	PORCHASE	(PREMIUM)	AMORTIZED COST	09/30/23
TOND SOURCE	INATE	DATE	DATE		(0001)	VALUE	FRICE	(PREIMIONI)	AMORTIZED COST	03/30/23
Water Fund Operating Reserve (01-121800) Continued										
OR ST Dept of Trans Txbl Rev Bonds	1.946%	11/07/19	11/15/23	46	1.950%	300,000.00	300,000.00	0.00	300,000.00	2,205.47
Houston, TX Txbl GO Bonds	1.950%	08/23/19	03/01/24	153	1.950%	765,000.00	765,000.00	0.00	765,000.00	1,243.13
New York St Urban Dev Corp SAL Bonds	2.020%	10/24/19	03/15/24	167	2.020%	680,000.00	680,000.00	0.00	680,000.00	610.49
TX ST Trans Comm Txbl GO Bonds	4.000%	12/11/19	04/01/24	184	1.990%	410,000.00	443,812.70	(29,878.99)	413,933.71	8,200.00
WI St Txbl GO Bonds	1.775%	02/11/20	05/01/24	214	1.780%	200,000.00	200,000.00	0.00	200,000.00	1,479.17
WI St Txbl GO Bonds	1.857%	10/02/19	05/01/24	214	1.860%	275,000.00	275,000.00	0.00	275,000.00	2,127.81
Connectict St A Txbl Municipal Bonds	1.998%	06/11/20	07/01/24	275	2.000%	120,000.00	120,000.00	0.00	120,000.00	599.40
NYC, NY Txbl GO Bonds	1.790%	10/04/19	10/01/24	367	1.790%	675,000.00	675,000.00	0.00	675,000.00	6,041.25
NY ST Urban Dev Corp Bonds	1.115%	06/18/20	03/15/25	532	1.120%	395,000.00	395,000.00	0.00	395,000.00	195.74
FL ST Board of Admin Txbl Rev	1.258%	09/16/20	07/01/25	640	1.110%	100,000.00	100,707.00	(448.70)	100,258.30	314.50
FL ST Board of Admin Txbl Rev	1.258%	09/16/20	07/01/25	640	1.260%	410,000.00	410,000.00	0.00	410,000.00	1,289.45
Los Angeles CCD, CA Txbl GO Bonds	0.773%	11/10/20	08/01/25	671	0.770%	275,000.00	275,000.00	0.00	275,000.00	354.29
MN St Txbl GO Bonds	0.630%	08/25/20	08/01/25	671	0.630%	740,000.00	740,000.00	0.00	740,000.00	777.00
New York St Dorm Auth Municipal Bonds	2.888%	03/25/22	03/15/27	1,262	2.890%	185,000.00	185,000.00	0.00	185,000.00	237.46
FN AL2092	3.000%	03/06/18	07/01/27	1,370	2.980%	89,499.03	89,610.90	(66.76)	89,544.14	223.75
FN AP4718	2.500%	07/20/18	08/01/27	1,401	2.750%	80,910.39	79,304.80	923.19	80,227.99	168.56
Fannie Mae Pool	3.500%	04/05/18	02/01/28	1,585	3.230%	128,581.85	131,515.13	(1,638.68)	129,876.45	375.03
Fannie Mae Pool	3.500%	04/05/18	03/01/28	1,614	3.230%	24,508.63	25,067.73	(309.84)	24,757.89	71.48
FR ZT1267	2.500%	08/21/19	05/01/28	1,675	2.320%	96,937.31	98,285.34	(637.07)	97,648.27	201.95
FN CA1940	4.000%	07/11/18	06/01/28	1,706	3.640%	103,651.08	106,728.21	(1,624.61)	105,103.60	345.50
FNMA Pool #AU1266	3.000%	10/31/17	07/01/28	1,736	2.720%	131,865.70	135,224.16	(1,862.84)	133,361.32	329.66
FG J32374	2.500%	02/17/22	11/01/28	1,859	2.220%	218,655.95	222,482.44	(923.42)	221,559.02	455.53
Fannie Mae Pool	4.000%	03/18/19	03/01/29	1,979	3.630%	55,564.32	57,274.67	(779.91)	56,494.76	185.21
FNMA Pool #AS4197	3.500%	07/16/15	01/01/30	2,285	3.000%	58,548.45	61,988.15	(1,952.61)	60,035.54	170.77
FHLMC Pool #U49048	3.000%	03/17/16	08/01/30	2,497	2.630%	115,409.72	120,476.92	(2,658.11)	117,818.81	288.52
FNMA Pool #AL7738	3.500%	02/17/16	11/01/30	2,589	2.960%	117,117.45	124,711.80	(3,935.04)	120,776.76	341.59
FR ZS7331	3.000%	02/13/20	12/01/30	2,619	2.600%	209,187.09	217,097.00	(2,652.70)	214,444.30	522.97
FN FM1082	3.000%	08/19/19	09/01/31	2,893	2.720%	142,195.18	146,305.53	(1,405.04)	144,900.49	355.49
FG G16720	3.500%	01/25/19	11/01/31	2,954	3.340%	118,274.82	120,178.29	(697.00)	119,481.29	344.97
FG G16635	3.000%	04/18/19	02/01/32	3,046	2.930%	198,085.11	199,655.88	(545.92)	199,109.96	495.21
FN FS2986	4.000%	10/21/22	10/01/32	3,289	4.370%	362,275.43	351,520.37	1,021.33	352,541.70	1,207.58
Fannie Mae Pool	3.500%	02/13/18	01/01/33	3,381	3.300%	130,965.40	133,993.95	(1,144.76)	132,849.19	381.98
Freddie Mac Pool	4.000%	06/07/18	02/01/33	3,412	3.730%	44,351.86	45,689.35	(484.11)	45,205.24	147.84
FN CA1455	4.000%	12/20/18	03/01/33	3,440	3.760%	164,184.29	168,455.64	(1,437.79)	167,017.85	547.28
FN BM5830	3.500%	06/05/19	04/01/34	3,836	3.180%	178,479.32	185,172.29	(1,940.60)	183,231.69	520.56
FN FM0047	3.000%	06/17/21	12/01/34	4,080	2.450%	203,807.74	216,704.94	(2,193.70)	214,511.24	509.52
FN FM2694	3.000%	06/05/19	03/01/35	4,170	2.570%	221,436.39	233,338.59	(2,804.24)	230,534.35	553.59
FR SB0759	4.500%	10/18/22	03/01/35	4,170	4.630%	241,593.91	238,573.98	232.66	238,806.64	905.98
FR SB0364	3.500%	06/21/21	06/01/35	4,262	2.830%	189,965.68	204,688.06	(2,395.39)	202,292.67	554.07
FR SB0666	4.000%	05/13/22	06/01/35	4,262	3.750%	391,161.03	401,429.02	(1,082.20)	400,346.82	1,303.87
FN FM3701	2.500%	07/27/20	07/01/35	4,292	2.040%	191,733.02	202,967.36	(2,389.10)	200,578.26	399.44
FR SB0361	3.000%	03/20/23	07/01/35	4,292	3.530%	342,792.74	324,849.68	779.96	325,629.64	856.98
FN FM5714 FHR 5050 XL	4.000% 1.000%	03/19/21 02/11/22	11/01/35 07/01/36	4,415 4,658	3.230% 1.180%	159,981.58 232,754.65	174,279.94 227,226.71	(2,466.16) 628.13	171,813.78 227,854.84	533.27 193.96
	1.000%	02/11/22	07/01/30	4,030	1.100%	232,734.03	227,220.71	028.13	227,034.04	155.50
Water Fund Operating Reserve (01-121800) Continued FHMS K724 A2	3.062%	02/02/21	11/01/23	32	0.580%	179,056.91	191,150.24	(11,719.19)	179.431.05	456.89
FHLMC Multifamily Structured Pool	2.951%	12/15/17	02/01/23	124	2.600%	19,722.75	20,116.52	(372.07)	19,744.45	430.89
Fannie Mae ACES	3.346%	12/13/17	02/01/24	124	2.000%	87,460.76	91,710.79	(3,829.18)	87,881.61	243.87
FHLMC Multifamily Structured Pool	3.064%	05/31/22	03/01/24	306	3.000%	697,330.85	698,256.99	(569.93)	697,687.06	1,780.52
FHMS K047 A1	2.827%	06/18/19	12/01/24	428	2.490%	78,475.30	79,824.09	(1,059.38)	78,764.71	184.87
		,, 15	,,4	120		,	,	(2,225.50)	,, .	

	1 1				YIELD TO			AMORTIZED		ACCRUED
	COUPON	PURCHASE	MATURITY		MATURITY	PAR	PURCHASE	DISCOUNT		INTEREST
FUND SOURCE	RATE	DATE	DATE		(COST)	VALUE	PRICE	(PREMIUM)	AMORTIZED COST	09/30/23
FHMS K043 A2	3.062%	03/19/20	12/01/24	428	1.950%	190,000.00	199,410.94	(7,063.70)	192,347.24	484.82
FHMS K046 A2	3.205%	08/08/22	03/01/25	428 518	3.510%	710,000.00	704,702.73	2,371.32	707,074.05	1,896.29
FHMS K047 A2	3.329%	05/24/22	05/01/25	579	3.100%	710,000.00	714,548.44	(2,098.30)	712,450.14	1,969.66
FHMS K736 A1	1.895%	09/04/19	06/01/25	610	1.800%	54,386.96	54,658.89	(192.46)	54,466.43	85.89
FHLMC Multifamily Structured Pool	3.139%	04/11/19	06/01/25	610	2.780%	396,629.38	404,561.57	(5,771.77)	398,789.80	1,037.52
FHLMC Series K049 A2	3.010%	09/06/22	07/01/25	640	3.770%	565,000.00	553,545.51	4,341.35	557,886.86	1,417.21
FHMS K733 A2	3.750%	08/15/23	01/01/26	824	5.240%	373,136.13	362,796.53	677.77	363,474.30	1,166.05
FHMS K054 A2	2.745%	04/14/23	01/01/26	824	4.370%	420,000.00	402,609.38	2,977.25	405,586.63	960.75
FHMS KJ31 A1 FHMS K737 A1	0.569% 2.116%	10/20/20	05/01/26	944 975	0.570% 2.030%	20,540.10	20,539.69	0.22	20,539.91 421.957.21	9.74 742.49
FHMS K737 A1 FHMS K058 A2	2.116% 2.653%	01/22/20 04/12/23	06/01/26 08/01/26	1,036	2.030%	421,072.09 740,000.00	423,174.92 708,839.06	(1,217.71) 4,440.50	421,957.21 713,279.56	1,636.02
FHMS K058 A2 FHMS K061 A2	2.053%	05/24/23	11/01/26	1,036	4.020%	515.000.00	499.147.66	1,639.46	500.787.12	1,636.02
FHMS K061 A2	3.430%	05/24/23	01/01/20	1,128	4.340%	735,000.00	712,749.02	2,194.71	714,943.73	2,100.88
FHLMC Multifamily Structured Pool	3.243%	06/13/23	04/01/27	1,105	4.440%	765,000.00	733.055.27	2,531.64	735,586.91	2,067.41
FHMS KJ40 A1	3.400%	07/14/22	06/01/28	1,706	3.400%	325,170.72	325,166.78	0.81	325,167.59	921.32
FNA 2023-M6 A2	4.190%	07/31/23	07/01/28	1,736	4.580%	725,000.00	712,708.98	424.06	713,133.04	2,531.46
FHMS K506 A2	4.650%	09/14/23	08/01/28	1,767	4.990%	720,000.00	709,349.04	92.55	709,441.59	2,790.00
FHMS K507 A2	4.800%	09/20/23	09/01/28	1,798	5.070%	710,000.00	701,513.37	13.19	701,526.56	2,840.00
FHMS K750 A1	3.000%	11/03/22	11/01/28	1,859	4.260%	620,667.71	579,420.01	6,253.08	585,673.09	1,551.67
FHMS KJ45 A1	4.455%	05/25/23	11/01/28	1,859	4.460%	709,152.94	709,151.52	0.09	709,151.61	2,632.73
FHMS KJ43 A1	4.377%	12/15/22	12/01/28	1,889	4.380%	682,748.29	682,736.66	1.55	682,738.21	2,490.32
FHMS K752 A1	4.284%	08/24/23	01/01/29	1,920	4.910%	334,541.22	324,659.21	191.88	324,851.09	1,194.31
FHMS KJ44 A1	4.558%	02/23/23	01/25/29	1,944	4.560%	343,335.41	343,324.79	1.09	343,325.88	1,304.10
FHMS KJ42 A1	3.902%	09/15/22	07/01/29	2,101	3.900%	425,463.70	425,447.51	2.49	425,450.00	1,383.47
FHR 4096 PA	1.375%	02/21/20	08/01/27	1,401	1.490%	178,161.98	176.714.42	700.57	177.414.99	204.14
FNR 2012-107 GA	1.500%	12/03/19	09/01/27	1,401	1.690%	73,561.14	72,543.93	502.13	73,046.06	91.95
FHS 287 150	1.500%	12/03/15	10/01/27	1,452	1.840%	91,154.01	88,419.39	1,613.92	90,033.31	113.94
FNR 2012-145 EA	1.250%	02/07/20	01/01/28	1,554	1.440%	94,803.24	93,458.96	619.40	94,078.36	98.75
FNR 2013-39 MP	1.750%	12/09/19	05/01/28	1,675	1.860%	205,597.08	203,862.36	786.66	204,649.02	299.83
FNR 2013-19 GE	2.500%	10/25/19	03/01/33	3,440	2.400%	140,221.63	141,755.28	(450.87)	141,304.41	292.13
Freddie Mac	3.000%	05/03/19	04/01/34	3,836	2.960%	253,346.28	254,593.23	(368.22)	254,225.01	633.37
FHR 3745 NP	4.000%	09/12/19	06/01/39	5,723	3.740%	20,828.46	21,572.90	(152.57)	21,420.33	69.43
FNR 2013-75 PC	2.500%	04/15/20	04/01/43	7,123	2.200%	182,635.18	192,508.89	(1,483.24)	191,025.65	380.49
FNR 2015-33 P	2.500%	02/14/20	06/01/45	7,915	2.400%	145,253.91	148,022.81	(395.56)	147,627.25	302.61
FNR 2016-19 AH	3.000%	07/08/20	04/01/46	8,219	2.580%	93,168.99	100,604.32	(930.11)	99,674.21	232.92
FHR 5000 LB FNR 2016-79 HA	1.250% 2.000%	08/07/20	07/01/46	8,310 8,433	1.160% 1.830%	216,885.36 143.633.14	221,155.30	(517.14) (658.09)	220,638.16 148.226.67	225.92 239.39
FNR 2016-79 HA	2.000%	06/05/20	11/01/46	8,433	1.830%	143,033.14	148,884.76	(658.09)	148,220.07	239.39
Fannie Mae Notes	2.500%	02/07/19	02/05/24	128	2.580%	605,000.00	602,749.40	2,093.81	604,843.21	2,352.78
Freddie Mac Notes	5.150%	01/24/23	01/24/25	482	5.150%	700,000.00	700,000.00	0.00	700,000.00	6,709.31
Federal Home Loan Bank Notes	0.500%	04/15/20	04/14/25	562	0.600%	350,000.00	348,264.00	1,202.07	349,466.07	811.81
Fannie Mae Notes	0.625%	06/01/20	04/22/25	570	0.500%	500,000.00	502,950.00	(2,009.64)	500,940.36	1,380.21
Fannie Mae Notes	0.625%	04/22/20	04/22/25	570	0.670%	1,225,000.00	1,222,476.50	1,736.29	1,224,212.79	3,381.51
Fannie Mae Notes	0.500%	06/29/20	06/17/25	626	0.470%	1,000,000.00	1,001,280.00	(838.74)	1,000,441.26	1,444.44
Freddie Mac Notes	0.375%	07/21/20	07/21/25	660	0.480%	420,000.00	417,908.40	1,335.92	419,244.32	306.25
Federal Home Loan Bank Notes	0.375%	09/10/20	09/04/25	705	0.440%	150,000.00	149,550.00	275.84	149,825.84	42.19
Freddie Mac Notes	0.375%	09/23/20	09/23/25	724	0.440%	680,000.00	677,953.20	1,235.49	679,188.69	56.67
Federal Home Loan Bank Notes Federal Home Loan Bank Notes	1.100% 1.100%	07/20/22 08/03/22	08/20/26 08/20/26	1,055 1.055	3.410% 3.000%	770,000.00 770.000.00	702,617.30 714.521.50	19,781.25 15.915.35	722,398.55 730,436.85	964.64 964.64
Federal Home Loan Bank Notes	0.830%	08/03/22	08/20/28	1,055	3.370%	740.000.00	662,492.40	19,329,52	681.821.92	964.64 870.12
Federal Home Loan Bank Notes	1.020%	08/19/22	02/10/27	1,223	3.240%	740,000.00	707,608.20	17,999.41	725,607.61	817.70
	2.02070	55/10/22	52,29,27	1,243	5.24070	/ 00,000.00	707,000.20	17,555.41	, 25,007.01	517.70
Bank of America Corp Notes	3.841%	06/30/23	04/25/25	573	4.930%	740,000.00	726,080.60	1,946.62	728,027.22	12,316.81
Citigroup Inc Corp Notes	4.140%	07/06/23	05/24/25	602	5.080%	360,000.00	354,002.40	758.42	354,760.82	5,257.80
Morgan Stanley	2.720%	08/14/23	07/22/25	661	4.320%	370,000.00	359,092.40	739.50	359,831.90	1,928.93
BMW US Capital LLC	5.300%	08/11/23	08/11/25	681	5.300%	570,000.00	569,965.80	2.39	569,968.19	4,195.83
Citibank NA Corp Notes	5.864%	09/29/23	09/29/25	730	5.860%	385,000.00	385,000.00	0.00	385,000.00	125.42
Wells Fargo & Co	2.164%	06/30/23	02/11/26	865	4.530%	380,000.00	358,058.80	2,132.22	360,191.02	1,142.11
Merck & Co Inc Corp Notes	0.750%	03/15/23	02/24/26	878	4.570%	390,000.00	349,443.90	7,531.31	356,975.21	300.63
JPMorgan Chase & Co	2.595%	06/30/23	02/24/26	878	4.630%	755,000.00	717,015.95	3,641.77	720,657.72	2,013.65
Goldman Sachs Group Inc	3.750% 5.000%	08/14/23	02/25/26 02/27/26	879 881	5.400% 5.060%	365,000.00	350,918.30 314.480.25	729.94 102.43	351,648.24 314,582,68	1,368.75 1.487.50
Eli Lilly & Co Corp Notes Colgate Palmolive Co Corp Notes	4.800%	02/27/23	02/2//26	881	5.060% 4.820%	315,000.00 690.000.00	314,480.25 689,599.80	102.43	314,582.68 689.677.58	1,487.50
John Deere Capital Corp Notes	4.800%	03/02/23	03/02/26	885	4.820%	345,000.00	344,962.05	7.34	344,969.39	1,355.08
Roche Holdings Inc Corp Notes	0.991%	03/05/23	03/05/26	887	4.240%	575.000.00	524.244.75	8.530.69	532.775.44	411.54
Nestle Holdings Inc Corp Notes	5.250%	03/14/23	03/13/26	895	5.260%	265,000.00	264,912.55	16.05	264,928.60	695.63
Commonwealth Bk Austr NY Corp Notes	5.316%	03/13/23	03/13/26	895	5.320%	690,000.00	690,000.00	0.00	690,000.00	1,834.02
Paccar Financial Corp Corp Notes	4.450%	03/30/23	03/30/26	912	4.470%	350,000.00	349,765.50	39.58	349,805.08	43.26
Walmart Inc Corp Notes	4.000%	04/18/23	04/15/26	928	4.020%	155,000.00	154,931.80	10.36	154,942.16	2,807.22
Caterpillar Finl Serv Corp Notes	4.350%	05/15/23	05/15/26	958	4.370%	580,000.00	579,727.40	34.57	579,761.97	9,531.33
Toyota Motor Credit Corp Notes	4.450%	05/18/23	05/18/26	961	4.470%	450,000.00	449,739.00	32.39	449,771.39	7,398.13
State Street Corp Notes	5.104%	05/18/23	05/18/26	961	5.100%	530,000.00	530,000.00	0.00	530,000.00	9,993.92
Bank of New York Mellon Corp Notes	5.148%	05/24/23	05/22/26	965	5.150%	1,065,000.00	1,065,000.00	0.00	1,065,000.00	19,341.47
Bristol Myers Squibb Co	3.200%	08/14/23	06/15/26	989	4.850%	380,000.00	363,553.60	762.00	364,315.60	3,580.44
American Honda Finance Corp Notes	5.250%	07/07/23	07/07/26	1,011	5.290%	305,000.00	304,624.85	29.44	304,654.29	3,736.25
State Street Corp Notes	5.272%	08/03/23	08/03/26	1,038	5.270%	200,000.00	200,000.00	0.00	200,000.00	1,698.76
Bank of America	5.526%	08/18/23	08/18/26	1,053	5.530%	355,000.00	355,000.00	0.00	355,000.00	2,343.18
Wells Fargo Bank NA	5.450%	08/09/23	08/07/26	1.042	5.450%	710.000.00	709.943.20	2.75	709.945.95	5.589.28
WEIGT OF DUIN INA	5.450% Weighted Av		1,229	1,042	2.861%	\$ 76,670,475.95				
	Cignica Av	5	1,225	-	2.001/0	0,0.0,	- , 5,000,, 50.05	0,1004	- ,,,,,,,,,,,,,,,,,,,,,,,,,,,,,,,,,,,,,	. 555,555.20

					YIELD TO		1	AMORTIZED		ACCRUED
	COUPON	PURCHASE	MATURITY		MATURITY	PAR	PURCHASE	DISCOUNT		INTEREST
FUND SOURCE	RATE	DATE	DATE		(COST)	VALUE	PRICE	(PREMIUM)	AMORTIZED COST	09/30/23
Water Fund L-T Water Capital Reserve (01-121900)										
IIIT - Money Market (PFM Asset Management)	5.438%	09/30/23	10/01/23	1	5.438%	41,231.74	41,231.74	0.00	41,231.74	
US Treasury Notes	2.875%	07/02/18	05/31/25	609	2.830%	100,000.00	100,292.97	(222.40)	100,070.57	966.19
US Treasury Notes US Treasury Notes	2.250% 0.375%	07/06/16 04/26/21	11/15/25 01/31/26	777 854	1.320% 0.790%	75,000.00 1,000,000.00	81,152.34 980,468.75	(4,755.14) 9,956.45	76,397.20 990,425.20	637.40 631.79
US Treasury Notes	1.625%	03/01/21	02/15/26	854	0.690%	500,000.00	522,792.97	(11,862.42)	510,930.55	1,037.70
US Treasury Notes	1.625%	09/10/18	05/15/26	958	2.900%	255,000.00	232,727.34	14,668.33	247,395.67	1,565.17
US Treasury Notes	2.750%	05/06/22	04/30/27	1,308	3.050%	250,000.00	246,552.73	971.68	247,524.41	2,877.04
US Treasury Notes	0.500%	06/29/20	06/30/27	1,369	0.490%	500,000.00	500,195.31	(90.78)	500,104.53	631.79
US Treasury Notes	2.250%	06/04/18	08/15/27	1,415	2.950%	250,000.00	236,035.16	8,084.47	244,119.63	718.41
US Treasury Notes	2.250%	08/01/19	08/15/27	1,415	1.950%	250,000.00	255,566.41	(2,881.93)	252,684.48	718.41
US Treasury Notes	0.500%	09/02/20	08/31/27	1,431	0.450%	200,000.00	200,671.88	(295.54)	200,376.34	85.16
US Treasury Notes	2.250%	05/01/19	11/15/27	1,507	2.440%	250,000.00	246,328.13	1,898.92	248,227.05	2,124.66
US Treasury Notes	0.625%	12/11/20	11/30/27	1,522	0.620%	200,000.00	200,109.38	(43.93)	200,065.45	420.08
US Treasury Notes	0.625%	01/05/21	12/31/27	1,553	0.660%	200,000.00	199,476.56	204.74	199,681.30	315.90
US Treasury Notes	2.750%	01/30/19	02/15/28	1,599	2.710%	250,000.00	250,722.66	(372.93)	250,349.73	878.06
US Treasury Notes US Treasury Notes	2.875% 1.250%	04/05/21 06/04/21	05/15/28 05/31/28	1,689 1,705	1.420% 1.230%	385,000.00 500,000.00	422,717.97 500,664.06	(13,183.12) (220.31)	409,534.85 500,443.75	4,180.86 2,100.41
US Treasury Notes	1.250%	06/04/21 06/05/23	05/31/28	1,705	1.230%	500,000.00	498,281.25	(220.31) 111.31	498,392.56	2,100.41 6,091.19
US Treasury Notes	4.000%	07/13/23	05/31/28	1,705	4.230%	600,000.00	593,882.81	269.78	594,152.59	6,065.22
US Treasury Notes	1.000%	08/02/21	07/31/28	1,766	0.990%	400,000.00	400,203.13	(62.70)	400,140.43	673.91
US Treasury Notes	1.125%	09/02/21	08/31/28	1,797	1.070%	400,000.00	401,359.38	(403.45)	400,955.93	383.24
US Treasury Notes	3.125%	05/01/19	11/15/28	1,873	2.470%	150,000.00	158,320.31	(3,850.98)	154,469.33	1,770.55
US Treasury Notes	1.138%	01/05/22	12/31/28	1,919	1.580%	250,000.00	246,601.56	844.28	247,445.84	868.72
US Treasury Notes	2.625%	06/03/19	02/15/29	1,965	2.120%	100,000.00	104,406.25	(1,963.72)	102,442.53	335.26
US Treasury Notes	2.625%	04/01/19	02/15/29	1,965	2.490%	150,000.00	151,769.53	(805.76)	150,963.77	502.89
US Treasury Notes	2.875%	05/05/22	04/30/29	2,039	3.110%	250,000.00	246,308.59	742.33	247,050.92	3,007.81
US Treasury Notes	2.750%	06/03/22	05/31/29	2,070	2.950%	250,000.00	246,933.59	582.31	247,515.90	2,310.45
US Treasury Notes	3.250%	07/06/22	06/30/29	2,100	2.870%	500,000.00	511,992.19	(2,124.84)	509,867.35	4,106.66
US Treasury Notes	1.750%	02/03/20	11/15/29	2,238	1.560%	250,000.00	254,355.47	(1,627.05)	252,728.42	1,652.51
US Treasury Notes	3.500%	02/02/23	01/31/30	2,315	3.590%	350,000.00	348,044.92	184.41	348,229.33	2,063.86
US Treasury Notes	1.500%	03/04/22	02/15/30	2,330	1.820%	500,000.00	488,164.06	2,346.82	490,510.88	957.88
US Treasury Notes	0.625%	06/29/20	05/15/30	2,419	0.650% 4.050%	250,000.00	249,414.06	193.04 118.66	249,607.10	590.18
US Treasury Notes US Treasury Notes	3.750% 0.625%	07/26/23 11/03/21	06/30/30 08/15/30	2,465 2,511	4.050%	250,000.00 250,000.00	245,517.58 232,148.44	3,875.45	245,636.24 236,023.89	2,369.23 199.56
US Treasury Notes	0.875%	12/11/20	11/15/30	2,511	0.880%	200,000.00	199,867.19	37.43	199,904.62	661.01
US Treasury Notes	1.125%	11/05/21	02/15/31	2,605	1.480%	175,000.00	169,572.27	1,113.09	170,685.36	251.44
US Treasury Notes	1.250%	11/03/21	08/15/31	2,876	1.540%	250,000.00	243,369.14	1,292.38	244,661.52	399.12
US Treasury Notes	1.375%	02/22/22	11/15/31	2,968	1.940%	450,000.00	427,517.58	3,708.05	431,225.63	2,337.13
US Treasury Notes	2.875%	06/03/22	05/15/32	3,150	2.910%	250,000.00	249,287.11	95.14	249,382.25	2,714.84
US Treasury Notes	4.125%	12/29/22	11/15/32	3,334	3.850%	200,000.00	204,539.06	(347.13)	204,191.93	3,116.17
US Treasury Notes	3.375%	06/05/23	05/15/33	3,515	3.610%	300,000.00	294,234.38	187.32	294,421.70	3,824.39
Inter-American Devel Bk Corp Notes	0.875%	04/13/21	04/20/26	933	0.970%	200,000.00	199,084.00	448.47	199,532.47	782.64
OR ST Dept of Trans Txbl Rev Bonds	1.946%	11/07/19	11/15/23	46	1.950%	75,000.00	75,000.00	0.00	75,000.00	551.37
Houston, TX Txbl GO Bonds	1.950%	08/23/19	03/01/24	153	1.950%	200,000.00	200,000.00	0.00	200,000.00	325.00
New York St Urban Dev Corp SAL Bonds	2.020%	10/24/19	03/15/24	167	2.020%	175,000.00	175,000.00	0.00	175,000.00	157.11
TX ST Trans Comm Txbl GO Bonds	4.000%	12/11/19	04/01/24	184	1.990%	105,000.00	113,659.35	(7,651.94)	106,007.41	2,100.00
WI St Txbl GO Bonds	1.775%	02/11/20	05/01/24	214	1.780%	50,000.00	50,000.00	0.00	50,000.00	369.79
WI St Txbl GO Bonds	1.857%	10/02/19	05/01/24	214	1.860%	75,000.00	75,000.00	0.00	75,000.00	580.31
Connectict St A Txbl Municipal Bonds	1.998%	06/11/20	07/01/24	275	2.000%	30,000.00	30,000.00	0.00	30,000.00	149.85
Tamalpais UHSD, CA Txbl GO Bonds	2.021%	09/20/19	08/01/24	306	2.020%	60,000.00	60,000.00	0.00	60,000.00	202.10
NYC, NY Txbl GO Bonds	1.790%	10/04/19	10/01/24	367	1.790%	170,000.00	170,000.00	0.00	170,000.00	1,521.50
NY ST Urban Dev Corp Bonds	1.115%	06/18/20	03/15/25	532	1.120%	105,000.00	105,000.00	0.00	105,000.00	52.03
FL ST Board of Admin Txbl Rev	1.258%	09/16/20	07/01/25	640	1.260%	115,000.00	115,000.00	0.00	115,000.00	361.68
Los Angeles CCD, CA Txbl GO Bonds	0.773%	11/10/20	08/01/25	671	0.770%	75,000.00	75,000.00	0.00	75,000.00	96.63
New York St Dorm Auth Municipal Bonds	2.888%	03/25/22	03/15/27	1,262	2.890%	55,000.00	55,000.00	0.00	55,000.00	70.60

FUND SOURCE Water Fund LT Water Capital Reserve (01-121900) Continued FR ZT1267 FRXT1267 FRMA Pool FAU1266 FG J32374 Fannie Mae Pool FNMA Pool #A55197 FHLMC Pool #U49048 FNMA Pool #A17738 FR Z57331 FN FM1082 FG G16335 FN F52986 FN BM5462 Freddie Mac Pool FN EM5462 Freddie Mac Pool FN EM5455 FN BM5462 FR BM5462 FR MBM580 FN FM0047 FR S80759	COUPON RATE 2.500% 3.000% 3.500% 3.500% 3.500% 3.000% 4.000%4.000% 4.00	PURCHASE DATE 08/21/19 10/31/17 02/17/22 03/18/19 07/16/15 03/17/16 02/13/20 08/19/19 04/18/19 10/21/22 06/27/18 12/20/18	MATURITY DATE 07/01/28 07/01/28 11/01/28 03/01/29 01/01/30 12/01/30 02/01/30 02/01/32 10/01/32 11/01/32 02/01/33	1,675 1,736 1,859 1,979 2,285 2,497 2,589 2,619 2,893 3,046 3,289 3,320	YIELD TO MATURITY (COST) 2.320% 2.720% 2.630% 2.630% 2.630% 2.60% 2.60% 2.720% 4.370%	PAR VALUE 25,248.80 30,430,53 67,044.32 11,786.37 14,464.94 17,311.47 19,330.11 53,409.47	PURCHASE PRICE 25,599.92 31,205.56 68,217.60 12,149.19 15,314.79 18,071.55 20,583.56 55,429.02	AMORTIZED DISCOUNT (PREMIUM) (429.89) (283.14) (455.44) (482.43) (398.72) (649.48) (677.28)	AMORTIZED COST 25,433.98 30,775.67 67,934.46 11,983.75 14,832.36 17,672.83 19,934.08 54,751.74	ACCRUED INTEREST 09/30/23 52.60 76.08 139.68 39.29 42.19 43.28 56.38
Water Fund L-T Water Capital Reserve (01-121900) Continued FR ZT1267 FNMA Pool #AU1266 FG J23274 Fannie Mae Pool FNMA Pool #AS1197 FHLMC Pool #L4738 FR Z57331 FN FS2986 FN S2986 FN BM5462 Freddie Mac Pool FN C43455 FN BM530 FN FM007	RATE 2.500% 3.000% 2.500% 3.500% 3.000% 3.000% 3.000% 4.000% 4.000% 4.000% 3.000% 4.000% 3.000%	DATE 08/21/19 10/31/17 02/17/22 03/18/19 07/16/15 03/17/16 02/13/20 08/19/19 04/18/19 10/21/22 06/21/19 06/07/18 12/20/18	DATE 05/01/28 07/01/28 11/01/28 03/01/29 01/01/30 08/01/30 12/01/30 09/01/31 02/01/32 11/01/32	1,736 1,859 1,979 2,285 2,497 2,589 2,619 2,893 3,046 3,289	(COST) 2.320% 2.720% 2.220% 3.630% 3.000% 2.630% 2.600% 2.600% 2.720% 2.930%	VALUE 25,248.80 30,430.53 67,044.32 11,786.37 14,664.94 17,311.47 19,330.11	PRICE 25,599.92 31,205.56 68,217.60 12,149.19 15,314.79 18,071.55 20,583.56	(PREMIUM) (165.94) (429.89) (283.14) (165.44) (482.43) (398.72) (649.48)	25,433.98 30,775.67 67,934.46 11,983.75 14,832.36 17,672.83 19,934.08	09/30/23 52.60 76.08 139.68 39.29 42.19 43.28 56.38
Water Fund L-T Water Capital Reserve (01-121900) Continued FR ZT1267 FNMA Pool #AU1266 FG J23274 Fannie Mae Pool FNMA Pool #AS1197 FHLMC Pool #L4738 FR Z57331 FN FS2986 FN S2986 FN BM5462 Freddie Mac Pool FN C43455 FN BM530 FN FM007	2.500% 3.000% 2.500% 3.500% 3.000% 3.000% 3.000% 4.000% 4.000% 4.000% 4.000% 3.000%	08/21/19 10/31/17 02/17/22 03/18/19 07/16/15 03/17/16 02/17/16 02/13/20 08/19/19 10/21/22 06/21/19 06/07/18 12/20/18	05/01/28 07/01/28 03/01/29 01/01/30 08/01/30 11/01/30 12/01/30 09/01/31 02/01/32 10/01/32	1,736 1,859 1,979 2,285 2,497 2,589 2,619 2,893 3,046 3,289	2.320% 2.720% 2.220% 3.630% 2.630% 2.630% 2.60% 2.60% 2.720% 2.930%	25,248.80 30,430.53 67,044.32 11,786.37 14,664.94 17,311.47 19,330.11	25,599.92 31,205.56 68,217.60 12,149.19 15,314.79 18,071.55 20,583.56	(165.94) (429.89) (283.14) (165.44) (482.43) (398.72) (649.48)	25,433.98 30,775.67 67,934.46 11,983.75 14,832.36 17,672.83 19,934.08	52.60 76.08 139.68 39.29 42.19 43.28 56.38
FR 211267 FNMA Pool #AU1266 FG 332374 Fannie Mae Pool FMMA Pool #AS4197 FHLMC Pool #U49048 FNMA Pool #AS4197 FHLMC Pool #U49048 FNMA Pool #AL7738 FR S7331 FN FM1082 FG G16635 FN FM S2986 FN BMS462 Freddie Mac Pool FN CA1455 FN BMS830 FN FM0047	3.000% 2.500% 4.000% 3.500% 3.000% 3.000% 4.000% 4.000% 4.000% 3.500% 3.500%	10/31/17 02/17/22 03/18/19 07/16/15 03/17/16 02/17/16 02/13/20 08/19/19 04/18/19 10/21/22 06/21/19 06/07/18 12/20/18	07/01/28 11/01/28 03/01/29 01/01/30 08/01/30 11/01/30 12/01/30 09/01/31 02/01/32 10/01/32 11/01/32	1,736 1,859 1,979 2,285 2,497 2,589 2,619 2,893 3,046 3,289	2.720% 2.220% 3.630% 2.630% 2.960% 2.600% 2.720% 2.930%	30,430.53 67,044.32 11,786.37 14,464.94 17,311.47 19,330.11	31,205.56 68,217.60 12,149.19 15,314.79 18,071.55 20,583.56	(429.89) (283.14) (165.44) (482.43) (398.72) (649.48)	30,775.67 67,934.46 11,983.75 14,832.36 17,672.83 19,934.08	76.08 139.68 39.29 42.19 43.28 56.38
FR 211267 FNMA Pool #AU1266 FG 132374 Fannie Mae Pool FNMA Pool #AS197 FHLMC Pool #AL7738 FRMA Pool #AS197 FHLMC Pool #AL7738 FR 52936 FN 52986 FN 52986 FN 52986 FN 652986 FN 652986 FN 652987 FN 65297 FN 6	3.000% 2.500% 4.000% 3.500% 3.000% 3.000% 4.000% 4.000% 4.000% 3.500% 3.500%	10/31/17 02/17/22 03/18/19 07/16/15 03/17/16 02/17/16 02/13/20 08/19/19 04/18/19 10/21/22 06/21/19 06/07/18 12/20/18	07/01/28 11/01/28 03/01/29 01/01/30 08/01/30 11/01/30 12/01/30 09/01/31 02/01/32 10/01/32 11/01/32	1,736 1,859 1,979 2,285 2,497 2,589 2,619 2,893 3,046 3,289	2.720% 2.220% 3.630% 2.630% 2.960% 2.600% 2.720% 2.930%	30,430.53 67,044.32 11,786.37 14,464.94 17,311.47 19,330.11	31,205.56 68,217.60 12,149.19 15,314.79 18,071.55 20,583.56	(429.89) (283.14) (165.44) (482.43) (398.72) (649.48)	30,775.67 67,934.46 11,983.75 14,832.36 17,672.83 19,934.08	76.08 139.68 39.29 42.19 43.28 56.38
FMMA Pool #AU1266 FG J32374 FG J32374 FAnnie Mae Pool FMMA Pool #AS197 FHLMC Pool #U49048 FMMA Pool #AL7738 FR Z57331 FN FM1082 FG G16635 FN S52986 FN BM5462 FN G455 FN G4155 FN G4155 FN BM530	3.000% 2.500% 4.000% 3.500% 3.000% 3.000% 4.000% 4.000% 4.000% 3.500% 3.500%	10/31/17 02/17/22 03/18/19 07/16/15 03/17/16 02/17/16 02/13/20 08/19/19 04/18/19 10/21/22 06/21/19 06/07/18 12/20/18	07/01/28 11/01/28 03/01/29 01/01/30 08/01/30 11/01/30 12/01/30 09/01/31 02/01/32 10/01/32 11/01/32	1,736 1,859 1,979 2,285 2,497 2,589 2,619 2,893 3,046 3,289	2.720% 2.220% 3.630% 2.630% 2.960% 2.600% 2.720% 2.930%	30,430.53 67,044.32 11,786.37 14,464.94 17,311.47 19,330.11	31,205.56 68,217.60 12,149.19 15,314.79 18,071.55 20,583.56	(429.89) (283.14) (165.44) (482.43) (398.72) (649.48)	30,775.67 67,934.46 11,983.75 14,832.36 17,672.83 19,934.08	76.08 139.68 39.29 42.19 43.28 56.38
FG 132374 Fanile Ae Pool FMMA Pool #AS4197 FHLMC Pool #L49048 FNMA Pool #AL7738 FR 257331 FN FM1082 FG G16635 FN F52986 FN BM5462 Freddie Mac Pool FN C41455 FN 8M5830 FN FM0047	2.500% 4.000% 3.000% 3.000% 3.000% 3.000% 4.000% 4.000% 4.000% 3.500% 3.500%	02/17/22 03/18/19 07/16/15 03/17/16 02/17/16 02/17/16 02/17/16 02/17/16 08/19/19 04/18/19 10/21/22 06/21/19 06/07/18 12/20/18	11/01/28 03/01/29 01/01/30 08/01/30 11/01/30 09/01/31 02/01/32 10/01/32 11/01/32	1,859 1,979 2,285 2,497 2,589 2,619 2,893 3,046 3,289	2.220% 3.630% 3.000% 2.630% 2.960% 2.600% 2.720% 2.930%	67,044.32 11,786.37 14,464.94 17,311.47 19,330.11	68,217.60 12,149.19 15,314.79 18,071.55 20,583.56	(283.14) (165.44) (482.43) (398.72) (649.48)	67,934.46 11,983.75 14,832.36 17,672.83 19,934.08	139.68 39.29 42.19 43.28 56.38
FNMA Pool #AS4197 FHLMC Pool #U49048 FMMA Pool BAL7738 FR 257331 FR 57331 FR 57331 FR 52986 FN BMS462 Fredie Mac Pool FN CA1455 FN BMS430 FN FM0047	3.500% 3.000% 3.000% 3.000% 4.000% 3.000% 4.000% 4.000% 3.500% 3.500%	07/16/15 03/17/16 02/17/16 02/13/20 08/19/19 04/18/19 10/21/22 06/21/19 06/07/18 12/20/18	01/01/30 08/01/30 11/01/30 12/01/30 09/01/31 02/01/32 10/01/32 11/01/32	2,285 2,497 2,589 2,619 2,893 3,046 3,289	3.000% 2.630% 2.960% 2.600% 2.720% 2.930%	14,464.94 17,311.47 19,330.11	15,314.79 18,071.55 20,583.56	(482.43) (398.72) (649.48)	14,832.36 17,672.83 19,934.08	42.19 43.28 56.38
FHLMC Pool #U49048 FNMA Pool #AL7738 FR 257331 FN FM1082 FG G16635 FN F52986 FN BM5462 Freddie Mac Pool FN CA1455 FN BM5830 FN FM0047	3.500% 3.000% 3.000% 3.000% 4.000% 3.000% 4.000% 4.000% 3.500% 3.500%	07/16/15 03/17/16 02/17/16 02/13/20 08/19/19 04/18/19 10/21/22 06/21/19 06/07/18 12/20/18	01/01/30 08/01/30 11/01/30 12/01/30 09/01/31 02/01/32 10/01/32 11/01/32	2,285 2,497 2,589 2,619 2,893 3,046 3,289	3.000% 2.630% 2.960% 2.600% 2.720% 2.930%	14,464.94 17,311.47 19,330.11	15,314.79 18,071.55 20,583.56	(482.43) (398.72) (649.48)	14,832.36 17,672.83 19,934.08	42.19 43.28 56.38
FMMA Pool #AL7738 FR Z57331 FR 257331 FG G16635 FN 552986 FN BM5462 Freddie Mac Pool FN CA1455 FN BM5830 FN BM5830 FN FM0047	3.500% 3.000% 3.000% 4.000% 3.000% 4.000% 4.000% 3.500% 3.000%	02/17/16 02/13/20 08/19/19 04/18/19 10/21/22 06/21/19 06/07/18 12/20/18	11/01/30 12/01/30 09/01/31 02/01/32 10/01/32 11/01/32	2,589 2,619 2,893 3,046 3,289	2.960% 2.600% 2.720% 2.930%	19,330.11	20,583.56	(649.48)	19,934.08	56.38
FR Z57331 FN FM1082 FG G16635 FN FS2886 FN BM5462 Fredite Mac Pool FN C41455 FN BM5830 FN FM0047	3.000% 3.000% 3.000% 4.000% 4.000% 4.000% 3.500% 3.000%	02/13/20 08/19/19 04/18/19 10/21/22 06/21/19 06/07/18 12/20/18	12/01/30 09/01/31 02/01/32 10/01/32 11/01/32	2,619 2,893 3,046 3,289	2.600% 2.720% 2.930%					
FR FM1092 FG G16635 FN FS2986 FN BM5462 FR G41455 FN BM5830 FN FM0047	3.000% 3.000% 4.000% 4.000% 4.000% 3.500% 3.000%	08/19/19 04/18/19 10/21/22 06/21/19 06/07/18 12/20/18	09/01/31 02/01/32 10/01/32 11/01/32	2,893 3,046 3,289	2.720% 2.930%	53,409,47	55 429 02	(677,28)	E 4 754 74	
FG G16635 FN F52986 FN BM5462 Freddie Mac Pool FN CA1455 FN BM5830 FN BM5830	3.000% 4.000% 3.000% 4.000% 3.500% 3.000%	04/18/19 10/21/22 06/21/19 06/07/18 12/20/18	02/01/32 10/01/32 11/01/32	3,046 3,289	2.930%		55,425.02	(220)	54,/51./4	133.52
FN F52986 FN BM5462 Freddie Mac Pool FN C41455 FN BM5830 FN FM0047	4.000% 3.000% 4.000% 3.500% 3.000%	10/21/22 06/21/19 06/07/18 12/20/18	10/01/32 11/01/32	3,289		36,245.86	37,293.60	(358.15)	36,935.45	90.61
FN BM5462 Freddie Mac Pool FN CA1455 FN BM5830 FN FM0047	3.000% 4.000% 3.500% 3.000%	06/21/19 06/07/18 12/20/18	11/01/32		4.370%	42,446.82	42,783.40	(116.98)	42,666.42	106.12
Freddie Mac Pool FN CA1455 FN BMS830 FN FM0047	4.000% 4.000% 3.500% 3.000%	06/07/18 12/20/18		3,320		119,431.46	115,885.85	336.70	116,222.55	398.10
FN CA1455 FN BM5830 FN FM0047	4.000% 3.500% 3.000%	12/20/18	02/01/33		2.800%	53,924.34	55,146.05	(390.46)	54,755.59	134.81
FN BM5830 FN FM0047	3.500% 3.000%			3,412	3.730%	13,646.64	14,058.14	(148.94)	13,909.20	45.49
FN FM0047	3.000%		03/01/33	3,440	3.760%	36,799.89	37,757.25	(322.26)	37,434.99	122.67
		06/05/19 06/17/21	04/01/34 12/01/34	3,836 4,080	3.180% 2.450%	44,619.84 62,390.10	46,293.11 66,338.23	(485.16) (671.54)	45,807.95 65,666.69	130.14 155.98
		10/18/22	03/01/34	4,080	4.630%	86,283.54	85,205.01	(671.54) 83.09	85,288.10	323.56
FR SB0364	3.500%	06/21/21	06/01/35	4,170	2.830%	56,793.89	61,195.42	(716.15)	60,479.27	165.65
FR SB0666	4.000%	05/17/22	06/01/35	4,262	3.750%	121,776.55	124,973.18	(336.91)	124,636.27	405.92
FN FM3701	2.500%	07/27/20	07/01/35	4,292	2.040%	52,041.84	55,091.18	(648.47)	54,442.71	108.42
FR SB0361	3.000%	03/20/23	07/01/35	4,292	3.530%	111,460.21	105,625.96	253.61	105,879.57	278.65
FN FM5714	4.000%	03/19/21	11/01/35	4,415	3.230%	43,830.54	47,747.90	(675.66)	47,072.24	146.10
FHR 5050 XL	1.000%	02/11/22	07/01/36	4,658	1.180%	71,119.49	69,430.38	191.93	69,622.31	59.27
FN FM8086	3.500%	10/15/21	07/01/51	10,136	3.090%	154,256.97	166,428.78	(792.67)	165,636.11	449.92
FHMS K724 A2	3.062%	02/02/21	11/01/23	32	0.580%	50,030.60	53,409.61	(3,274.47)	50,135.14	127.66
FHLMC Multifamily Structured Pool	2.951%	12/15/17	02/01/24	124	2.600%	6,068.55	6,189.70	(114.47)	6,075.23	14.92
Fannie Mae ACES	3.346%	12/13/19	03/01/24	153	2.140%	22,156.72	23,233.41	(970.07)	22,263.34	61.78
FHLMC Multifamily Structured Pool	3.064%	05/31/22	08/01/24	306	3.000%	442,444.38	443,032.00	(361.61)	442,670.39	1,129.71
FHMS K047 A1	2.827%	06/21/19	12/01/24	428	2.490%	20,085.93	20,431.16	(271.15)	20,160.01	47.32
FHMS K043 A2	3.062%	03/25/20	12/01/24	428	1.950%	50,000.00	52,476.56	(1,858.87)	50,617.69	127.58
FHMS K046 A2	3.205%	08/08/22	03/01/25	518	3.510%	235,000.00	233,246.68	784.87	234,031.55	627.65
FHMS K047 A2	3.329%	05/24/22	05/01/25	579	3.100%	220,000.00	221,409.38	(650.18)	220,759.20	610.32
FHMS K736 A1	1.895%	09/04/19	06/01/25	610	1.800%	13,399.70	13,466.69	(47.41)	13,419.28	21.16
FHLMC Multifamily Structured Pool	3.139%	04/11/19	06/01/25	610	2.780%	86,223.76	87,948.14	(1,254.73)	86,693.41	225.55
FHMS K733 A2 FHMS K054 A2	3.750% 2.745%	08/15/23	01/01/26	824 824	5.240% 4.370%	129,353.86	125,769.46	234.96 992.41	126,004.42 135,195.54	404.23 320.25
FHMS KJ31 A1	2.745%	04/14/23 10/20/20	01/01/26 05/01/26	824 944	4.370%	140,000.00 5,638.47	134,203.13 5,638.35	0.06	5,638.41	2.67
FHMS K737 A1	2.116%	01/22/20	05/01/26	975	2.030%	105,268.06	105,793.77	(304.43)	105,489.34	185.62
FHMS K058 A2	2.653%	04/12/23	08/01/26	1.036	4.020%	240.000.00	229.893.75	1.440.16	231.333.91	530.60
FHMS K061 A2	3.347%	05/24/23	11/01/26	1,128	4.310%	170,000.00	164,767.19	541.18	165,308.37	474.16
FHMS K063 A2	3.430%	05/24/23	01/01/27	1,189	4.340%	245,000.00	237,583.01	731.57	238,314.58	700.29
FHLMC Multifamily Structured Pool	3.243%	06/13/23	04/01/27	1,279	4.440%	265,000.00	253,934.18	876.97	254,811.15	716.16
FHMS KJ40 A1	3.400%	07/14/22	06/01/28	1,706	3.400%	108,390.22	108,388.90	0.27	108,389.17	307.11
FNA 2023-M6 A2	4.190%	07/31/23	07/01/28	1,736	4.580%	255,000.00	250,676.95	149.15	250,826.10	890.38
FHMS K506 A2	4.650%	09/14/23	08/01/28	1,767	4.990%	255,000.00	251,227.79	32.78	251,260.57	988.13
FHMS K507 A2	4.800%	09/28/23	09/01/28	1,798	5.070%	250,000.00	247,011.75	4.64	247,016.39	1,000.00
FHMS K750 A1	3.000%	11/03/22	11/01/28	1,859	4.260%	200,373.05	187,056.87	2,018.71	189,075.58	500.93
FHMS KJ45 A1	4.455%	05/25/23	11/01/28	1,859	4.460%	234,719.63	234,719.16	0.03	234,719.19	871.40
FHMS KJ43 A1	4.377%	12/15/22	12/01/28	1,889	4.380%	224,260.39	224,256.57	0.51	224,257.08	817.99
FHMS KJ44 A1	4.558%	02/23/23	01/25/29	1,944	4.560%	109,469.26	109,465.85	0.35	109,466.20	415.80
FHMS K752 A1 FHMS KJ42 A1	4.284% 3.902%	08/24/23	01/01/29	1,920	4.910% 3.900%	114,842.51	111,450.18	65.87	111,516.05	409.99
гпіуіз қуңұ А1	5.902%	09/15/22	07/01/29	2,101	3.900%	138,523.07	138,517.78	0.81	138,518.59	450.43
FHR 4096 PA	1.375%	02/21/20	08/01/27	1,401	1.490%	46,203.07	45,827.68	181.68	46,009.36	52.94
FNR 2012-145 EA	1.250%	02/07/20	01/01/28	1,554	1.440%	24,454.54	24,107.79	159.77	24,267.56	25.47
FNR 2013-39 MP	1.750%	12/09/19	05/01/28	1,675	1.860%	52,510.05	52,066.98	200.92	52,267.90	76.58
Fannie Mae	2.500%	10/25/19	03/01/33	3,440	2.400%	35,725.29	36,116.03	(114.87)	36,001.16	74.43
Freddie Mac	3.000%	05/03/19	04/01/34	3,836	2.960%	46,771.63	47,001.83	(67.98)	46,933.85	116.93
FHR 3745 NP FNR 2015-33 P	4.000%	09/12/19	06/01/39	5,723	3.740%	4,582.29	4,746.07	(33.57)	4,712.50	15.27
FNR 2015-33 P FNR 2016-79 HA	2.500% 2.000%	02/14/20	06/01/45	7,915 8,433	2.400% 1.830%	37,218.05	37,927.51	(101.35)	37,826.16	77.54 60.35
FINE 2010-7.5 FIA	2.000%	06/05/20	11/01/46	8,433	1.830%	36,209.99	37,533.92	(165.90)	37,368.02	00.35

				1	YIELD TO			AMORTIZED		ACCRUED
	COUPON	PURCHASE	MATURITY		MATURITY	PAR	PURCHASE	DISCOUNT		INTEREST
FUND SOURCE	RATE	DATE	DATE		(COST)	VALUE	PRICE	(PREMIUM)	AMORTIZED COST	09/30/23
Vater Fund L-T Water Capital Reserve (01-121900) Continued	d									
HLB Bonds	2.500%	02/14/19	02/13/24	136	2.580%	5,000.00	4,982.30	16.39	4,998.69	16.6
annie Mae Notes	0.625%	04/22/20	04/22/25	570	0.670%	320,000.00	319,340.80	453.56	319,794.36	883.3
annie Mae Notes	0.500%	06/29/20	06/17/25	626	0.470% 0.480%	500,000.00	500,640.00	(419.37)	500,220.63	722.2 83.8
reddie Mac Notes ederal Home Loan Bank Notes	0.375%	07/21/20 09/10/20	07/21/25 09/04/25	660 705	0.480%	115,000.00 40,000.00	114,427.30 39,880.00	365.79 73.56	114,793.09 39,953.56	83.8 11.2
ederal Home Loan Bank Notes	1.100%	07/20/22	08/20/26	1.055	3.410%	250,000.00	228,122.50	6.422.48	234,544.98	313.1
ederal Home Loan Bank Notes	1.100%	08/03/22	08/20/26	1,055	3.000%	255,000.00	236,627.25	5,270.67	241,897.92	319.4
NMA Benchmark Note	1.875%	12/20/18	09/24/26	1,090	2.970%	500,000.00	462,350.00	23,182.52	485,532.52	182.2
ederal Home Loan Bank Notes	0.830%	08/19/22	02/10/27	1,229	3.370%	245,000.00	219,338.70	6,399.64	225,738.34	288.0
ederal Home Loan Bank Notes	1.020%	08/16/22	02/24/27	1,243	3.240%	255,000.00	231,333.45	5,884.42	237,217.87	267.3
annie Mae Notes	0.750%	10/07/20	10/08/27	1,469	0.770%	210,000.00	209,699.70	127.76	209,827.46	756.8
annie Mae Notes	0.875% 3.500%	08/05/20	08/05/30	2,501 3.177	0.930% 3.120%	100,000.00	99,485.00	162.36	99,647.36	136.1
ederal Home Loan Bank Notes	3.500%	08/05/22	06/11/32	3,177	3.120%	230,000.00	237,378.40	(865.39)	236,513.01	2,459.7
Bank of America Corp Notes	3.841%	06/30/23	04/25/25	573	4.930%	255,000.00	250,203.45	670.80	250,874.25	4,244.3
Citigroup Inc Corp Notes	4.140%	07/06/23	05/24/25	602	5.080%	125,000.00	122,917.50	263.34	123,180.84	1,825.6
Aorgan Stanley	2.720%	08/14/23	07/22/25	661	4.320%	130,000.00	126,167.60	259.82	126,427.42	677.7
MW US Capital LLC	5.300%	08/11/23	08/11/25	681	5.300%	200,000.00	199,988.00	0.84	199,988.84	1,472.2
iitibank NA Corp Notes	5.864%	09/29/23	09/29/25	730 865	5.860%	250,000.00	250,000.00	0.00	250,000.00	81.4
Vells Fargo & Co Aerck & Co Inc Corp Notes	2.164%	06/30/23 03/15/23	02/11/26 02/24/26	805	4.530% 4.570%	130,000.00 125.000.00	122,493.80 112.001.25	729.44 2.413.88	123,223.24 114,415.13	390.7 96.3
PMorgan Chase & Co	2.595%	06/30/23	02/24/26	878	4.570%	260,000.00	246,919.40	1,254.12	248,173.52	693.4
Goldman Sachs Group Inc	3.750%	08/14/23	02/25/26	879	5.400%	125,000.00	120,177.50	249.98	120,427.48	468.7
li Lilly & Co Corp Notes	5.000%	02/27/23	02/27/26	881	5.060%	100,000.00	99,835.00	32.52	99,867.52	472.2
Colgate Palmolive Co Corp Notes	4.800%	03/02/23	03/02/26	884	4.820%	230,000.00	229,868.90	25.48	229,894.38	889.3
ohn Deere Capital Corp Notes	5.050%	03/03/23	03/03/26	885	5.050%	110,000.00	109,987.90	2.34	109,990.24	432.0
oche Holdings Inc Corp Notes	0.991%	04/05/23	03/05/26	887	4.240%	200,000.00	182,346.00	2,967.20	185,313.20	143.1
commonwealth Bk Austr NY Corp Notes	5.316% 4.450%	03/13/23 03/30/23	03/13/26 03/30/26	895 912	5.320% 4.470%	250,000.00 115.000.00	250,000.00 114.922.95	0.00 13.01	250,000.00 114.935.96	664.5 14.2
accar Financial Corp Corp Notes Valmart Inc Corp Notes	4.450%	03/30/23 04/18/23	03/30/26 04/15/26	912	4.470%	50,000.00	49,978.00	3.34	49,981.34	14.2
aterpillar Finl Serv Corp Notes	4.350%	05/15/23	04/13/20	928	4.020%	190,000.00	189,910.70	11.33	189,922.03	3,122.3
oyota Motor Credit Corp Notes	4.450%	05/18/23	05/18/26	961	4.470%	150,000.00	149,913.00	10.80	149.923.80	2,466.0
tate Street Corp Notes	5.104%	05/18/23	05/18/26	961	5.100%	175,000.00	175,000.00	0.00	175,000.00	3,299.8
Bank of New York Mellon Corp Notes	5.148%	05/24/23	05/22/26	965	5.150%	350,000.00	350,000.00	0.00	350,000.00	6,356.3
Bristol Myers Squibb Co	3.200%	08/14/23	06/15/26	989	4.850%	130,000.00	124,373.60	260.68	124,634.28	1,224.8
American Honda Finance Corp Notes	5.250%	07/07/23	07/07/26	1,011	5.290%	105,000.00	104,870.85	10.13	104,880.98	1,286.2
itate Street Corp Notes Bank of America	5.272% 5.526%	08/03/23 08/18/23	08/03/26 08/18/26	1,038 1,053	5.270% 5.530%	70,000.00 250,000.00	70,000.00 250,000.00	0.00	70,000.00 250,000.00	594.5 1,650.1
	5.52070	00/10/25	00/10/20	2,000	5.550%	230,000.00	230,000.00	0.00	250,000.00	1,050.1
Vells Fargo Bank NA	5.450%	08/09/23	08/07/26	1,042	5.450%	250,000.00	249,980.00	0.97	249,980.97	1,968.0
Capital Reserve (01-122000)	Weighted Avg	Maturity	1,606		2.850%	\$ 27,237,248.80 \$	26,975,350.77 \$	46,199.47	\$ 27,021,550.24 \$	133,527.0
				-						
IT - Money Market (PFM Asset Management)	5.438%	09/30/23	10/01/23	1	5.438%	9.930.51	9.930.51	0.00	9.930.51	
IIT - Money Market (PFM Asset Management)	5.438%	09/30/23	10/01/23	1	5.438%	9,930.51	9,930.51	0.00	9,930.51	-
IS Treasury Notes	0.250%	04/01/21	03/15/24	167	0.340%	1,500,000.00	1,495,957.03	3,418.66	1,499,375.69	- 164.8
IS Treasury Notes IS Treasury Notes	0.250% 0.250%	04/01/21 06/02/21	03/15/24 05/15/24	167 228	0.340%	1,500,000.00 1,700,000.00	1,495,957.03 1,697,343.75	3,418.66 2,095.87	1,499,375.69 1,699,439.62	1,605.3
JS Treasury Notes JS Treasury Notes JS Treasury Notes	0.250% 0.250% 0.250%	04/01/21 06/02/21 06/29/21	03/15/24 05/15/24 06/15/24	167 228 259	0.340% 0.300% 0.460%	1,500,000.00 1,700,000.00 750,000.00	1,495,957.03 1,697,343.75 745,371.09	3,418.66 2,095.87 3,524.14	1,499,375.69 1,699,439.62 748,895.23	1,605.3 553.2
IS Treasury Notes IS Treasury Notes IS Treasury Notes IS Treasury Notes	0.250% 0.250% 0.250% 0.375%	04/01/21 06/02/21 06/29/21 10/05/21	03/15/24 05/15/24 06/15/24 09/15/24	167 228 259 351	0.340% 0.300% 0.460% 0.510%	1,500,000.00 1,700,000.00 750,000.00 1,300,000.00	1,495,957.03 1,697,343.75 745,371.09 1,294,820.31	3,418.66 2,095.87 3,524.14 3,493.28	1,499,375.69 1,699,439.62 748,895.23 1,298,313.59	1,605.3 553.2 214.2
S Treasury Notes S Treasury Notes S Treasury Notes S Treasury Notes S Treasury Notes	0.250% 0.250% 0.250% 0.375% 1.125%	04/01/21 06/02/21 06/29/21 10/05/21 02/07/22	03/15/24 05/15/24 06/15/24 09/15/24 01/15/25	167 228 259 351 473	0.340% 0.300% 0.460% 0.510% 1.500%	1,500,000.00 1,700,000.00 750,000.00 1,300,000.00 965,000.00	1,495,957.03 1,697,343.75 745,371.09 1,294,820.31 954,746.88	3,418.66 2,095.87 3,524.14 3,493.28 5,742.89	1,499,375.69 1,699,439.62 748,895.23 1,298,313.59 960,489.77	1,605.3 553.2 214.2 2,301.0
IS Treasury Notes IS Treasury Notes IS Treasury Notes IS Treasury Notes IS Treasury Notes IS Treasury Notes	0.250% 0.250% 0.250% 0.375%	04/01/21 06/02/21 06/29/21 10/05/21	03/15/24 05/15/24 06/15/24 09/15/24 01/15/25 01/31/25	167 228 259 351	0.340% 0.300% 0.460% 0.510%	1,500,000.00 1,700,000.00 750,000.00 1,300,000.00 965,000.00 2,000,000.00	1,495,957.03 1,697,343.75 745,371.09 1,294,820.31	3,418.66 2,095.87 3,524.14 3,493.28	1,499,375.69 1,699,439.62 748,895.23 1,298,313.59	1,605.3 553.2 214.2 2,301.0 4,633.1
IS Treasury Notes IS Treasury Notes IS Treasury Notes IS Treasury Notes IS Treasury Notes IS Treasury Notes	0.250% 0.250% 0.375% 1.125% 1.375% 1.500%	04/01/21 06/02/21 06/29/21 10/05/21 02/07/22 01/31/23 04/04/22	03/15/24 05/15/24 06/15/24 09/15/24 01/15/25 01/31/25 02/15/25	167 228 259 351 473 489	0.340% 0.300% 0.460% 0.510% 1.500% 4.280% 2.650%	1,500,000.00 1,700,000.00 750,000.00 1,300,000.00 965,000.00 2,000,000.00 1,000,000.00	1,495,957.03 1,697,343.75 745,371.09 1,294,820.31 954,746.88 1,889,765.63 968,398.44	3,418.66 2,095.87 3,524.14 3,493.28 5,742.89 36,644.26 16,434.02	1,499,375.69 1,699,439.62 748,895.23 1,298,313.59 960,489.77 1,926,409.89 984,832.46	1,605.3 553.2 214.2 2,301.0 4,633.1 1,915.7
S Treasury Notes S Treasury Notes	0.250% 0.250% 0.250% 0.375% 1.125% 1.375%	04/01/21 06/02/21 06/29/21 10/05/21 02/07/22 01/31/23	03/15/24 05/15/24 06/15/24 09/15/24 01/15/25 01/31/25	167 228 259 351 473 489 504	0.340% 0.300% 0.460% 0.510% 1.500% 4.280%	1,500,000.00 1,700,000.00 750,000.00 1,300,000.00 965,000.00 2,000,000.00	1,495,957.03 1,697,343.75 745,371.09 1,294,820.31 954,746.88 1,889,765.63	3,418.66 2,095.87 3,524.14 3,493.28 5,742.89 36,644.26	1,499,375.69 1,699,439.62 748,895.23 1,298,313.59 960,489.77 1,926,409.89	1,605.3 553.2 214.2 2,301.0 4,633.1 1,915.7 3,448.3
S Treasury Notes S Treasury Notes	0.250% 0.250% 0.375% 1.125% 1.375% 1.500% 2.000%	04/01/21 06/02/21 10/05/21 02/07/22 01/31/23 04/04/22 01/31/23 09/02/21 03/04/22	03/15/24 05/15/24 06/15/24 09/15/24 01/15/25 01/31/25 02/15/25 02/15/25 02/28/25 03/31/25	167 228 259 351 473 489 504 504	0.340% 0.300% 0.460% 0.510% 1.500% 4.280% 2.650% 4.270% 0.520% 1.650%	1,500,000.00 1,700,000.00 750,000.00 1,300,000.00 965,000.00 2,000,000.00 1,000,000.00 1,350,000.00	1,495,957.03 1,697,343.75 745,371.09 1,294,820.31 954,746.88 1,889,765.63 968,398.44 1,290,621.09	3,418.66 2,095.87 3,524.14 3,493.28 5,742.89 36,644.26 16,434.02 19,341.92	1,499,375.69 1,699,439.62 748,895.23 1,298,313.59 960,489.77 1,926,409.89 984,832.46 1,309,963.01	1,605.3 553.2 214.2 2,301.0 4,633.3 1,915.7 3,448.3 1,916.2
S Treasury Notes S Treasury Notes	0.250% 0.250% 0.375% 1.125% 1.375% 1.50% 2.000% 1.125% 0.500% 2.625%	04/01/21 06/02/21 06/29/21 02/07/22 01/31/23 04/04/22 01/31/23 09/02/21 03/04/22 05/04/22	03/15/24 05/15/24 09/15/24 01/15/25 01/31/25 02/15/25 02/15/25 02/15/25 03/31/25 03/31/25	167 228 259 351 473 489 504 504 517 548 563	0.340% 0.300% 0.460% 0.510% 1.500% 4.280% 2.650% 4.270% 0.520% 1.650% 2.910%	$\begin{array}{c} 1,500,000,00\\ 1,700,000,00\\ 750,000,00\\ 1,300,000,00\\ 2,000,000,00\\ 1,000,000,00\\ 1,000,000,00\\ 2,000,000,00\\ 400,000,00\\ 1,350,000,00\\ 1,350,000,00\end{array}$	1,495,957.03 1,697,343.75 745,371.09 1,294,820.31 954,746.88 1,889,765.63 968,393.44 1,290,621.09 2,041,953.13 386,250.00 1,339,242.19	3,418.66 2,095.87 3,524.14 3,493.28 5,742.89 36,644.26 16,434.02 19,341.92 (24,974.45) 7,052.54 5,144.17	1,499,375.69 1,699,439.62 748,895.23 1,298,313.59 960,483.77 1,926,409.89 984,832.46 1,309,963.01 2,016,978.68 393,302.54 1,344,386.36	1,605.3 553.2 214.2 2,301.0 4,633.1 1,915.7 3,448.3 1,916.2 5,4 16,363.2
IS Treasury Notes IS Treasury Notes	0.250% 0.250% 0.375% 1.125% 1.375% 2.000% 1.125% 0.500% 2.625% 0.375%	04/01/21 06/02/21 10/05/21 02/07/22 01/31/23 04/04/22 01/31/23 09/02/21 03/04/22 05/04/22 02/08/22	03/15/24 05/15/24 06/15/24 01/15/25 01/15/25 02/15/25 02/15/25 02/28/25 03/31/25 04/15/25 04/30/25	167 228 259 351 473 489 504 504 517 548 563 553 578	0.340% 0.300% 0.460% 0.510% 1.500% 4.280% 2.650% 4.270% 0.520% 1.650% 2.910% 1.580%	$\begin{array}{c} 1,500,000,00\\ 1,700,000,00\\ 750,000,00\\ 955,000,00\\ 2,000,000,00\\ 1,000,000,00\\ 1,000,000,00\\ 1,350,000,00\\ 2,000,000,00\\ 400,000,00\\ 1,350,000,00\\ 3,000,000,00\\ 3,000,000,00\\ \end{array}$	1,495,957.03 1,697,343.75 745,371.09 1,294,820.31 954,746.88 1,889,765.63 968,398.44 1,290,621.09 2,041,953.13 386,250.00 1,339,242.19 2,887,031.25	3,418.66 2,095.87 3,524.14 3,493.28 5,742.89 36,644.26 16,434.02 (24,974.45) 7,052.54 5,144.17 57,588.15	1,499,375,69 1,699,439,62 748,895,23 1,298,313,59 960,489,77 1,926,409,89 9,84,832,46 1,309,963,01 2,016,5978,68 393,302,54 1,344,386,36	1,605.3 553.2 214.2 2,301.0 4,633.1 1,915.7 3,448.3 1,916.2 5,4 16,363.2 4,707.8
S Treasury Notes S Treasury Notes	0.250% 0.250% 0.375% 1.125% 1.500% 2.000% 2.625% 0.3075% 2.750%	04/01/21 06/02/21 06/29/21 10/05/21 02/07/22 01/31/23 04/04/22 01/31/23 09/02/21 03/04/22 05/04/22 02/08/22 06/08/22	03/15/24 05/15/24 06/15/24 09/15/24 01/15/25 02/15/25 02/15/25 02/28/25 03/31/25 04/30/25 04/30/25	167 228 259 351 473 489 504 504 504 504 517 548 563 578 578	0.340% 0.300% 0.460% 0.510% 1.500% 4.280% 2.650% 4.270% 0.520% 1.650% 2.910% 1.580% 2.910%	$\begin{array}{c} 1,500,000.00\\ 1,700,000.00\\ 750,000.00\\ 965,000.00\\ 2,000,000.00\\ 1,000,000.00\\ 1,000,000.00\\ 1,350,000.00\\ 2,000,000.00\\ 400,000.00\\ 1,350,000.00\\ 3,000,000.00\\ 3,000,000.00\\ 3,000,000.00\end{array}$	1,495,957.03 1,697,343.75 745,371.09 1,294,820.31 954,820.31 954,820.31 954,820.31 968,338.44 1,290,621.09 2,041,953.13 386,250.00 1,339,242.19 2,887,031.25 2,986,757.81	3,418.66 2,095.87 3,524.14 3,493.28 5,742.89 36,644.26 16,434.02 19,341.92 (24,974.45) 7,052.54 5,144.17 57,588.15 5,929.34	1,499,375.69 1,699,439.62 748,895.23 1,298,313.59 960,489.77 1,926,409.89 98,483.24 6 1,309,963.01 2,016,978.68 393,302.54 1,344,386.36 2,944,619.40 2,992,687.15	1,605.3 553.2 2,301.6 4,633.1 1,915.7 3,448.3 1,916.2 5,4 16,363.2 4,707.8 31,161.6
S Treasury Notes S Treasury Notes	0.250% 0.250% 0.375% 1.125% 1.375% 1.307% 2.000% 1.125% 0.500% 2.625% 0.375% 2.750% 2.875%	04/01/21 06/02/21 10/05/21 02/07/22 01/31/23 04/04/22 01/31/23 09/02/21 03/04/22 05/04/22 05/04/22 06/08/22 07/06/22	03/15/24 05/15/24 06/15/24 09/15/24 01/15/25 02/15/25 02/15/25 03/31/25 04/15/25 04/15/25	167 228 259 351 473 489 504 517 548 563 578 593 624	0.340% 0.300% 0.460% 0.510% 1.500% 4.280% 2.650% 4.270% 0.520% 1.650% 2.910% 2.910% 2.860%	$\begin{array}{c} 1,500,000,00\\ 1,700,000,00\\ 750,000,00\\ 3,965,000,00\\ 2,000,000,00\\ 1,000,000,00\\ 1,000,000,00\\ 1,350,000,00\\ 2,000,000,00\\ 400,000,00\\ 3,000,000,00\\ 3,000,000,00\\ 3,000,000,00\\ 3,000,000,00\\ 3,000,000,00\\ 1,850,000,00\\ 1,850,000,00\\ \end{array}$	1,495,957,03 1,697,343.75 745,371,09 1,294,820.31 954,746,88 1,889,765,63 968,398.44 1,290,621,09 2,041,955,13 386,250,00 1,339,242,19 2,887,031,25 2,986,757,81 1,850,058,86	3,418.66 2,095.87 3,524.14 3,493.28 5,742.89 36,644.26 16,434.02 (24,974.45) 7,052.54 5,144.17 57,588.15 5,929.34 (212.70)	$1,499,375,69\\1,699,439,62\\748,895,23\\1,298,313,59\\960,489,77\\1,926,409,89\\984,832,46\\1,309,963,01\\2,016,978,68\\933,302,54\\1,344,365,35\\2,944,619,40\\2,992,687,15\\1,458,7293,16$	1,605.: 553.: 2,14.: 2,301.(4,633.: 1,915.: 3,448.: 1,916.: 5,4 16,363.: 4,707.; 31,161.(15,694.(
S Treasury Notes S Treasury Notes	0.250% 0.250% 0.350% 1.125% 1.375% 0.500% 2.625% 0.350% 2.750% 2.875% 3.000%	04/01/21 06/02/21 06/29/21 10/05/21 02/07/22 01/31/23 04/04/22 01/31/23 09/02/21 03/04/22 05/04/22 05/04/22 02/08/22 07/06/22 07/06/22	03/15/24 05/15/24 06/15/24 01/15/25 01/31/25 02/15/25 02/25/25 02/28/25 03/31/25 04/15/25 04/15/25 04/30/25 05/15/25 06/15/25	167 228 259 351 473 489 504 504 504 504 517 548 553 578 593 624 654	0.340% 0.300% 0.460% 0.510% 1.500% 4.280% 2.650% 4.270% 0.520% 1.650% 2.910% 1.580% 2.910% 2.860% 2.780%	$\begin{array}{c} 1,500,000.00\\ 1,700,000.00\\ 750,000.00\\ 390,000.00\\ 965,000.00\\ 2,000,000.00\\ 1,000,000.00\\ 1,350,000.00\\ 2,000,000.00\\ 400,000.00\\ 3,50,000.00\\ 3,000,000.00\\ 3,000,000.00\\ 3,000,000.00\\ 1,850,000.00\\ 655,000.00\\ 665,000.00\end{array}$	1,495,957.03 1,697,343.75 745,371.09 1,294,820.31 954,746.88 1,889,765.63 968,398.44 1,290,621.09 2,041,953.13 1,386,250.00 1,339,242.19 2,887,031.25 2,996,757,81 1,850,505.86 649,031.25	3,418.66 2,095.87 3,524.14 3,493.28 5,742.89 36,644.26 16,434.02 19,341.92 (24,974.45) 7,052.54 5,144.17 57,588.15 5,529.34 (212.70) (1,587.05)	1,499,375.69 1,699,439.62 748,895.23 960,489.77 1,926,409.89 98,432.46 1,309,963.01 2,016,978.68 393,302.54 1,344,386.36 2,944,619.40 2,992,687.15 1,850,293.16 647,444.20	1,605.: 553.: 214.: 2,301.(4,633.: 1,915.: 3,448.: 1,916.: 5.< 16,363.: 4,707.: 31,161.(15,694.(15,694.)
S Treasury Notes S Treasury Notes	0.250% 0.250% 0.375% 1.125% 1.375% 1.50% 1.125% 0.00% 2.625% 0.375% 2.875% 3.000%	04/01/21 06/02/21 02/07/22 01/31/23 04/04/22 01/31/23 09/02/21 03/04/22 05/04/22 02/08/22 02/08/22 02/08/22 06/08/22 08/03/22	03/15/24 05/15/24 06/15/24 01/15/25 01/31/25 02/15/25 02/25/25 02/28/25 03/31/25 04/30/25 04/30/25 05/15/25 07/15/25 07/15/25	167 228 259 351 473 489 504 504 504 563 578 593 624 654	0.340% 0.300% 0.510% 1.500% 4.280% 4.270% 0.520% 1.650% 2.910% 2.910% 2.780% 2.780%	$\begin{array}{c} 1,500,000,00\\ 1,700,000,00\\ 750,000,00\\ 965,000,00\\ 2,000,000,00\\ 1,000,000,00\\ 1,000,000,00\\ 1,000,000,00\\ 1,000,000,00\\ 400,000,00\\ 3,000,000,00\\ 3,000,000,00\\ 3,000,000,00\\ 1,850,000,00\\ 645,000,00\\ 1,000,000,00\\ \end{array}$	$\begin{array}{c} 1,495,957,03\\ 1,697,343,75\\ 745,371,09\\ 1,294,820,31\\ 954,746,88\\ 1,889,765,63\\ 968,398,44\\ 1,290,621,09\\ 2,041,953,13\\ 386,250,00\\ 1,339,242,19\\ 2,887,031,25\\ 2,986,778,81\\ 1,850,505,86\\ 649,031,25\\ 1,002,200,00\\ \end{array}$	3,418.66 2,095.87 3,524.14 3,493.28 5,742.89 36,644.26 16,434.02 19,341.92 (24,974.45) 7,052.54 5,144.17 57,588.15 5,529.34 (212.70) (1,587.05) (984.22)	$1,499,375,69\\ 1,699,439,62\\ 748,895,23\\ 1,298,313,59\\ 960,489,77\\ 1,926,409,89\\ 984,832,46\\ 1,309,963,01\\ 2,016,978,68\\ 393,302,54\\ 1,344,368,36\\ 2,944,619,40\\ 2,992,687,15\\ 1,850,293,16\\ 647,444,20\\ 1,005,15,78\\ \end{cases}$	1,605.: 553.: 214.: 2,301.(4,633.: 1,915.: 3,448. 1,916.: 5,4 16,363.: 4,707.8 31,161.(15,694.(4,101.1) 6,6358.:
S Treasury Notes S Treasury Notes	0.250% 0.250% 0.350% 1.125% 1.375% 0.500% 2.625% 0.350% 2.750% 2.875% 3.000%	04/01/21 06/02/21 06/29/21 10/05/21 02/07/22 01/31/23 04/04/22 01/31/23 09/02/21 03/04/22 05/04/22 05/04/22 02/08/22 07/06/22 07/06/22	03/15/24 05/15/24 06/15/24 01/15/25 01/31/25 02/15/25 02/15/25 02/28/25 03/31/25 04/15/25 04/15/25 06/15/25 07/15/25 07/15/25	167 228 259 351 473 489 504 504 504 504 517 548 553 578 593 624 654	0.340% 0.300% 0.460% 0.510% 1.500% 4.280% 2.650% 4.270% 0.520% 1.650% 2.910% 1.580% 2.910% 2.860% 2.780%	$\begin{array}{c} 1,500,000.00\\ 1,700,000.00\\ 750,000.00\\ 390,000.00\\ 965,000.00\\ 2,000,000.00\\ 1,000,000.00\\ 1,350,000.00\\ 2,000,000.00\\ 400,000.00\\ 3,50,000.00\\ 3,000,000.00\\ 3,000,000.00\\ 3,000,000.00\\ 1,850,000.00\\ 655,000.00\\ 665,000.00\end{array}$	1,495,957.03 1,697,343.75 745,371.09 1,294,820.31 954,746.88 1,889,765.63 968,338.44 1,290,621.09 2,041,953.13 1,386,250.00 1,339,242.19 2,887,031.25 2,996,757,81 1,850,505.86 649,031.25	3,418.66 2,095.87 3,524.14 3,493.28 5,742.89 36,644.26 16,434.02 19,341.92 (24,974.45) 7,052.54 5,144.17 57,588.15 5,529.34 (212.70) (1,587.05)	1,499,375.69 1,699,439.62 748,895.23 960,489.77 1,926,409.89 98,432.46 1,309,963.01 2,016,978.68 393,302.54 1,344,386.36 2,944,619.40 2,992,687.15 1,850,293.16 647,444.20	1,605.: 553.: 214.: 2,301.(4,633.: 1,915.: 5, 16,363.: 4,707.3 31,161. 15,694.(4,101.: 6,358.: 8,902.:
IS Treasury Notes IS Treasury Notes	0.250% 0.250% 0.350% 1.125% 1.375% 2.000% 1.125% 0.500% 0.500% 2.750% 2.750% 3.000% 3.000% 3.000%	04/01/21 06/02/21 10/05/21 02/07/22 01/31/23 04/04/22 05/04/22 05/04/22 05/04/22 05/04/22 07/06/22 08/03/22 08/03/22	03/15/24 05/15/24 06/15/24 01/15/25 01/31/25 02/15/25 02/25/25 02/28/25 03/31/25 04/30/25 04/30/25 05/15/25 07/15/25 07/15/25	167 228 259 351 489 504 504 504 504 504 504 503 578 593 624 654 654 654	0.340% 0.300% 0.460% 0.510% 1.500% 4.280% 4.270% 0.520% 1.550% 2.910% 2.910% 2.910% 2.940%	$\begin{array}{c} 1,500,000.00\\ 1,700,000.00\\ 750,000.00\\ 965,000.00\\ 2,000,000.00\\ 1,000,000.00\\ 1,000,000.00\\ 1,350,000.00\\ 2,000,000.00\\ 1,350,000.00\\ 3,000,000.00\\ 3,000,000.00\\ 3,000,000.00\\ 3,000,000.00\\ 1,850,000.00\\ 1,850,000.00\\ 1,450,000.00\\ 1,400,000.00\\ 1,400,000.00\\ 1,400,000.00\\ 1,400,000.00\\ 1,400,000.00\\ 1,400,000.00\\ 1,400,000.00\\ 1,400,000.00\\ 1,400,000.00\\ 1,400,000.00\\ 1,400,000.00\\ 1,400,000.00\\ 1,400,000.00\\ 1,400,000.00\\ 1,400,000.00\\ 1,400,000.00\\ 1,400,000.00\\ 1,400,000.00\\ 1,400,000.00\\ 1,000,000\\ 1,000,000\\ 1,000,000\\ 1,000,000\\ 1,000,000\\ 1,000,000\\ 1,000,000\\ 1,000,000\\ 1,000,000\\ 1,000,000\\ 1,000,000\\ 1,000,000\\ 1,000,000\\ 1,000,000\\ 1,000,000\\ 1,000,000\\ 1,000,000\\ 1,000,000\\ 1,000,000\\ 1,000\\ 1,000,000\\ 1,0$	$1,495,957.03\\1,697,343.75\\745,371.09\\1,294,820.31\\954,746.88\\1,889,765.63\\968,398.44\\1,290,621.09\\2,041,953.13\\386,250.00\\1,339,242.19\\2,886,757.81\\1,850,058.86\\649,031.25\\1,002,500.00\\1,397,539.06\\$	3,418.66 2,095.87 3,524.14 3,493.28 5,742.88 36,644.26 16,434.02 19,341.92 (24,974.45) 7,052.54 5,144.17 57,588.15 5,529.34 (212.70) (1,587.05) (984.22) 966.06	1,499,375,69 1,699,439,62 748,895,23 1,298,313,59 960,489,77 1,926,409,89 984,832,46 1,309,963,01 2,016,5978,68 393,302,54 1,344,386,36 2,944,619,40 2,992,687,15 1,880,293,16 647,444,20 1,001,515,78	1,605.: 553.: 214.: 2,301.(4,633.: 1,915.: 3,448.: 1,916.: 5,. (1,563.: 4,707.: 31,161.(15,694.(15,694.) 4,101.: 6,358.: 8,902.: 1,052.5
IS Treasury Notes IS Treasury Notes	0.250% 0.250% 0.375% 1.125% 1.375% 1.307% 2.000% 2.625% 0.375% 2.875% 3.000% 3.000% 3.000% 3.000%	04/01/21 06/02/21 06/29/21 10/05/21 02/07/22 01/31/23 04/04/22 05/04/22 05/04/22 05/04/22 06/08/22 06/08/22 08/03/22 08/03/22 08/05/22	03/15/24 05/15/24 09/15/24 09/15/24 01/15/25 02/15/25 02/15/25 03/31/25 04/15/25 04/30/25 05/15/25 07/15/25 07/15/25	167 228 259 351 473 489 504 504 504 504 563 578 593 624 654 654 654	0.340% 0.300% 0.460% 0.510% 1.500% 4.280% 2.650% 4.270% 0.520% 1.650% 2.910% 2.910% 2.860% 2.910% 3.060%	$\begin{array}{c} 1,500,000,00\\ 1,700,000,00\\ 750,000,00\\ 965,000,00\\ 2,000,000,00\\ 1,000,000,00\\ 1,000,000,00\\ 1,350,000,00\\ 2,000,000,00\\ 3,000,000,00\\ 3,000,000,00\\ 3,000,000,00\\ 1,350,000,00\\ 1,850,000,00\\ 1,850,000,00\\ 1,400,000,00\\ 1,400,000,00\\ 1,400,000,00\\ 2,500,000,00\\$	1,495,957,03 1,697,343,75 745,371,09 1,294,820,31 954,746,88 1,889,765,63 968,398,44 1,290,621,09 2,041,953,13 386,250,00 1,339,242,19 2,887,031,25 2,986,757,81 1,850,505,86 649,031,25 1,002,500,00 1,337,539,06 2,293,847,66	3,418.66 2,095.87 3,524.14 3,493.28 36,644.26 16,434.02 19,341.92 (24,974.45) 7,052.54 5,144.17 57,588.15 5,529.34 (212.70) (1,587.05) (984.22) 966.06 85,511.79	$1,499,375,69\\ 1,699,439,62\\ 748,985,62\\ 1,298,313,59\\ 960,489,77\\ 1,926,400,89\\ 984,832,46\\ 1,309,963,01\\ 2,016,978,68\\ 393,302,54\\ 1,244,365,36\\ 2,944,619,40\\ 2,992,687,15\\ 1,850,293,16\\ 647,444,20\\ 1,001,515,78\\ 1,398,505,12\\ 2,379,759,45\\ \end{cases}$	1,605.: 553.: 214.: 2,301.0 4,633.: 1,915.: 3,448.: 1,916.: 5,4 16,363.: 4,707.3 31,161.0 15,694.4 4,101.: 6,358.: 8,902.: 1,052.: 9,812.:
IS Treasury Notes IS Treasury Notes	0.250% 0.250% 0.375% 1.125% 1.375% 1.500% 2.000% 2.655% 0.375% 2.750% 3.000% 3.000% 4.250% 3.000% 4.250% 3.000%	04/01/21 06/02/21 00/5/21 02/07/22 01/31/23 09/02/21 03/04/22 05/04/22 05/04/22 07/06/22 07/06/22 07/06/22 08/03/22 08/03/22 08/03/22 11/03/22 11/03/22 12/07/22	03/15/24 05/15/24 05/15/24 05/15/24 01/15/25 02/15/25 02/15/25 02/15/25 02/28/25 03/31/25 04/15/25 04/15/25 07/15/25 07/15/25 10/15/25 10/31/25	167 228 259 351 473 489 504 504 504 504 563 578 593 624 654 654 654 654 654 776 777	0.340% 0.300% 0.510% 1.500% 2.650% 2.910% 2.910% 2.910% 2.910% 2.910% 2.910% 2.910% 3.060% 4.420%	$\begin{array}{c} 1,500,000,00\\ 1,700,000,00\\ 750,000,00\\ 965,000,00\\ 2,000,000,00\\ 1,000,000,00\\ 1,000,000,00\\ 1,000,000,00\\ 1,000,000,00\\ 400,000,00\\ 3,000,000,00\\ 3,000,000,00\\ 3,000,000,00\\ 3,000,000,00\\ 3,000,000,00\\ 3,000,000,00\\ 1,850,000,00\\ 1,400,000,00\\ 2,500,000\\ 500,000,00\\ 500,000,00\\ 1,785,000\\ 1,785,000\\ 1,785,000\\ 1,785,000\\ 1,785,000\\ 1,785,000\\ 1,785,000\\ 1,785,000\\ 1,785,000\\ 1,785,000\\ 1,785,000\\ 1,785,000\\ 1,785,000\\ 1,785$	$1,495,957,03\\ 1,697,343,75\\ 745,371,09\\ 1,294,220,31\\ 954,746,88\\ 1,889,765,63\\ 968,398,44\\ 1,290,621,09\\ 2,041,955,13\\ 386,250,00\\ 1,339,242,19\\ 2,887,031,25\\ 2,986,757,81\\ 1,850,505,86\\ 649,031,25\\ 1,002,500,00\\ 1,397,539,06\\ 2,293,847,66\\ 497,070,31\\ 872,472,66\\ 1,803,38,09\\ 1,803,83,69\\ 1,803,38,09\\ 1,803,38,9$	3,418.66 2,095.87 3,524.14 3,493.28 36,644.26 16,434.02 19,341.92 (24,974.45) 7,052.54 5,127,588.15 5,529.34 (212.70) (1,587.05) (984.22) 966.06 85,911.79 930.312	$\begin{array}{c} 1,499,375,69\\ 1,699,439,62\\ 748,895,23\\ 1,298,313,59\\ 960,489,77\\ 1,925,409,89\\ 984,832,46\\ 1,309,963,01\\ 2,016,978,68\\ 393,302,54\\ 1,344,366,36\\ 2,944,619,40\\ 2,992,687,15\\ 1,384,366,36\\ 2,944,619,40\\ 2,992,687,15\\ 1,380,203,16\\ 647,444,20\\ 1,001,515,78\\ 1,398,505,12\\ 2,379,795,45\\ 497,973,43\\ 880,218,79\\ 497,973,43\\ 880,218,79\\ 1,782,449,87\\ \end{array}$	1,605 : 553.2 2,301.0 4,633.3 1,915.7 3,448.3 1,916.7 5,4 (16,363.2 4,707.8 31,161.6 15,694.6 4,101.3 6,358.7 8,902.1 1,052.5 9,812.1 1,284.6 30,340.1
IS Treasury Notes IS Treasury Notes	0.250% 0.250% 0.350% 1.125% 1.375% 2.000% 1.125% 0.375% 0.375% 2.750% 2.005% 3.000% 3.000% 3.000% 4.250% 4.500% 4.500%	04/01/21 06/02/21 01/05/21 01/05/21 01/05/21 01/05/21 01/31/23 04/04/22 05/04/22 05/04/22 05/04/22 05/04/22 05/08/22 06/08/22 08/03/22 08/03/22 08/03/22 08/03/22 08/03/22 11/03/22 12/07/22 12/07/22	03/15/24 05/15/24 05/15/24 09/15/24 01/15/25 01/31/25 01/31/25 03/31/25 03/31/25 03/31/25 03/31/25 03/31/25 03/31/25 07/15/25 07/15/25 10/31/25 10/31/25	167 228 259 351 473 489 504 504 517 548 563 578 593 624 654 654 654 654 654 7762 777 869	0.340% 0.300% 0.460% 1.500% 4.260% 4.270% 0.520% 1.650% 2.910% 1.580% 2.910% 2.910% 3.060% 3.060% 3.020% 4.460%	$\begin{array}{c} 1,500,000,00\\ 1,700,000,00\\ 750,000,00\\ 965,000,00\\ 2,000,000,00\\ 1,000,000,00\\ 1,000,000,00\\ 1,350,000,00\\ 0,000,00\\ 400,000,00\\ 1,350,000,00\\ 3,000,000,00\\ 3,000,000,00\\ 3,000,000,00\\ 1,850,000,00\\ 1,850,000,00\\ 1,450,000,00\\ 1,450,000,00\\ 1,450,000,00\\ 1,000,000,00\\ 1,000,000,00\\ 1,000,000,00\\ 1,000,000,00\\ 1,000,000,00\\ 1,000,000,00\\ 1,000,000,00\\ 1,000,000,00\\ 1,000,000,00\\ 1,000,000,00\\ 1,000,000\\ 1,000\\$	$1,495,957.03\\1,697,343.75\\745,371.09\\1,294,820.31\\954,746.88\\1,889,765.63\\968,398.44\\1,290,621.09\\2,041,953.13\\386,250.00\\1,339,242.19\\2,886,757.81\\1,850,058.86\\649,031.25\\1,002,500.00\\1,397,539.06\\2,293,847.66\\497,070.31\\872,472.66\\1,803,338.09\\226,6190.63\\$	3,418.66 2,095.87 3,524.14 3,493.28 5,742.88 36,644.26 16,434.02 19,341.92 (24,974.45) 7,052.54 5,144.17 57,588.15 5,529.34 (212.70) (1,587.05) (984.22) 966.06 85,911.79 90.312 7,746.13 (5,088.22) 7,746.13	$1,499,375,69\\1,699,439,62\\748,895,23\\1,928,313,59\\960,489,77\\1,926,409,89\\958,432,46\\1,309,963,01\\2,016,978,68\\393,302,54\\1,344,386,36\\2,244,46,19,40\\2,992,687,15\\1,850,239,16\\647,444,20\\1,001,515,78\\1,398,505,12\\2,379,759,45\\497,973,43\\880,218,79\\1,798,249,87\\226,5938,40\\$	1,605. 553. 214. 2,301. 4,633. 1,915. 3,448. 5,5 15,664. 4,707. 15,664. 4,101. 15,664. 4,101. 15,664. 4,101. 15,664. 4,101. 15,664. 4,101. 15,664. 4,101. 15,664. 105. 15,565. 105. 105. 105. 105. 105. 105. 105. 10
IS Treasury Notes IS Treasury Notes	0.250% 0.250% 0.375% 1.125% 1.355% 1.25% 0.305% 2.625% 0.375% 2.875% 3.000% 3.000% 4.250% 4.250% 4.250% 4.250% 3.000%	04/01/21 06/02/21 00/05/21 00/05/21 01/05/21 01/05/21 01/31/23 09/02/21 03/04/22 05/04/22 05/04/22 06/08/22 06/08/22 08/03/22 08/03/22 08/05/22 12/07/22 12/07/22 12/07/22	03/15/24 05/15/24 05/15/24 03/15/24 03/15/25 02/15/25 02/15/25 02/15/25 03/11/25 03/12/25 03/12/25 03/12/25 03/12/25 03/12/25 03/12/25 03/12/25 03/12/25 03/15/25 03/15/25 10/15/25 10/15/25 10/15/25 10/15/25 10/15/25	167 228 259 351 473 489 504 504 504 504 563 578 654 654 654 654 654 654 762 777 777 869 943	0.340% 0.300% 0.400% 0.510% 4.200% 4.200% 4.270% 0.520% 1.550% 2.910% 2.910% 2.910% 2.910% 2.910% 3.060% 4.460% 4.120% 4.120%	$\begin{array}{c} 1,500,000,00\\ 1,700,000,00\\ 750,000,00\\ 965,000,00\\ 2,000,000,00\\ 1,000,000,00\\ 1,000,000,00\\ 1,000,000,00\\ 2,000,000,00\\ 3,000,000,00\\ 3,000,000,00\\ 3,000,000,00\\ 3,000,000,00\\ 3,000,000,00\\ 1,850,000,00\\ 1,850,000,00\\ 1,850,000,00\\ 1,400,000,00\\ 1,400,000,00\\ 1,785,000,00\\ 900,000,00\\ 1,785,000,00\\ 230,000,00\\ 1,785,000,00\\ 1,785,000,00\\ 230,000,00\\ 1,785,000,00\\ 1,785,000,00\\ 1,785,000,00\\ 1,750,000,00\\ 1,785,000,00\\ 1,750,000\\ 1,750,00$	$1,495,957,03\\ 1,697,343,75\\ 745,371,09\\ 1,294,820,31\\ 954,746,88\\ 1,889,765,63\\ 968,398,44\\ 1,290,621,09\\ 2,041,953,13\\ 386,250,00\\ 1,339,242,19\\ 2,887,031,25\\ 2,986,778,81\\ 1,850,505,86\\ 649,031,25\\ 1,002,500,00\\ 1,397,539,06\\ 2,293,847,66\\ 497,070,31\\ 872,472,266\\ 1,803,338,09\\ 226,190,63\\ 3,599,062,50\\ 1$	3,418.66 2,095.87 3,524.14 3,493.28 3,6644.26 16,434.02 (24,974.45) 7,052.54 5,144.17 57,588.15 5,929.34 (212.70) (1,587.05) (984.22) 966.06 85,911.79 993.12 7,746.13 (5,088.22) 7,47.77 20,613.83	$1,499,375,69\\ 1,699,439,62\\ 748,895,23\\ 1,298,313,59\\ 960,489,77\\ 1,926,409,89\\ 984,832,46\\ 1,309,963,011\\ 2,016,978,68\\ 393,302,54\\ 1,344,368,36\\ 2,944,619,40\\ 2,992,687,15\\ 1,850,293,16\\ 647,444,20\\ 1,000,151,78\\ 1,398,505,12\\ 2,379,795,45\\ 497,973,43\\ 880,218,79\\ 1,798,249,87\\ 226,938,40\\ 1,516,76,33\\ 3$	1,605. 553.2 214.3 2,301.6 4,633.3 1,915.7 5,4 1,916.7 5,4 1,916.7 5,4 1,916.7 5,4 1,916.7 5,4 1,916.7 5,4 1,916.7 5,4 2,2 9,812.1 1,988.3 0,340.1 1,175.5 4,292.5 1,175.5 1,17
IS Treasury Notes IS Treasury Notes	0.250% 0.250% 0.375% 1.125% 1.375% 2.000% 2.625% 0.375% 2.875% 3.000% 3.000% 4.250% 3.000% 4.250% 3.000% 4.250% 3.000% 4.520% 3.000% 4.520%	04/01/21 06/02/21 00/05/21 00/05/21 01/05/21 01/31/23 01/31/23 09/02/21 05/04/22 02/08/22 06/08/22 06/08/22 08/05/22 06/01/22 11/03/22 02/08/22 06/01/22 03/03/23 05/05/23 06/02/23	03/15/24 05/15/24 05/15/24 03/15/24 01/15/25 01/31/25 02/15/25 02/15/25 02/15/25 03/31/25 04/15/25 07/15/25 07/15/25 07/15/25 07/15/25 07/15/25 07/15/25 07/15/25 07/15/25 07/15/25 07/15/25 07/15/25 07/15/25 07/15/25 02/15/26 04/30/26 04/30/26	167 228 351 473 489 504 517 548 554 554 654 654 654 654 654 654 746 7777 777 777 777 777 869 958	0.340% 0.30% 0.40% 1.50% 4.280% 2.450% 2.450% 2.420% 1.650% 2.910% 2.860% 2.860% 3.020% 4.460% 4.120% 4.120% 4.120%	$\begin{array}{c} 1,500,000,00\\ 1,700,000,00\\ 750,000,00\\ 965,000,00\\ 2,000,000,00\\ 1,000,000,00\\ 1,000,000,00\\ 1,050,000,00\\ 2,000,000,00\\ 3,000,000,00\\ 3,000,000,00\\ 3,000,000,00\\ 3,000,000,00\\ 3,000,000,00\\ 1,850,000,00\\ 1,400,000,00\\ 1,400,000,00\\ 1,400,000,00\\ 1,400,000,00\\ 1,400,000,00\\ 3,000,000,00\\ 1,750,000,00\\ 1,750,000,00\\ 1,750,000,00\\ 1,000,000\\ 1,750,000,00\\ 1,000,000\\ 1,000,000\\ 1,000,000\\ 1,000,000\\ 1,000,000\\ 1,000,000\\ 1,000,000\\ 1,000,000\\ 1,000,000\\ 1,000,000\\ 1,000,000\\ 0,000,000\\ 1,000,000\\ 0,000,000\\ 1,000,000\\ 0,000,000\\ 0,000,000\\ 0,000,00$	$1,495,957,03\\1,697,343.75\\745,371.09\\1,294,820.31\\954,746.88\\1,889,765,63\\968,398.44\\1,290,621.09\\2,041,955.13\\386,250.00\\1,339,242.19\\2,887,031.25\\2,936,757.81\\1,850,058.86\\649,031.25\\1,002,500.00\\1,397,539.06\\2,293,847.66\\2,293,847.66\\2,293,847.66\\1,803,338.09\\226,190.63\\1,599,062.50\\389,882.81\\$	3,418.66 2,095.87 3,524.14 3,493.28 35,644.26 16,434.02 19,341.92 (24,974.45) 7,052.54 5,144.17 57,588.15 5,929.34 (212.70) (1,587.05) (984.22) 966.06 85,911.79 903.12 7,746.13 (5,088.22) 747.77 20,613.83 1,135.60	$1,499,375,69\\1,699,439,62\\748,895,23\\960,489,77\\1,926,400,89\\984,832,46\\1,309,963,01\\2,016,798,68\\939,302,54\\2,992,687,15\\2,944,619,40\\2,992,687,15\\1,284,233,16\\647,444,20\\1,001,515,78\\1,398,505,12\\2,379,759,45\\449,79,73,43\\880,218,79\\1,782,494,87\\7226,938,40\\1,613,676,33\\99,1,018,41\\$	1,605. 553.2 2,14.4 2,301.6 4,633.3 1,915.5 5,4 1,915.5 5,4 1,915.5 4,707.8 4,707.
US Treasury Notes US Treasury Notes	0.250% 0.250% 0.375% 1.125% 1.375% 1.300% 2.625% 0.375% 2.875% 3.000% 3.000% 3.000% 4.250% 4.	04/01/21 06/02/21 02/07/22 01/31/23 04/04/22 01/31/23 05/04/22 02/08/22 07/06/22 07/06/22 08/03/22 08/03/22 08/03/22 12/07/22 12/07/22 12/07/22 03/03/23 06/06/22 12/07/22	03/15/24 05/15/24 05/15/24 03/15/24 03/15/25 02/15/25 02/15/25 03/31/25 04/30/25 04/35/25 06/35/25 06/35/25 07/15/25 10/15/25 10/15/25 10/15/25 10/15/25 10/15/25 10/15/25 10/15/25 10/15/25	167 228 259 351 473 489 504 517 548 563 578 578 578 654 654 654 654 654 654 762 777 777 869 943 958	0.340% 0.300% 0.510% 2.650% 2.650% 2.650% 2.910% 2.850% 2.910% 2.860% 2.910% 2.860% 2.910% 2.860% 3.020% 4.120%4.	$\begin{array}{c} 1,500,000,00\\ 1,700,000,00\\ 750,000,00\\ 965,000,00\\ 2,000,000,00\\ 1,000,000,00\\ 1,000,000,00\\ 1,000,000,00\\ 1,000,000,00\\ 1,350,000,00\\ 3,000,000,00\\ 3,000,000,00\\ 3,000,000,00\\ 1,000,000,00\\ 1,000,000,00\\ 1,000,000,00\\ 1,000,000,00\\ 1,000,000,00\\ 1,000,000,00\\ 1,000,000,00\\ 1,750,000,00\\ 1,750,000,00\\ 1,750,000,00\\ 1,000,000,00\\ 1,750,000,00\\ 1,000,000,00\\ 1,750,000,00\\ 1,000,000,00\\$	$1,495,957,03\\ 1,697,343,75\\ 745,371,09\\ 1,294,280,31\\ 954,746,88\\ 1,889,765,63\\ 968,398,44\\ 1,290,621,09\\ 2,041,953,13\\ 386,250,00\\ 1,339,242,19\\ 2,887,031,25\\ 2,986,757,81\\ 1,850,505,86\\ 649,031,25\\ 1,002,500,00\\ 1,337,539,06\\ 2,293,487,66\\ 497,070,31\\ 872,472,66\\ 1,803,338,09\\ 226,190,63\\ 1,599,062,50\\ 989,882,81\\ 1,256,771,48\\ \end{array}$	3,418.66 2,095.87 3,524.14 3,493.28 3,6644.26 16,434,02 (24,974.45) 7,052.54 5,144.17 57,588.15 5,929.34 (212,70) (1,587.05) (984.22) 966.06 85,911.79 903.12 7,746.13 (5,088.22) 747.77 20,613.83 1,135.60 1,412.67	$1,499,375,69\\ 1,699,439,62\\ 748,985,62\\ 748,985,62\\ 950,489,77\\ 1,925,400,89\\ 954,832,46\\ 1,309,963,01\\ 2,016,978,68\\ 393,302,54\\ 1,344,365,36\\ 2,944,619,40\\ 2,992,687,15\\ 1,385,0231,16\\ 647,444,20\\ 1,001,515,78\\ 1,398,505,12\\ 2,379,759,45\\ 497,973,43\\ 880,218,79\\ 1,798,249,87\\ 226,938,40\\ 1,616,976,33\\ 991,018,41\\ 1,258,184,15\\ \end{cases}$	1,605,3 553,2 2,301,0 4,633,1 1,915,7 3,448,3 1,916,2 5,4,4 16,363,2 4,707,8 31,161,6 5,694,6 4,101,3 6,358,7 8,902,1 1,052,9 9,812,1 1,1288,9 30,340,1 1,175,0 5,492,5 13,692,2 15,519,4
IIT - Money Market (PFM Asset Management) JS Treasury Notes JS Treasury Notes	0.250% 0.250% 0.375% 1.125% 1.375% 2.000% 2.625% 0.375% 2.875% 3.000% 3.000% 4.250% 3.000% 4.250% 3.000% 4.250% 3.000% 4.50% 3.000% 4.50%	04/01/21 06/02/21 00/05/21 00/05/21 01/05/21 01/31/23 01/31/23 09/02/21 05/04/22 02/08/22 06/08/22 06/08/22 08/05/22 06/01/22 11/03/22 02/08/22 06/01/22 03/03/23 05/05/23 06/02/23	03/15/24 05/15/24 05/15/24 03/15/24 01/15/25 01/31/25 02/15/25 02/15/25 02/15/25 03/31/25 04/15/25 07/15/25 07/15/25 07/15/25 07/15/25 07/15/25 07/15/25 07/15/25 07/15/25 07/15/25 07/15/25 07/15/25 07/15/25 07/15/25 02/15/26 04/30/26 04/30/26	167 228 351 473 489 504 517 548 554 554 654 654 654 654 654 654 746 7777 777 777 777 777 869 958	0.340% 0.30% 0.40% 1.50% 4.280% 2.450% 2.450% 2.420% 1.650% 2.910% 2.860% 2.860% 3.020% 4.460% 4.120% 4.120% 4.120%	$\begin{array}{c} 1,500,000,00\\ 1,700,000,00\\ 750,000,00\\ 965,000,00\\ 2,000,000,00\\ 1,000,000,00\\ 1,000,000,00\\ 1,050,000,00\\ 2,000,000,00\\ 3,000,000,00\\ 3,000,000,00\\ 3,000,000,00\\ 3,000,000,00\\ 3,000,000,00\\ 1,850,000,00\\ 1,400,000,00\\ 1,400,000,00\\ 1,400,000,00\\ 1,400,000,00\\ 1,400,000,00\\ 3,000,000,00\\ 1,750,000,00\\ 1,750,000,00\\ 1,750,000,00\\ 1,000,000\\ 1,750,000,00\\ 1,000,000\\ 1,000,000\\ 1,000,000\\ 1,000,000\\ 1,000,000\\ 1,000,000\\ 1,000,000\\ 1,000,000\\ 1,000,000\\ 1,000,000\\ 1,000,000\\ 0,000,000\\ 1,000,000\\ 0,000,000\\ 1,000,000\\ 0,000,000\\ 0,000,000\\ 0,000,00$	$1,495,957,03\\1,697,343.75\\745,371.09\\1,294,820.31\\954,746.88\\1,889,765,63\\968,398.44\\1,290,621.09\\2,041,955.13\\386,250.00\\1,339,242.19\\2,887,031.25\\2,936,757.81\\1,850,058.86\\649,031.25\\1,002,500.00\\1,397,539.06\\2,293,847.66\\2,293,847.66\\2,293,847.66\\1,803,338.09\\226,190.63\\1,599,062.50\\389,882.81\\$	3,418.66 2,095.87 3,524.14 3,493.28 35,644.26 16,434.02 19,341.92 (24,974.45) 7,052.54 5,144.17 57,588.15 5,929.34 (212.70) (1,587.05) (984.22) 966.06 85,911.79 903.12 7,746.13 (5,088.22) 747.77 20,613.83 1,135.60	$1,499,375,69\\1,699,439,62\\748,895,23\\960,489,77\\1,926,400,89\\984,832,46\\1,309,963,01\\2,016,798,68\\939,302,54\\2,992,687,15\\2,944,619,40\\2,992,687,15\\1,284,233,16\\647,444,20\\1,001,515,78\\1,398,505,12\\2,379,759,45\\449,79,73,43\\880,218,79\\1,782,494,87\\7226,938,40\\1,613,676,33\\99,1,018,41\\$	1,605.3 553.2 214.2 2,301.0 4,633.1 1,915.7 3,448.3 1,916.2 5,4 4,707.8 31,161.6 15,694.6 4,101.3 6,358.7 8,902.1 1,052.9 9,812.1 11,288.9 9,812.1 11,278.0 5,492.5 1,1,75.0 5,492.5 13,692.2
IS Treasury Notes IS Treasury Notes	0.250% 0.250% 0.375% 1.125% 1.375% 1.300% 2.625% 0.375% 2.875% 3.000% 3.000% 3.000% 4.250% 4.	04/01/21 06/02/21 02/07/22 01/31/23 04/04/22 01/31/23 05/04/22 02/08/22 07/06/22 07/06/22 08/03/22 08/03/22 08/03/22 12/07/22 12/07/22 12/07/22 03/03/23 06/06/22 12/07/22	03/15/24 05/15/24 05/15/24 03/15/24 03/15/25 02/15/25 02/15/25 03/31/25 04/30/25 04/35/25 06/35/25 07/15/25 07/15/25 10/15/25 10/15/25 11/15/25 10/15/25 11/15/25 10/15/25 11/15/25 10/15/26 05/15/26	167 228 259 351 473 489 504 517 548 563 578 578 578 654 654 654 654 654 654 762 777 777 869 943 958	0.340% 0.300% 0.510% 2.650% 2.650% 2.650% 2.910% 2.850% 2.910% 2.860% 2.910% 2.860% 2.910% 2.860% 3.020% 4.120%4.	$\begin{array}{c} 1,500,000,00\\ 1,700,000,00\\ 750,000,00\\ 965,000,00\\ 2,000,000,00\\ 1,000,000,00\\ 1,000,000,00\\ 1,000,000,00\\ 1,000,000,00\\ 1,350,000,00\\ 3,000,000,00\\ 3,000,000,00\\ 3,000,000,00\\ 1,000,000,00\\ 1,000,000,00\\ 1,000,000,00\\ 1,000,000,00\\ 1,000,000,00\\ 1,000,000,00\\ 1,000,000,00\\ 1,750,000,00\\ 1,750,000,00\\ 1,750,000,00\\ 1,000,000,00\\ 1,750,000,00\\ 1,000,000,00\\ 1,750,000,00\\ 1,000,000,00\\$	$1,495,957,03\\ 1,697,343,75\\ 745,371,09\\ 1,294,280,31\\ 954,746,88\\ 1,889,765,63\\ 968,398,44\\ 1,290,621,09\\ 2,041,953,13\\ 386,250,00\\ 1,339,242,19\\ 2,887,031,25\\ 2,986,757,81\\ 1,850,505,86\\ 649,031,25\\ 1,002,500,00\\ 1,337,539,06\\ 2,293,487,66\\ 497,070,31\\ 872,472,66\\ 1,803,338,09\\ 226,190,63\\ 1,599,062,50\\ 989,882,81\\ 1,256,771,48\\ \end{array}$	3,418.66 2,095.87 3,524.14 3,493.28 3,6644.26 16,434,02 (24,974.45) 7,052.54 5,144.17 57,588.15 5,929.34 (212,70) (1,587.05) (984.22) 966.06 85,911.79 903.12 7,746.13 (5,088.22) 747.77 20,613.83 1,135.60 1,412.67	$1,499,375,69\\ 1,699,439,62\\ 748,985,62\\ 748,985,62\\ 950,489,77\\ 1,925,400,89\\ 954,832,46\\ 1,309,963,01\\ 2,016,978,68\\ 393,302,54\\ 1,344,365,36\\ 2,944,619,40\\ 2,992,687,15\\ 1,385,0231,16\\ 647,444,20\\ 1,001,515,78\\ 1,398,505,12\\ 2,379,759,45\\ 497,973,43\\ 880,218,79\\ 1,798,249,87\\ 226,938,40\\ 1,616,976,33\\ 991,018,41\\ 1,258,184,15\\ \end{cases}$	1,605.2 553.2 214.4 2,301.6 4,633.1 1,915.7 3,448.3 4,707.8 4,707.8 4,707.8 4,707.8 4,707.8 4,707.8 5,44 4,101.1 5,694.6 4,101.1 1,052.2 9,812.1 1,298.8 30,340.1 1,175.6 5,492.5 1,175.6 5,492.5 1,175.6 5,492.5 1,175.6 5,492.5 1,175.6 5,492.5 1,175.6 5,492.5 1,175.6 1,155.6 1,155.6 1,155.6 1,175.6 1,175.6 1,175.6 1,155.6

	1 1				YIELD TO	1		AMORTIZED	I	ACCRUED
	COUPON	PURCHASE	MATURITY		MATURITY	PAR	PURCHASE	DISCOUNT		INTEREST
FUND SOURCE	RATE	DATE	DATE		(COST)	VALUE	PRICE	(PREMIUM)	AMORTIZED COST	09/30/23
Capital Reserve (01-122000) Continued										
CT ST Txble GO Bonds	0.508%	06/04/21	06/01/24	245	0.510%	540,000.00	540,000.00	0.00	540,000.00	914.40
New York St Dorm Auth Municipal Bonds	2.566%	03/25/22	03/15/25	532	2.570%	190,000.00	190,000.00	0.00	190,000.00	216.68
Los Angeles CCD, CA Txbl GO Bonds Conneticut St Txbl	0.773% 5.050%	11/10/20 06/22/23	08/01/25 05/15/26	671 958	0.770% 4.550%	225,000.00 90,000.00	225,000.00 91,206.90	0.00 (115.21)	225,000.00 91,091.69	289.88 1,249.88
	5.05070	00/22/25	03/13/20	550	4.550%	50,000.00	51,200.50	(113.21)	51,051.05	1,245.00
FN AL2092	3.000%	03/06/18	07/01/27	1,370	2.980%	68,204.37	68,289.62	(50.87)	68,238.75	170.51
Fannie Mae Pool	3.500%	04/05/18	02/01/28	1,585	3.230%	107,151.61	109,596.01	(1,365.57)	108,230.44	312.53
Fannie Mae Pool Fannie Mae Pool	3.500% 3.500%	04/05/18 04/05/18	03/01/28 04/01/28	1,614 1,645	3.230% 3.240%	57,186.83 73,535.88	58,491.39 75,144.48	(722.95) (883.87)	57,768.44 74,260.61	166.79 214.48
FR ZT1267	2.500%	08/21/19	05/01/28	1,675	2.320%	66,278.05	67,199.73	(435.58)	66,764.15	138.08
FN CA1940	4.000%	07/11/18	06/01/28	1,706	3.640%	75,023.68	77,250.96	(1,175.92)	76,075.04	250.08
FG J32374	2.500%	02/17/22	11/01/28	1,859	2.220%	198,847.38	202,327.21	(839.76)	201,487.45	414.27
Fannie Mae Pool FN FS2986	4.000% 4.000%	03/18/19 10/21/22	03/01/29 10/01/32	1,979 3,289	3.630% 4.370%	32,833.46 334,408.10	33,844.10 324,480.36	(460.85) 942.77	33,383.25 325,423.13	109.44 1,114.69
FR SB0364	3.500%	06/21/21	06/01/35	4,262	2.830%	170,381.62	183,586.19	(2,148.43)	181,437.76	496.95
FHR 5050 XL	1.000%	02/11/22	07/01/36	4,658	1.180%	211,203.30	206,187.23	569.96	206,757.19	176.00
		/ /	/ /							
FHMS K724 A2 Fannie Mae ACES	3.062% 3.346%	02/02/21 12/13/19	11/01/23 03/01/24	32 153	0.580% 2.140%	147,458.65 59,473.31	157,417.87 62,363.35	(9,651.10) (2,603.86)	147,766.77 59,759.49	376.27 165.83
FHMS K047 A1	2.827%	06/18/19	12/01/24	428	2.490%	53,718.24	54,641.53	(725.18)	53,916.35	126.55
FHMS K046 A2	3.205%	08/08/22	03/01/25	518	3.510%	645,000.00	640,187.70	2,154.22	642,341.92	1,722.69
FHMS K047 A2	3.329%	05/24/22	05/01/25	579	3.100%	650,000.00	654,164.06	(1,920.98)	652,243.08	1,803.21
FHLMC Series K049 A2	3.010%	09/06/22	07/01/25	640	3.770%	520,000.00	509,457.81	3,995.58	513,453.39	1,304.33
FHMS K733 A2 FHMS K054 A2	3.750% 2.745%	08/15/23 04/14/23	01/01/26 01/01/26	824 824	5.240% 4.370%	338,310.09 385,000.00	328,935.51 369,058.59	614.51 2,729.14	329,550.02 371,787.73	1,057.22 880.69
FHMS KU34 A2 FHMS KJ31 A1	0.569%	10/20/20	05/01/26	824 944	4.370%	16,512.64	16,512.29	2,729.14	16,512.48	7.83
FHMS K058 A2	2.653%	04/12/23	08/01/26	1,036	4.020%	675,000.00	646,576.17	4,050.45	650,626.62	1,492.31
FHMS K061 A2	3.347%	05/24/23	11/01/26	1,128	4.310%	470,000.00	455,532.81	1,496.21	457,029.02	1,310.91
FHMS K063 A2	3.430%	05/24/23	01/01/27	1,189	4.340%	675,000.00	654,565.43	2,015.55	656,580.98	1,929.38
FHMS K505 A1 FHMS K506 A1	4.612% 4.650%	07/20/23 09/14/23	02/25/28 05/01/28	1,609 1,675	4.610% 5.010%	639,820.97 650,000.00	639,807.53 640,279.25	0.59 89.48	639,808.12 640,368.73	2,459.05 2,518.75
FNA 2023-M6 A2	4.190%	07/31/23	07/01/28	1,736	4.580%	645,000.00	634,065.23	377.27	634,442.50	2,252.13
FHR 4096 PA	1.375%	02/21/20	08/01/27	1,401	1.490%	120,058.09	119,082.63	472.09	119,554.72	137.57
FNR 2012-107 GA FNR 2013-39 MP	1.500% 1.750%	12/03/19 12/09/19	09/01/27 05/01/28	1,432 1,675	1.690% 1.860%	50,368.27 140,969.27	49,671.79 139,779.84	343.80 539.38	50,015.59 140,319.22	62.96 205.58
FHR 3745 NP	4.000%	09/12/19	06/01/39	5,723	3.740%	14,163.37	14,669.60	(103.75)	14,565.85	47.21
FNR 2015-33 P	2.500%	02/14/20	06/01/45	7,915	2.400%	97,697.47	99,559.83	(266.05)	99,293.78	203.54
Federal Home Loan Bank Notes	4.875%	01/31/23	09/13/24	349 440	4.650%	2,000,000.00	2,006,900.00	(2,837.06)	2,004,062.94 2,002,458.91	4,875.00
Federal Home Loan Bank Notes Freddie Mac Notes	4.625% 5.150%	01/31/23 01/24/23	12/13/24 01/24/25	440	4.510% 5.150%	2,000,000.00 635,000.00	2,003,820.00 635,000.00	(1,361.09) 0.00	635,000.00	27,750.00 6,086.30
Federal Home Loan Bank Notes	1.100%	07/20/22	08/20/26	1,055	3.410%	705,000.00	643,305.45	18,111.40	661,416.85	883.21
Federal Home Loan Bank Notes	1.145%	08/14/23	12/30/26	1,187	4.060%	975,000.00	895,118.25	3,107.23	898,225.48	41.98
Federal Home Loan Bank Notes	0.830%	08/19/22	02/10/27	1,229	3.370%	675,000.00	604,300.50	17,631.66	621,932.16	793.69
Federal Home Loan Bank Notes	1.020%	08/16/22	02/24/27	1,243	3.240%	710,000.00	644,104.90	16,384.08	660,488.98	744.32
Bank of America Corp Notes	3.841%	06/30/23	04/25/25	573	4.930%	665,000.00	652,491.35	1,749.33	654,240.68	11,068.48
Citigroup Inc Corp Notes	4.140%	07/06/23	05/24/25	602	5.080%	320,000.00	314,668.80	674.15	315,342.95	4,673.60
Morgan Stanley	2.720%	08/14/23	07/22/25	661	4.320%	335,000.00	325,124.20	669.55	325,793.75	1,746.47
BMW US Capital LLC Citibank NA Corp Notes	5.300% 5.864%	08/11/23 09/29/23	08/11/25 09/29/25	681 730	5.300% 5.860%	515,000.00 355,000.00	514,969.10 355,000.00	2.16 0.00	514,971.26 355,000.00	3,790.97 115.65
Wells Fargo & Co	2.164%	06/30/23	02/11/26	865	4.530%	340,000.00	320,368.40	1,907.77	322,276.17	1,021.89
Merck & Co Inc Corp Notes	0.750%	03/15/23	02/24/26	878	4.570%	360,000.00	322,563.60	6,951.98	329,515.58	277.50
JPMorgan Chase & Co	2.595%	06/30/23	02/24/26	878	4.630%	680,000.00	645,789.20	3,280.00	649,069.20	1,813.62
Goldman Sachs Group Inc Eli Lilly & Co Corp Notes	3.750% 5.000%	08/14/23 02/27/23	02/25/26 02/27/26	879 881	5.400% 5.060%	330,000.00 290,000.00	317,268.60 289,521.50	659.94 94.30	317,928.54 289,615.80	1,237.50 1,369.44
Colgate Palmolive Co Corp Notes	4.800%	02/2//23	03/02/26	884	4.820%	635,000.00	634,638.05	70.34	634,708.39	2,455.33
John Deere Capital Corp Notes	5.050%	03/03/23	03/03/26	885	5.050%	315,000.00	314,965.35	6.70	314,972.05	1,237.25
Roche Holdings Inc Corp Notes	0.991%	04/05/23	03/05/26	887	4.240%	525,000.00	478,658.25	7,788.90	486,447.15	375.75
Nestle Holdings Inc Corp Notes	5.250%	03/14/23	03/13/26	895 895	5.260%	240,000.00 635,000.00	239,920.80	14.54	239,935.34	630.00
Commonwealth Bk Austr NY Corp Notes Paccar Financial Corp Corp Notes	5.316% 4.450%	03/13/23 03/30/23	03/13/26 03/30/26	912	5.320% 4.470%	320,000.00	635,000.00 319,785.60	0.00 36.19	635,000.00 319,821.79	1,687.83 39.56
Walmart Inc Corp Notes	4.000%	04/18/23	04/15/26	928	4.020%	140,000.00	139,938.40	9.36	139,947.76	2,535.56
Caterpillar Finl Serv Corp Notes	4.350%	05/15/23	05/15/26	958	4.370%	540,000.00	539,746.20	32.19	539,778.39	8,874.00
Toyota Motor Credit Corp Notes	4.450%	05/18/23	05/18/26	961	4.470%	410,000.00	409,762.20	29.51	409,791.71	6,740.51
State Street Corp Notes	5.104%	05/18/23	05/18/26	961	5.100%	490,000.00	490,000.00	0.00	490,000.00	9,239.66
Bank of New York Mellon Corp Notes Bristol Myers Squibb Co	5.148% 3.200%	05/24/23 08/14/23	05/22/26 06/15/26	965 989	5.150% 4.850%	975,000.00 340,000.00	975,000.00 325,284.80	0.00 681.79	975,000.00 325,966.59	17,706.98 3,203.56
American Honda Finance Corp Notes	5.250%	07/07/23	07/07/26	1,011	5.290%	270,000.00	269,667.90	26.06	269,693.96	3,307.50
State Street Corp Notes	5.272%	08/03/23	08/03/26	1,038	5.270%	200,000.00	200,000.00	0.00	200,000.00	1,698.76
Bank of America	5.526%	08/18/23	08/18/26	1,053	5.530%	320,000.00	320,000.00	0.00	320,000.00	2,112.16
Wells Fargo Bank NA	5.450%	08/09/23	08/07/26	1,042	5.450%	650,000.00	649,948.00	2.52	649,950.52 \$ 66,701,383.00	5,116.94
	Weighted Av	5 widtuilty	765	-	3.333%	\$ 67,678,535.16	\$ 66,374,767.99	\$ 326,615.01	y 00,701,563.00	380,542.28
	TOTAL ALL FU	JNDS			3.321%	\$ 204,074,056.14	\$ 200,631,356.63	904,648.90	\$ 201,536,005.53	851,935.78
		settled Trades		-			-		(1,006,875.00)	
September 30, 2023		REASURY YIELD			5.55%				\$ 200,529,130.53	
		reasury Bill Ind	ex		5.36%					
		reasury Index reasury Index			5.14% 5.14%					
		reasury Index			4.97%					
		Treasury Index			4.86% 11					
23.xlsx					11					

DUPAGE WATER COMMISSION ELMHURST, ILLINOIS TREASURER'S REPORT STATEMENT OF CASH FLOWS For the Period from May 1, 2023 to September 30, 2023

CASH FLOWS FROM OPERATING ACTIVITIES Cash received from customers Cash payments to suppliers Cash payments to employees Net cash from operating activities	\$ 66,912,300 (64,236,658) (1,567,003) 1,108,639
CASH FLOWS FROM NONCAPITAL FINANCING ACTIVITIES Cash received from sales taxes Cash received/paid from long term loans Cash payments for net pension activity Net cash from noncapital financing activities	17,306 230,024 0 247,330
CASH FLOWS FROM CAPITAL AND RELATED FINANCING ACTIVITIES Interest paid Principal paid Escrow activity Construction and purchase of capital assets Net cash from capital and related financing activities	0 0 2,880,705 (2,649,295) 231,410
CASH FLOWS FROM INVESTING ACTIVITIES Investment income Net cash from investing activities Net Increase (Decrease) in cash and investments	<u>1,181,801</u> 1,181,801 2,769,180
CASH AND INVESTMENTS, MAY 1, 2023 CASH AND INVESTMENTS, SEPTEMBER 30, 2023	227,736,057 \$

September 30, 2023 TREASURER'S REPORT DPWC MONTHLY CASH/OPERATING REPORT

	9/	/30/2023	
	YEAR END TARGETED Reserve or Monthly Cash Amount-Needed	Amount On Hand	Amount Over - (Under) Target
TABLE 1	A	В	C
RESERVE ANALYSIS A .Operating Reserve # of days per current fiscal year management budget B. Capital Reserve	\$ 75,542,631 <i>180</i> \$ 60,500,000	\$	\$ 187,234 \$ 5,621,374
C. Long Term Water Capital Reserve	\$ 24,625,000	\$ 27,021,550	\$ 2,396,550
D. O+M Account (1) E. Current Construction Obligation	\$ 14,341,965 \$ 580,009	\$ 26,625,017 \$ 580,009	\$ 12,283,052 \$ -
F. Customer Construction Escrows (2) TOTAL SUMMARY CASH + RESERVE ANALYSIS	\$ 5,113,934 \$ 180,703,540	\$ 5,113,934 \$ 201,191,750	\$ - \$ 20,488,211

TABLE 2

OTHER CASH	
G. General Fund	Ş 29,313,487
TOTAL TABLE 2-OTHER CASH	\$ 29,313,487
TOTAL MONTH END FUNDS CASH BALANCE-Table1+2	<mark>\$ 230,505,237</mark>

- Note 1: The O&M Account target varies from month to month. The cash balance should be enough to cover the current months operating cash outflows.
- Note 2: Escrow Balances include specific bank accounts and amounts included in the O&M Account until required



MEMORANDUM

To: Paul May, General Manager

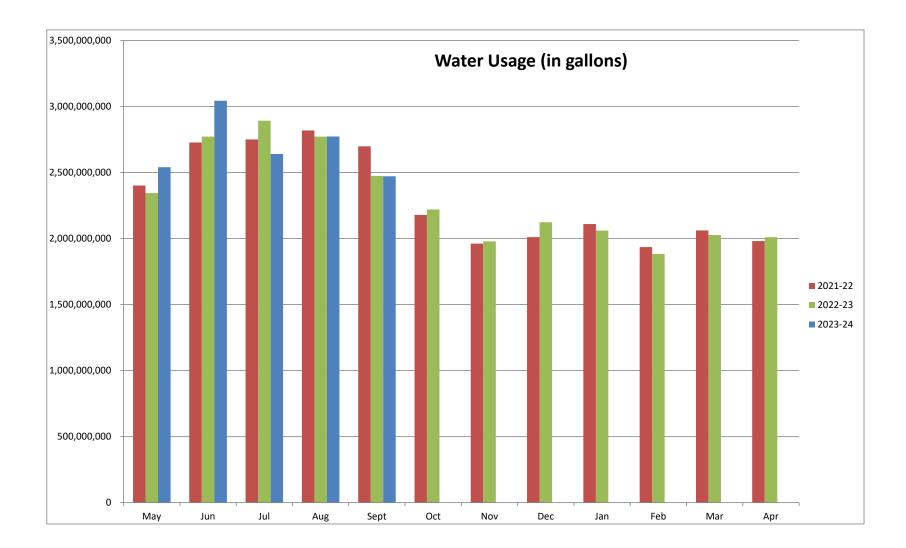
From: Cheryl Peterson, Financial Administrator

Date: 10/10/2023

Subject: Financial Report – September 30, 2023

- Water sales to Commission customers for September 2023 were 8.7 million gallons (0.4%) below September 2022 and decreased by 302.1 million gallons compared to August 2023. Year-to-date water sales are up by 261.6 million gallons or 2.0% compared to the prior fiscal year.
- Water sales to Commission customers for September were 130.7 million gallons (5.7%) higher than the budgeted anticipated/forecasted sales for the month. Year-to-date water sales were 1,060.1 million gallons (8.8%) above the budgeted anticipated/forecasted sales.
- For the month of September, water billings to customers for O&M costs were \$13.0 million and water purchases from the City of Chicago were \$11.2 million. Water billing receivables at the September month end (\$16.4 million) were down compared to the prior month (\$17.7 million) primarily due to lower water sales and timing of receivables.
- For the five months ended September 30, 2023, \$74.0 million of the \$141.2 million revenue budget has been realized. Therefore, 52% of the revenue budget has been accounted for year to date. For the same period, \$70.4 million of the \$148.1 million expenditure budget has been realized, and this accounts for 48% of the expenditure budget.
- Adjusted for seasonality based on a monthly trend, year to date revenues are 110% percent of the current budget and expenses are 102% of the current budget.
- The Operating Reserve, Capital Reserve and Long-Term Water Capital Accounts have reached their respective 2023/2024 fiscal year end minimum targeted levels.
- The O&M and General Account have balances of \$28.2 million and \$29.3 million, respectively.

cc: Chairman and Commissioners



DuPage Water Commission Summary of Specific Account Target and Summary of Net Assets September 30, 2023

venue Bond Ordinance Accounts and	A	count / Reserve			Y	ear-End Specific		
mmission Policy Reserves	Α	ssets Balance (1)	Of	fsetting Liabilities		Account Target		Status
Operations and Maintenance Account (2)	\$	31,738,951.37	\$	19,455,899.87			Р	ositive Net Assets
General Account	\$	29,317,354.32	\$	-			Ρ	ositive Net Assets
Operating Reserve	\$	76,063,864.67			\$	75,542,631.00		Target Met
Capital Reserve	\$	67,081,925.28			\$	61,080,008.63		Target Met
L-T Water Capital Reserve	\$	27,155,077.32			\$	24,625,000.00		Target Met
	\$	231,357,172.96	\$	19,455,899.87	\$	161,247,639.63	\$	50,653,633.46
	Ŧ	231,337,172.30	<u> </u>	19,499,099.07	<u> </u>	101,247,035.05	<u> </u>	
Total Net Assets - All Commission Accounts								
Unrestricted			Ċ	220 128 688 05				

Unrestricted	\$ 230,428,688.05
Invested in Capital Assets, net	\$ 322,671,376.35
Total	\$ 553,100,064.40
	,,

(1) Includes Interest Receivable

(2) Includes Customer Escrow Accounts and Customer Deposit Liability Accounts

WATER COM

DuPage Water Commission

Board Balance Sheet

Account Summary

		-
As	Of	09/30/2023

AL NOL	0	D	Variance
	Current Year Balance	Prior Year Balance	Favorable / (Unfavorable)
Fund: 01 - WATER FUND			•
Assets			
Level1: 10 - CURRENT ASSETS			
110 - CASH	28,969,231.65	36,901,516.17	-7,932,284.5
120 - INVESTMENTS	201,536,005.53	184,158,384.26	17,377,621.2
131 - WATER SALES	16,398,716.31	15,367,624.64	1,031,091.6
132 - INTEREST RECEIVABLE	851,935.78	501,939.98	349,995.8
134 - OTHER RECEIVABLE	-6,039,526.34	-6,144,826.19	105,299.8
135 - LOAN RECEIVABLE - CURRENT	112,527.83	108,453.49	4,074.3
150 - INVENTORY	177,768.00	177,768.00	0.0
155 - PREPAIDS	346,703.33	336,035.03	10,668.3
Total Level1 10 - CURRENT ASSETS:	242,353,362.09	231,406,895.38	10,946,466.71
Level1: 17 - NONCURRENT ASSETS			
170 - FIXED ASSETS	537,029,062.24	535,938,023.50	1,091,038.7
175 - LESS: ACCUMULATED DEPRECIATION	-224,454,582.48	-215,210,488.65	-9,244,093.83
180 - CONSTRUCTION IN PROGRESS	10,096,896.59	2,859,336.74	7,237,559.8
190 - LONG-TERM ASSETS	11,697,240.12	14,629,946.29	-2,932,706.1
Total Level1 17 - NONCURRENT ASSETS:	334,368,616.47	338,216,817.88	-3,848,201.41
Total Assets:	576,721,978.56	569,623,713.26	7,098,265.30
Liability			
Level1: 21 - CURRENT LIABILITIES			
210 - ACCOUNTS PAYABLE	13,054,470.52	10,983,113.57	-2,071,356.9
211 - OTHER CURRENT LIABILITIES	894,775.93	487,343.83	-407,432.10
225 - ACCRUED PAYROLL LIABILITIES	77,221.81	79,689.97	2,468.16
226 - ACCRUED VACATION	315,497.19	278,207.25	-37,289.94
250 - CONTRACT RETENTION	580,008.63	34,544.83	-545,463.8
251 - CUSTOMER DEPOSITS	5,113,934.42	130,542.50	-4,983,391.92
270 - DEFERRED REVENUE	2,499,550.66	4,293,151.48	1,793,600.8
Total Level1 21 - CURRENT LIABILITIES:	22,535,459.16	16,286,593.43	-6,248,865.73
Level1: 25 - NONCURRENT LIABILITIES			
297 - POST EMPLOYMENT BENEFITS LIABILITIES	1,086,455.00	3,769,823.00	2,683,368.0
Total Level1 25 - NONCURRENT LIABILITIES:	1,086,455.00	3,769,823.00	2,683,368.00
Total Liability:	23,621,914.16	20,056,416.43	-3,565,497.73
Equity			
Level1: 30 - EQUITY			
300 - EQUITY	549,497,155.95	546,719,532.78	2,777,623.17
Total Level1 30 - EQUITY:	549,497,155.95	546,719,532.78	2,777,623.17
Total Beginning Equity:	549,497,155.95	546,719,532.78	2,777,623.1
Total Revenue	74,004,568.11	68,409,442.37	5,595,125.74
Total Expense	70,401,659.66	65,561,678.32	-4,839,981.3
Revenues Over/(Under) Expenses	3,602,908.45	2,847,764.05	755,144.40
Total Equity and Current Surplus (Deficit):	553,100,064.40	549,567,296.83	3,532,767.57
Takal Liabilities Function and Compare County (Co. Cold)	576 721 978 54	569 622 712 26	7 008 265 20
Total Liabilities, Equity and Current Surplus (Deficit):	576,721,978.56	569,623,713.26	7,098,265.30



		September 2023-2024 Budget	September 2023-2024 Activity	2023-2024 Seasonal YT	2023-2024 YTD Activity	Seasonal Percent Used	2023-2024 Total Budget	Total Percent Used
01 - WATER FUND			/					
Revenue								
510 - WATER SERVICE								
							% of	Year Completed: 42%
01-511100	O&M PAYMENTS- GOVERNMENTAL	-11,974,015.00	-12,701,249.33	-63,490,126.02	-69,236,549.69	109%	-132,602,602.44	52%
01-511200	O&M PAYMENTS- PRIVATE	-294,442.85	-271,715.29	-1,561,231.86	-1,507,529.10	97%	-3,260,718.23	46%
01-513100	SUBSEQUENT CUSTOMER - GO	-189,606.24	-189,606.24	-948,031.20	-948,031.20	100%	-2,275,274.88	42%
01-513200	SUBSEQUENT CUSTOMER - PRIVAT	-173,572.50	-173,572.50	-867,862.50	-867,862.50	100%	-2,082,870.00	42%
01-514100	EMERGENCY WATER SERVICE- GOV	-1,175.85	0.00	-5,879.25	-21,452.20	365%	-21,775.00	99%
510 - WATER SERVICE	Fotals:	-12,632,812.44	-13,336,143.36	-66,873,130.83	-72,581,424.69	109%	-140,243,240.55	52%
520 - TAXES								
							% of	Year Completed: 42%
01-530010	SALES TAXES - WATER REVENUE	0.00	-6,282.86	0.00	-17,305.92	0%	0.00	0%
520 - TAXES Totals:	-	0.00	-6,282.86	0.00	-17,305.92	0%	0.00	0%
540 - OTHER INCOME								
							% of	Year Completed: 42%
01-581000	INVESTMENT INCOME	-66,640.00	-212,094.69	-333,200.00	-1,348,930.53	405%	-800,000.00	169%
01-582000	INTEREST INCOME	-15,776.02	0.00	-78,880.10	-47,631.99	60%	-189,388.00	25%
01-590000	OTHER INCOME	0.00	0.00	0.00	-9,274.98	0%	0.00	0%
540 - OTHER INCOME 1	otals:	-82,416.02	-212,094.69	-412,080.10	-1,405,837.50	341%	-989,388.00	142%
Revenue Totals:	-	-12,715,228.46	-13,554,520.91	-67,285,210.93	-74,004,568.11	110%	-141,232,628.55	52%

For Fiscal: 2023-2024 Period Ending: 9/30/2023

		September 2023-2024 Budget	September 2023-2024 Activity	2023-2024 Seasonal YT	2023-2024 YTD Activity	Seasonal Percent Used	2023-2024 Total Budget	Total Percent Used
Expense 610 - PERSONNEL SI	ERVICES	Budect	Activity	Scusonal Tr		USCU.	Total Dudect	
							% of `	Year Completed: 429
1-60-611100	ADMIN SALARIES	155,649.28	132,525.55	799,543.68	652,762.92	82%	1 000 400 00	33%
1-60-611200	OPERATIONS SALARIES	-	-	911,360.00			1,990,400.00	36%
		176,220.00	173,112.17 -254.60	, ,	790,804.49	87% 23%	2,225,000.00	
1-60-611300	SUMMER INTERNS ADMIN OVERTIME	0.00		34,560.00	8,097.40		36,000.00	22%
1-60-611600		616.67	0.00	3,083.31	434.11	14%	7,400.00	6%
1-60-611700	OPERATIONS OVERTIME	26,499.75	19,123.74	133,967.24	106,663.75	80%	333,750.00	329
1-60-612100	PENSION	23,302.29	6,241.87	116,511.45	31,530.24	27%	279,627.50	119
1-60-612200	MEDICAL/LIFE BENEFITS	66,694.40	57,266.96	335,433.60	275,871.64	82%	980,800.00	289
1-60-612300	FEDERAL PAYROLL TAXES	27,825.34	22,607.76	143,553.45	111,973.56	78%	351,330.08	329
1-60-612800	STATE UNEMPLOYMENT	1,148.33	109.13	5,741.65	270.40	5%	13,780.00	2%
1-60-613100	TRAVEL	950.00	780.00	4,750.00	3,587.00	76%	11,400.00	319
1-60-613200	TRAINING	6,437.50	5,453.00	32,187.50	15,385.34	48%	77,250.00	20%
1-60-613301	CONFERENCES	5,775.00	2,316.97	28,875.00	4,535.97	16%	69,300.00	79
1-60-613302	TUITION REIMBURSEMENT	1,666.66	0.00	8,333.30	2,432.00	29%	20,000.00	129
1 00 010002			1 COF 20	10 005 00	10,259.04	97%	25,500.00	40%
1-60-619100	OTHER PERSONNEL COSTS	2,125.00	1,605.20	10,625.00				
	ERVICES Totals:	2,125.00 494,910.22	420,887.75	10,625.00	2,014,607.86	78%	6,421,537.58 % of	
1-60-619100 610 - PERSONNEL SE 620 - CONTRACT SE	ERVICES Totals:	494,910.22	420,887.75	2,568,525.18	2,014,607.86	78%	% of `	Year Completed: 42
1-60-619100 610 - PERSONNEL SE 620 - CONTRACT SE 1-60-621000	ERVICES Totals: RVICES WATER CONSERVATION PROGRAM	494,910.22 916.66	420,887.75	2,568,525.18	2,014,607.86	78%	% of 11,000.00	Year Completed: 42
1-60-619100 610 - PERSONNEL SE 620 - CONTRACT SE 1-60-621000 1-60-623300	ERVICES Totals: RVICES WATER CONSERVATION PROGRAM TRUST SERVICES & BANK CHARGE	494,910.22 916.66 11,500.00	420,887.75 0.00 12,269.41	2,568,525.18 4,583.30 57,500.00	2,014,607.86 516.43 59,326.47	78% 11% 103%	% of 11,000.00 138,000.00	Year Completed: 42 59 439
1-60-619100 610 - PERSONNEL SE 620 - CONTRACT SE 1-60-621000 1-60-623300 1-60-625100	ERVICES Totals: RVICES WATER CONSERVATION PROGRAM TRUST SERVICES & BANK CHARGE LEGAL SERVICES- GENERAL	494,910.22 916.66 11,500.00 8,333.33	420,887.75 0.00 12,269.41 4,927.88	2,568,525.18 4,583.30 57,500.00 41,666.65	2,014,607.86 516.43 59,326.47 25,743.29	78% 11% 103% 62%	% of 11,000.00 138,000.00 100,000.00	Year Completed: 42 59 439 269
1-60-619100 610 - PERSONNEL SE 620 - CONTRACT SE 1-60-621000 1-60-623300 1-60-625100 1-60-625300	ERVICES Totals: RVICES WATER CONSERVATION PROGRAM TRUST SERVICES & BANK CHARGE LEGAL SERVICES- GENERAL LEGAL SERVICES- SPECIAL	494,910.22 916.66 11,500.00 8,333.33 12,500.00	420,887.75 0.00 12,269.41 4,927.88 14,321.53	2,568,525.18 4,583.30 57,500.00 41,666.65 62,500.00	2,014,607.86 516.43 59,326.47 25,743.29 46,208.28	78% 11% 103% 62% 74%	% of 11,000.00 138,000.00 100,000.00 150,000.00	Year Completed: 42 59 439 269 319
1-60-619100 610 - PERSONNEL SE 620 - CONTRACT SE 1-60-621000 1-60-623300 1-60-625100 1-60-625300 1-60-625800	ERVICES Totals: RVICES WATER CONSERVATION PROGRAM TRUST SERVICES & BANK CHARGE LEGAL SERVICES- GENERAL LEGAL SERVICES- SPECIAL LEGAL NOTICES	494,910.22 916.66 11,500.00 8,333.33 12,500.00 2,708.33	420,887.75 0.00 12,269.41 4,927.88 14,321.53 0.00	2,568,525.18 4,583.30 57,500.00 41,666.65 62,500.00 13,541.65	2,014,607.86 516.43 59,326.47 25,743.29 46,208.28 0.00	78% 11% 103% 62% 74% 0%	% of 11,000.00 138,000.00 100,000.00 150,000.00 32,500.00	Year Completed: 42 59 439 269 319 09
1-60-619100 610 - PERSONNEL SE 620 - CONTRACT SE 1-60-621000 1-60-623300 1-60-625100 1-60-625300 1-60-625800 1-60-625800	ERVICES Totals: RVICES WATER CONSERVATION PROGRAM TRUST SERVICES & BANK CHARGE LEGAL SERVICES- GENERAL LEGAL SERVICES- SPECIAL LEGAL NOTICES AUDIT SERVICES	494,910.22 916.66 11,500.00 8,333.33 12,500.00 2,708.33 0.00	420,887.75 0.00 12,269.41 4,927.88 14,321.53 0.00 11,400.00	2,568,525.18 4,583.30 57,500.00 41,666.65 62,500.00 13,541.65 33,000.00	2,014,607.86 516.43 59,326.47 25,743.29 46,208.28 0.00 31,400.00	78% 11% 103% 62% 74% 0% 95%	% of 11,000.00 138,000.00 100,000.00 150,000.00 32,500.00 33,000.00	319 Year Completed: 42 59 439 269 319 09 959
1-60-619100 610 - PERSONNEL SE 620 - CONTRACT SE 1-60-621000 1-60-623300 1-60-625100 1-60-625300 1-60-625800 1-60-625800 1-60-628000	ERVICES Totals: RVICES WATER CONSERVATION PROGRAM TRUST SERVICES & BANK CHARGE LEGAL SERVICES- GENERAL LEGAL SERVICES- SPECIAL LEGAL NOTICES AUDIT SERVICES CONSULTING SERVICES	494,910.22 916.66 11,500.00 8,333.33 12,500.00 2,708.33 0.00 31,500.00	420,887.75 0.00 12,269.41 4,927.88 14,321.53 0.00 11,400.00 25,830.51	2,568,525.18 4,583.30 57,500.00 41,666.65 62,500.00 13,541.65 33,000.00 157,500.00	2,014,607.86 516.43 59,326.47 25,743.29 46,208.28 0.00 31,400.00 94,167.58	78% 11% 103% 62% 74% 0% 95% 60%	% of 11,000.00 138,000.00 100,000.00 150,000.00 32,500.00 33,000.00 378,000.00	Year Completed: 42 59 439 269 319 09 959 259
I-60-619100 610 - PERSONNEL SE 620 - CONTRACT SEI I-60-621000 I-60-623300 I-60-625100 I-60-625300 I-60-625800 I-60-625800 I-60-628000 I-60-628000 I-60-629000	ERVICES Totals: RVICES WATER CONSERVATION PROGRAM TRUST SERVICES & BANK CHARGE LEGAL SERVICES- GENERAL LEGAL SERVICES- SPECIAL LEGAL NOTICES AUDIT SERVICES CONSULTING SERVICES CONTRACTUAL SERVICES	494,910.22 916.66 11,500.00 8,333.33 12,500.00 2,708.33 0.00 31,500.00 75,091.66	420,887.75 0.00 12,269.41 4,927.88 14,321.53 0.00 11,400.00 25,830.51 32,437.85	2,568,525.18 4,583.30 57,500.00 41,666.65 62,500.00 13,541.65 33,000.00 157,500.00 375,458.30	2,014,607.86 516.43 59,326.47 25,743.29 46,208.28 0.00 31,400.00 94,167.58 214,635.51	78% 11% 103% 62% 74% 0% 95% 60% 57%	% of 11,000.00 138,000.00 100,000.00 150,000.00 32,500.00 33,000.00 378,000.00 901,100.00	Year Completed: 42 5' 43' 26' 31' 0' 95' 25' 24'
I-60-619100 610 - PERSONNEL SE 620 - CONTRACT SE I-60-621000 I-60-623300 I-60-625100 I-60-625300 I-60-625800 I-60-625800 I-60-628000	ERVICES Totals: RVICES WATER CONSERVATION PROGRAM TRUST SERVICES & BANK CHARGE LEGAL SERVICES- GENERAL LEGAL SERVICES- SPECIAL LEGAL NOTICES AUDIT SERVICES CONSULTING SERVICES CONTRACTUAL SERVICES	494,910.22 916.66 11,500.00 8,333.33 12,500.00 2,708.33 0.00 31,500.00	420,887.75 0.00 12,269.41 4,927.88 14,321.53 0.00 11,400.00 25,830.51	2,568,525.18 4,583.30 57,500.00 41,666.65 62,500.00 13,541.65 33,000.00 157,500.00	2,014,607.86 516.43 59,326.47 25,743.29 46,208.28 0.00 31,400.00 94,167.58	78% 11% 103% 62% 74% 0% 95% 60%	% of 11,000.00 138,000.00 100,000.00 150,000.00 32,500.00 33,000.00 378,000.00	Year Completed: 42 59 439 269 319 959 259 259 249
1-60-619100 610 - PERSONNEL SE 620 - CONTRACT SE 1-60-621000 1-60-623300 1-60-625100 1-60-625300 1-60-625800 1-60-625800 1-60-628000 1-60-628000 1-60-629000	ERVICES Totals: RVICES WATER CONSERVATION PROGRAM TRUST SERVICES & BANK CHARGE LEGAL SERVICES- GENERAL LEGAL SERVICES- SPECIAL LEGAL NOTICES AUDIT SERVICES CONSULTING SERVICES CONTRACTUAL SERVICES	494,910.22 916.66 11,500.00 8,333.33 12,500.00 2,708.33 0.00 31,500.00 75,091.66	420,887.75 0.00 12,269.41 4,927.88 14,321.53 0.00 11,400.00 25,830.51 32,437.85	2,568,525.18 4,583.30 57,500.00 41,666.65 62,500.00 13,541.65 33,000.00 157,500.00 375,458.30	2,014,607.86 516.43 59,326.47 25,743.29 46,208.28 0.00 31,400.00 94,167.58 214,635.51	78% 11% 103% 62% 74% 0% 95% 60% 57%	% of 11,000.00 138,000.00 100,000.00 150,000.00 32,500.00 33,000.00 378,000.00 901,100.00	Year Completed: 42 59 439 269 319 09 959 259 249
I-60-619100 610 - PERSONNEL SE 620 - CONTRACT SE I-60-621000 I-60-623300 I-60-625100 I-60-625300 I-60-625800 I-60-628000 I-60-628000 I-60-629000 620 - CONTRACT SE	ERVICES Totals: RVICES WATER CONSERVATION PROGRAM TRUST SERVICES & BANK CHARGE LEGAL SERVICES- GENERAL LEGAL SERVICES- SPECIAL LEGAL NOTICES AUDIT SERVICES CONSULTING SERVICES CONTRACTUAL SERVICES	494,910.22 916.66 11,500.00 8,333.33 12,500.00 2,708.33 0.00 31,500.00 75,091.66	420,887.75 0.00 12,269.41 4,927.88 14,321.53 0.00 11,400.00 25,830.51 32,437.85	2,568,525.18 4,583.30 57,500.00 41,666.65 62,500.00 13,541.65 33,000.00 157,500.00 375,458.30	2,014,607.86 516.43 59,326.47 25,743.29 46,208.28 0.00 31,400.00 94,167.58 214,635.51	78% 11% 103% 62% 74% 0% 95% 60% 57%	% of 11,000.00 138,000.00 100,000.00 150,000.00 32,500.00 33,000.00 378,000.00 901,100.00 1,743,600.00	Year Completed: 42 55 435 265 315 09 955 255 245 275
I-60-619100 610 - PERSONNEL SE 620 - CONTRACT SE I-60-621000 I-60-623300 I-60-625100 I-60-625300 I-60-625800 I-60-628000 I-60-628000 I-60-629000 620 - CONTRACT SE	ERVICES Totals: RVICES WATER CONSERVATION PROGRAM TRUST SERVICES & BANK CHARGE LEGAL SERVICES- GENERAL LEGAL SERVICES- SPECIAL LEGAL NOTICES AUDIT SERVICES CONSULTING SERVICES CONTRACTUAL SERVICES	494,910.22 916.66 11,500.00 8,333.33 12,500.00 2,708.33 0.00 31,500.00 75,091.66	420,887.75 0.00 12,269.41 4,927.88 14,321.53 0.00 11,400.00 25,830.51 32,437.85	2,568,525.18 4,583.30 57,500.00 41,666.65 62,500.00 13,541.65 33,000.00 157,500.00 375,458.30	2,014,607.86 516.43 59,326.47 25,743.29 46,208.28 0.00 31,400.00 94,167.58 214,635.51	78% 11% 103% 62% 74% 0% 95% 60% 57%	% of 11,000.00 138,000.00 100,000.00 150,000.00 32,500.00 33,000.00 378,000.00 901,100.00 1,743,600.00	Year Completed: 42 43: 26: 31: 09 95: 25: 24: 27: Year Completed: 42
1-60-619100 610 - PERSONNEL SE 620 - CONTRACT SE 1-60-621000 1-60-623300 1-60-625100 1-60-625300 1-60-625800 1-60-628000 1-60-628000 620 - CONTRACT SEF 640 - INSURANCE	ERVICES Totals: RVICES WATER CONSERVATION PROGRAM TRUST SERVICES & BANK CHARGE LEGAL SERVICES- GENERAL LEGAL SERVICES- SPECIAL LEGAL NOTICES AUDIT SERVICES CONSULTING SERVICES CONTRACTUAL SERVICES RVICES Totals:	494,910.22 916.66 11,500.00 8,333.33 12,500.00 2,708.33 0.00 31,500.00 75,091.66 142,549.98	420,887.75 0.00 12,269.41 4,927.88 14,321.53 0.00 11,400.00 25,830.51 32,437.85 101,187.18	2,568,525.18 4,583.30 57,500.00 41,666.65 62,500.00 13,541.65 33,000.00 157,500.00 375,458.30 745,749.90	2,014,607.86 516.43 59,326.47 25,743.29 46,208.28 0.00 31,400.00 94,167.58 214,635.51 471,997.56	78% 11% 103% 62% 74% 0% 95% 60% 57% 63%	% of 11,000.00 138,000.00 100,000.00 150,000.00 32,500.00 33,000.00 378,000.00 901,100.00 1,743,600.00 % of	Year Completed: 42 55 435 265 315 05 255 245 245 275 Year Completed: 42 245
1-60-619100 610 - PERSONNEL SE 620 - CONTRACT SE 1-60-621000 1-60-623300 1-60-625100 1-60-625300 1-60-625800 1-60-628000 1-60-629000 620 - CONTRACT SEF 640 - INSURANCE 1-60-641100	ERVICES Totals: RVICES WATER CONSERVATION PROGRAM TRUST SERVICES & BANK CHARGE LEGAL SERVICES- GENERAL LEGAL SERVICES- SPECIAL LEGAL NOTICES AUDIT SERVICES CONSULTING SERVICES CONTRACTUAL SERVICES RVICES Totals: GENERAL LIABILITY INSURANCE	494,910.22 916.66 11,500.00 8,333.33 12,500.00 2,708.33 0.00 31,500.00 75,091.66 142,549.98	420,887.75 0.00 12,269.41 4,927.88 14,321.53 0.00 11,400.00 25,830.51 32,437.85 101,187.18 7,107.14	2,568,525.18 4,583.30 57,500.00 41,666.65 62,500.00 13,541.65 33,000.00 157,500.00 375,458.30 745,749.90 68,333.30	2,014,607.86 516.43 59,326.47 25,743.29 46,208.28 0.00 31,400.00 94,167.58 214,635.51 471,997.56	78% 11% 103% 62% 74% 0% 95% 60% 57% 63%	% of 11,000.00 138,000.00 100,000.00 150,000.00 32,500.00 33,000.00 378,000.00 901,100.00 1,743,600.00 % of 164,000.00	Year Completed: 42 55 433 266 319 955 259 249 279 Year Completed: 42 249 339
1-60-619100 610 - PERSONNEL SE 620 - CONTRACT SER 1-60-621000 1-60-623300 1-60-625100 1-60-625300 1-60-625800 1-60-628000 620 - CONTRACT SER 640 - INSURANCE 1-60-641100 1-60-641200	ERVICES Totals: RVICES WATER CONSERVATION PROGRAM TRUST SERVICES & BANK CHARGE LEGAL SERVICES- GENERAL LEGAL SERVICES- SPECIAL LEGAL NOTICES AUDIT SERVICES CONSULTING SERVICES CONTRACTUAL SERVICES RVICES Totals: GENERAL LIABILITY INSURANCE PUBLIC OFFICIAL LIABILITY	494,910.22 916.66 11,500.00 8,333.33 12,500.00 2,708.33 0.00 31,500.00 75,091.66 142,549.98 13,666.66 2,025.00	420,887.75 0.00 12,269.41 4,927.88 14,321.53 0.00 11,400.00 25,830.51 32,437.85 101,187.18 7,107.14 1,588.16	2,568,525.18 4,583.30 57,500.00 41,666.65 62,500.00 13,541.65 33,000.00 157,500.00 375,458.30 745,749.90 68,333.30 10,125.00	2,014,607.86 516.43 59,326.47 25,743.29 46,208.28 0.00 31,400.00 94,167.58 214,635.51 471,997.56 39,745.46 7,940.82	78% 11% 103% 62% 74% 0% 95% 60% 57% 63% 58% 78%	% of 11,000.00 138,000.00 100,000.00 150,000.00 32,500.00 33,000.00 378,000.00 901,100.00 1,743,600.00 % of 164,000.00 24,300.00	Year Completed: 42 59 439 269 319 959 259 249 279 Year Completed: 42 249 339 369
1-60-619100 610 - PERSONNEL SE 620 - CONTRACT SER 1-60-621000 1-60-623300 1-60-625100 1-60-625300 1-60-625800 1-60-628000 620 - CONTRACT SER 640 - INSURANCE 1-60-641100 1-60-641200 1-60-641500	ERVICES Totals: RVICES WATER CONSERVATION PROGRAM TRUST SERVICES & BANK CHARGE LEGAL SERVICES- GENERAL LEGAL SERVICES- SPECIAL LEGAL NOTICES AUDIT SERVICES CONSULTING SERVICES CONTRACTUAL SERVICES RVICES Totals: GENERAL LIABILITY INSURANCE PUBLIC OFFICIAL LIABILITY WORKER'S COMPENSATION	494,910.22 916.66 11,500.00 8,333.33 12,500.00 2,708.33 0.00 31,500.00 75,091.66 142,549.98 13,666.66 2,025.00 12,083.33	420,887.75 0.00 12,269.41 4,927.88 14,321.53 0.00 11,400.00 25,830.51 32,437.85 101,187.18 7,107.14 1,588.16 10,301.00	2,568,525.18 4,583.30 57,500.00 41,666.65 62,500.00 13,541.65 33,000.00 157,500.00 375,458.30 745,749.90 68,333.30 10,125.00 60,416.65	2,014,607.86 516.43 59,326.47 25,743.29 46,208.28 0.00 31,400.00 94,167.58 214,635.51 471,997.56 39,745.46 7,940.82 51,505.00	78% 11% 103% 62% 74% 0% 95% 60% 57% 63% 53% 58% 78% 85%	% of 11,000.00 138,000.00 100,000.00 150,000.00 32,500.00 33,000.00 378,000.00 901,100.00 1,743,600.00 % of 164,000.00 24,300.00 145,000.00	Year Completed: 42 5 43 26 31 0 95 25 24 27 Year Completed: 42 24 33 36 30
1-60-619100 610 - PERSONNEL SE 620 - CONTRACT SER 1-60-621000 1-60-623300 1-60-625100 1-60-625300 1-60-625800 1-60-628000 1-60-628000 620 - CONTRACT SER 640 - INSURANCE 1-60-641100 1-60-641200 1-60-641500 1-60-641600	ERVICES Totals: RVICES WATER CONSERVATION PROGRAM TRUST SERVICES & BANK CHARGE LEGAL SERVICES- GENERAL LEGAL SERVICES- SPECIAL LEGAL NOTICES AUDIT SERVICES CONSULTING SERVICES CONTRACTUAL SERVICES RVICES Totals: GENERAL LIABILITY INSURANCE PUBLIC OFFICIAL LIABILITY WORKER'S COMPENSATION EXCESS LIABILITY COVERAGE	494,910.22 916.66 11,500.00 8,333.33 12,500.00 2,708.33 0.00 31,500.00 75,091.66 142,549.98 13,666.66 2,025.00 12,083.33 5,833.33	420,887.75 0.00 12,269.41 4,927.88 14,321.53 0.00 11,400.00 25,830.51 32,437.85 101,187.18 7,107.14 1,588.16 10,301.00 4,179.91	2,568,525.18 4,583.30 57,500.00 41,666.65 62,500.00 13,541.65 33,000.00 157,500.00 375,458.30 745,749.90 68,333.30 10,125.00 60,416.65 29,166.65	2,014,607.86 516.43 59,326.47 25,743.29 46,208.28 0.00 31,400.00 94,167.58 214,635.51 471,997.56 39,745.46 7,940.82 51,505.00 20,899.55	78% 11% 103% 62% 74% 0% 95% 60% 57% 63% 58% 78% 85% 72%	% of 11,000.00 138,000.00 100,000.00 150,000.00 32,500.00 33,000.00 378,000.00 901,100.00 1,743,600.00 % of 164,000.00 24,300.00 145,000.00 70,000.00	Year Completed: 42 5' 43' 26' 31' 0' 95' 25' 24' 27' Year Completed: 42 24' 33' 36' 30' 36' 30' 36'
1-60-619100 610 - PERSONNEL SE 620 - CONTRACT SER 1-60-621000 1-60-623300 1-60-625300 1-60-625300 1-60-625800 1-60-628000 620 - CONTRACT SER 640 - INSURANCE 1-60-641100 1-60-641200 1-60-641500 1-60-642100	ERVICES Totals: WATER CONSERVATION PROGRAM TRUST SERVICES & BANK CHARGE LEGAL SERVICES- GENERAL LEGAL SERVICES- SPECIAL LEGAL NOTICES AUDIT SERVICES CONSULTING SERVICES CONTRACTUAL SERVICES CONTRACTUAL SERVICES TOTALS: GENERAL LIABILITY INSURANCE PUBLIC OFFICIAL LIABILITY WORKER'S COMPENSATION EXCESS LIABILITY COVERAGE PROPERTY INSURANCE	494,910.22 916.66 11,500.00 8,333.33 12,500.00 2,708.33 0.00 31,500.00 75,091.66 142,549.98 13,666.66 2,025.00 12,083.33 5,833.33 37,916.66	420,887.75 0.00 12,269.41 4,927.88 14,321.53 0.00 11,400.00 25,830.51 32,437.85 101,187.18 7,107.14 1,588.16 10,301.00 4,179.91 33,191.66	2,568,525.18 4,583.30 57,500.00 41,666.65 62,500.00 13,541.65 33,000.00 157,500.00 375,458.30 745,749.90 68,333.30 10,125.00 60,416.65 29,166.65 189,583.30	2,014,607.86 516.43 59,326.47 25,743.29 46,208.28 0.00 31,400.00 94,167.58 214,635.51 471,997.56 39,745.46 7,940.82 51,505.00 20,899.55 165,958.30	78% 11% 103% 62% 74% 0% 95% 60% 57% 63% 58% 78% 85% 72% 88%	% of 11,000.00 138,000.00 100,000.00 150,000.00 32,500.00 33,000.00 901,100.00 1,743,600.00 % of 164,000.00 24,300.00 145,000.00 70,000.00	Year Completed: 42 59 439 269 319 09 959

For Fiscal: 2023-2024 Period Ending: 9/30/2023

		September	September					
		2023-2024	2023-2024	2023-2024	2023-2024	Seasonal Percent	2023-2024	Total Percent Used
		Budget	Activity	Seasonal YT	YTD Activity	Used	Total Budget	
650 - OPERATIONA	AL SUPPORT SRVS							
							% of	Year Completed: 42%
							70 01	
01-60-651200	GENERATOR DIESEL FUEL	9,375.00	0.00	46,875.00	18,132.65	39%	112,500.00	16%
01-60-651300	NATURAL GAS	2,748.90	288.71	13,744.50	1,542.56	11%	33,000.00	5%
01-60-651401	TELEPHONE	6,388.33	4,212.82	31,941.65	19,125.62	60%	76,660.00	25%
01-60-651403	RADIOS	2,189.12	0.00	10,945.60	18,270.00	167%	26,280.00	70%
01-60-651404	REPAIRS & EQUIPMENT	250.00	0.00	1,250.00	0.00	0%	3,000.00	0%
01-60-652100	OFFICE SUPPLIES	2,351.66	1,117.10	11,758.30	7,335.31	62%	28,220.00	26%
01-60-652200	BOOKS & PUBLICATIONS	670.83	0.00	3,354.15	4,575.87	136%	8,050.00	57%
01-60-653100	PRINTING- GENERAL	1,258.33	700.80	6,291.65	902.80	14%	15,100.00	6%
01-60-653200	POSTAGE & DELIVERY	533.33	1,710.10	2,666.65	2,154.16	81%	6,400.00	34%
01-60-654000	PROFESSIONAL DUES	1,618.75	61.35	8,093.75	7,232.35	89%	19,425.00	37%
01-60-655000	REPAIRS & MAINT- OFFICE EQUI	634.74	400.65	3,173.70	2,451.16	77%	7,620.00	32%
01-60-656000	REPAIRS & MAINT- BLDGS & GRN	24,083.33	13,191.76	120,416.65	67,948.85	56%	289,000.00	24%
01-60-658000	COMPUTER SOFTWARE	3,348.66	0.00	16,743.30	0.00	0%	40,200.00	0%
01-60-659000	COMPUTER/SOFTWARE MAINTENAI	14,966.66	42,202.15	74,833.30	56,955.85	76%	179,600.00	32%
01-60-659100	OTHER ADMINISTRATIVE EXPENSE	1,124.55	5,207.40	5,622.75	10,119.83	180%	13,500.00	75%
650 - OPERATIONA	AL SUPPORT SRVS Totals:	71,542.19	69,092.84	357,710.95	216,747.01	61%	858,555.00	25%

Contouchor

Comboundson

660 - WATER OPERATION

107% 51% 01-60-661101 WATER BILLING 10,653,328.69 11,219,083.05 56,487,417.26 60,582,908.08 117,977,061.98 01-60-661102 ELECTRICITY 180,600.00 237,975.29 957,600.00 868,961.50 91% 2,000,000.00 43% 01-60-661103 **OPERATIONS & MAINTENANCE** 65,000.00 29,901.86 325,000.00 188,922.71 58% 780,000.00 24% 20,833.33 0.00 104,166.65 0.00 0% 250,000.00 0% 01-60-661104 MAJOR MAINTENANCE 01-60-661201 PUMP STATION 248,325.00 223,887.63 1,316,700.00 1,177,013.03 89% 2,750,000.00 43% 15,892.80 1,008.43 84,268.80 45,800.33 54% 176,000.00 26% 01-60-661202 METER STATION, ROV, TANK SITE 01-60-661300 WATER CHEMICALS 4,825.00 5,328.00 24,125.00 19,259.50 80% 57,900.00 33% 01-60-661400 WATER TESTING 8,478.66 1,727.35 42,393.30 8,991.32 21% 101,744.00 9% 01-60-662100 PUMPING SERVICES 44,525.00 16,237.23 222,625.00 83,657.98 38% 534,300.00 16% 01-60-662300 **METER TESTING & REPAIRS** 3,375.00 0.00 16,875.00 3,172.94 19% 40,500.00 8% 19,958.30 14,450.99 72% 30% 01-60-662400 SCADA / INSTRUMENTATION 3,991.66 6,614.95 47,900.00 01-60-662500 EQUIPMENT RENTAL 500.00 150.00 2,500.00 150.00 6% 6,000.00 3% 01-60-662600 UNIFORMS 1,833.33 1,215.44 9,166.65 3,435.62 37% 22,000.00 16% 01-60-662700 SAFETY 14,918.33 2,799.43 74,591.65 25,466.64 34% 179,020.00 14% 01-60-663100 PIPELINE REPAIRS 112,500.00 208.30 562,500.00 195,907.88 35% 1,350,000.00 15% 01-60-663200 **COR TESTING & MITIGATION** 28,750.00 58.52 143,750.00 90,550.38 63% 345,000.00 26% **REMOTE FACILITIES MAINTENANCE** 33,216.66 7,863.87 166,083.30 42,827.83 26% 398,600.00 11% 01-60-663300 01-60-663400 PLAN REVIEW- PIPELINE CONFLI 976.06 22,074.50 8,877.49 40% 53,000.00 17% 4,414.90 01-60-663700 PIPELINE SUPPLIES 8,666.66 5,935.19 43,333.30 50,548.08 117% 104,000.00 49% 01-60-664000 MACHINERY & EQUIP- NON CAP 828.45 8,812.50 828.45 9% 21,150.00 4% 1,762.50

% of Year Completed: 42%

For Fiscal: 2023-2024 Period Ending: 9/30/2023

Total Percent Used	2023-2024 Total Budget	Seasonal Percent	2023-2024 YTD Activity	2023-2024	September 2023-2024 Activity	September 2023-2024 Budget		
25%	39,500.00	Used 60%	9,871.28	Seasonal YT 16,458.31	943.88	3,291.67	REPAIRS & MAINT- VEHICLES	01-60-664100
30%	45,000.00	73%	13,651.75	18,750.00	2,231.39	3,750.00	FUEL- VEHICLES	01-60-664200
0%	3,300.00	0%	0.00	1,375.00	0.00	275.00	LICENSES- VEHICLES	01-60-664300
50%	127,281,975.98	105%	63,435,253.78	60,670,524.52	11,764,974.32	11,463,054.19		660 - WATER OPER
							ID RIGHTS	680 - LAND & LAN
ear Completed: 42%	% of \							
0%	1,000.00	0%	0.00	416.65	0.00	83.33	LEASES	01-60-681000
48%	6,200.00	116%	2,995.00	2,583.30	0.00	516.66	PERMITS & FEES	01-60-682000
42%	7,200.00	100%	2,995.00	2,999.95	0.00	599.99	D RIGHTS Totals:	680 - LAND & LAN
							UIP / DEPREC	685 - CAPITAL EQU
ear Completed: 42%	% of Y							
25%	82,500.00	61%	20,880.45	34,375.00	1,199.05	6,875.00	COMPUTERS	01-60-685100
0%	29,000.00	0%	0.00	29,000.00	0.00	0.00	OFFICE FURNITURE & EQUIPMT	01-60-685200
32%	176,000.00	32%	56,490.35	176,000.00	0.00	0.00	MACHINERY & EQUIPMENT	01-60-685600
28%	-205,000.00	28%	-56,490.35	-205,000.00	0.00	0.00	CAPITALIZED EQUIP	01-60-685800
43%	196,000.00	43%	83,644.28	196,000.00	2,144.02	0.00	VEHICLES	01-60-686000
43%	-196,000.00	43%	-83,644.28	-196,000.00	-2,144.02	0.00	CAPITALIZED VEHICLE PURCHASES	01-60-686800
39%	5,100,000.00	94%	2,002,958.37	2,125,000.00	400,591.67	425,000.00	DEPRECIATION- TRANS MAINS	01-60-692000
36%	3,400,000.00	86%	1,219,171.43	1,416,666.65	246,331.12	283,333.33	DEPRECIATION- BUILDINGS	01-60-693000
33%	1,840,000.00	79%	605,584.52	766,666.65	121,722.17	153,333.33	DEPRECIATION-PUMPING EQUIPME	01-60-694000
19%	190,000.00	45%	35,635.69	79,166.65	7,127.15	15,833.33	DEPRECIATION- OFFICE FURN &	01-60-695200
29%	182,000.00	69%	52,440.73	75,833.30	11,303.17	15,166.66	DEPRECIATION- VEHICLES	01-60-696000
36%	10,794,500.00	88%	3,936,671.19	4,497,708.25	788,274.33	899,541.65	JIP / DEPREC Totals:	685 - CAPITAL EQU
							ION IN PROGRESS	710 - CONSTRUCT
ear Completed: 42%	% of Y							
20%	950,000.00	20%	188,595.52	950,000.00	0.00	0.00	DPS BUILDINGS REHAB & MAINT	01-60-722200
0%	500,000.00	0%	0.00	500,000.00	0.00	0.00	DPS VALVE REPLACEMENT	01-60-722202
13%	4,800,000.00	13%	621,707.78	4,800,000.00	534,146.56	0.00	GENERATION BUILDING REHAB & M	01-60-722300
0%	0.00	0%	17,271.70	0.00	0.00	0.00	BUILDING AUTOMATION SYSTEM	01-60-722500
8%	750,000.00	8%	57,305.45	750,000.00	29,008.28	0.00	CATHODIC PROTECTION	01-60-751200
1%	500,000.00	1%	5,751.39	500,000.00	4,325.00	0.00	VALVE REHAB & REPLACEMENT	01-60-771000
10%	500,000.00	10%	48,470.88	500,000.00	-51,884.80	0.00	CONDITION ASSESSMENT	01-60-771200
22%	6,800,000.00	22%	1,462,439.93	6,800,000.00	5,675.92	0.00	REPLACEMENT OF SCADA SYSTEM	01-60-771700
0%	0.00	0%	9,525.00	0.00	0.00	0.00	REPLACEMENT OF CHILLERS	01-60-772300
10%	1,000,000.00	10%	98,093.48	1,000,000.00	98,093.48	0.00	ALTERNATIVE WATER SOURCE	01-60-772500
16%	-15,800,000.00	16%	-2,509,161.13	-15,800,000.00	-619,364.44	0.00	CAPITALIZED FIXED ASSETS	01-60-798000
0%	0.00	0%	0.00	0.00	0.00	0.00	ION IN PROGRESS Totals:	710 - CONSTRUCT

		September 2023-2024 Budget	September 2023-2024 Activity	2023-2024 Seasonal YT	2023-2024 YTD Activity	Seasonal Percent Used	2023-2024 Total Budget	Total Percent Used
850 - ESCROW FUI	NDED CONSTRUCTION							
							% of	Year Completed: 42%
01-80-850001	METERING STATION	0.00	0.00	1,000,000.00	0.00	0%	1,000,000.00	0%
01-80-852001	AQUA ILLINOIS	0.00	0.00	2,000,000.00	0.00	0%	2,000,000.00	0%
01-80-852010	MONTGOMERY/OSWEGO/YORKVILL	0.00	647,764.17	1,200,000.00	1,349,294.33	112%	1,200,000.00	112%
01-80-899000	CONTRIBUTED/CAPITALIZED FIXED A	0.00	-647,764.17	-4,200,000.00	-1,349,294.33	32%	-4,200,000.00	32%
850 - ESCROW FUN	DED CONSTRUCTION Totals:	0.00	0.00	0.00	0.00	0%	0.00	0%
Expense Totals:	-	13,154,556.53	13,221,197.84	69,255,010.30	70,401,659.66	102%	148,095,668.56	48%
01 - WATER FUND Tota	als:	439,328.07	-333,323.07	1,969,799.37	-3,602,908.45	-183%	6,863,040.01	-52%



Resolution #: Click or tap here to enter text. Account: 01-60-626000

Approvals: Author / Manager / Finance / Admin CAP – CAP PDM

REQUEST FOR BOARD ACTION

Date: 10/9/2023

Description: Authorization for the General Manager to engage in a two year agreement with Sikich LLC for audit services at the DuPage Water Commission

Agenda Section: Finance Committee

Originating Department: Finance

This request would authorize the General Manager to engage in a two (2) year (with an additional 1 year option) agreement with Sikich LLC for Audit Services at the DuPage Water Commission for a not to exceed amount of \$33,000 per year. The third option year is agreed upon as being negotiable.

The increase in fees is cumulatively less than 5% for the two-year extension. Sikich has maintained fees at a level that remains below the fee structure paid by the Commission prior to 2015. In addition, the current fee structure is still below or just equal to bids received from competitors in 2014.

The Commission staff has found Sikich's personnel and work to be professional, efficient, and thorough. The Commission has been very satisfied with the services from Sikich.

Recommended Motion:

To authorize the General Manager to engage in a two (2) year agreement with Sikich LLC for audit services at the DuPage Water Commission



Resolution #: N/A Account: 01-60-641100 01-60-641600 01-60-642100 01-60-642200

Approvals: Author / Manager / Finance / Admin

CAP - CAP PDM

REQUEST FOR BOARD ACTION

Date:10/10/2023Description:Property and Liability InsuranceAgenda Section:Finance CommitteeOriginating Department:Finance

To purchase property and liability insurance as outlined in a letter of recommendation to be received from AJ Gallagher Risk Management Services, Inc.

Recommended Motion:

Purchase Property and Liability Insurance total premium not to exceed \$625,000 based upon initial discussions with AJ Gallagher Risk Management Services, Inc. The anticipated increase is due to the following:

- Property Insurance A 7.5% increase to the overall premium is due to losses related to natural disasters causing higher deductibles and higher rates nationally. The industry has seen a huge increase in unnamed convective storms which includes tornadoes, derechos, wind, hail and even lightning especially in the Midwest region. In addition, a 5% increase in asset values due to higher costs related to asset replacements driven by inflation and material supply chain issues is included.
- General and Umbrella Liability coverage Higher Payroll costs are the result of programing the correct numbers which will over a three-year period resolve a previous coverage error made by a former underwriter.
- Excess Liability In order to remain with the current limit of \$12 million, this coverage will need to be shared by two insurance carriers. The current carrier has cut capacity and no longer insures at the desired level.



Resolution #: N/A Account: 01-60-641500

Approvals: Author / Manager / Finance / Admin CAP – CAP PDM

REQUEST FOR BOARD ACTION

Date: 10/10/2023

Description:Workers' Compensation and Employer's Liability InsuranceAgenda Section:Finance CommitteeOriginating Department:Finance

To purchase workers' compensation and employer's liability insurance with Illinois Public Risk Fund in the proposal to be received from AJ Gallagher Risk Management Services, Inc.

Recommended Motion:

Purchase Workers' Compensation and Employer's Liability Insurance (total premium of approximately \$127,000 as proposed by Illinois Public Risk Fund and outlined by AJ Gallagher Risk Management Services, Inc.)



October 10, 2023

Ms. Cheryl Peterson DuPage Water Commission 600 East Butterfield Road Elmhurst IL 60126

Re: January 1, 2024 - January 1, 2025 Workers Compensation Renewal

Dear Cheryl,

The purpose of this letter is to provide the renewal quotation for the workers compensation program with the Illinois Public Risk Fund (IPRF).

The attached quotation summarizes the coverage and estimated renewal premium. The renewal premium is \$126,934, which is an increase of 2.69%. The premium includes a 5.33% increase in payroll over last year and a change in the experience mod from 1.07 to 1.02.

We recommend you approve the renewal.

Please contact us if you have any questions.

Thank you,

Rich Stokluska Area Senior Executive Vice President



MEMORANDUM

To: Paul May – General Manager

From: Chris Bostick – Manager of Water Operations RCB

Mike Weed – Operations & Instrumentation Supervisor Dariusz Panaszek – Pipeline & Remote Facilities Supervisor Jessica Haney – Project Engineer Denis Cuvalo – SCADA and Information Technology Supervisor

Date: 10/12/2023

Subject: Status of Operations and Construction

Operations Overview

The Commission's sales for the month of September 2023 were a total of 2.42 billion gallons. This represents an average daily demand of 80.5 million gallons per day (MGD), which is lower than the September 2022 average day demand of 80.9 MGD. The maximum day demand was 103.3 MGD recorded on September 4, 2023, which is higher than the September 2022 maximum day demand of 93.7 MGD. The minimum day flow was 69.5 MGD.

The Commission's recorded total precipitation for the month of September 2023 was 3.36 inches compared to 2.20 inches for September 2022. The level of Lake Michigan for September 2023 is 579.53 (Feet International Great Lakes Datum (IGLD) 1985) compared to 579.76 (Feet IGLD 1985) for September 2022.

Operations & Instrumentation Maintenance and Construction Overview

The DuPage Pump Station's High Lift Pump (HLP) and Motor rehabilitation program includes inspecting, cleaning, and repairing one pump and motor assembly annually. HLP #9 and Motor #9 were removed and sent to Midwest Service Center for cleaning and performing electromechanical checks and provision of a status report including documentation of necessary repairs. The cleaning and repair services are complete, delivery of the motor occurred on April 6th; reinstallation and assembly of both pump and motor are in process.

The Annual Customer Meter Testing Program is 20% complete.

Alternate Water Source

in April 2023, the Board of Commissioners received a report and presentation from the engineering firm Carollo Inc., for various source water alternatives. The "expanded" technical memorandum (TM8 including the North Suburban Municipal Joint Water Agency (NSMJAWA) and the Northwest Water Commission (NWC)) is being peer reviewed by Burns and McDonnell Engineers regarding the constructability, scheduling and cost estimating elements of TM8. Raftelis Financial Consultants have performed a peer review of TM8 regarding the financial elements including conceptual financing plans. All parties will be present to provide a presentation to the Board at the October 19, 2023 Commission meeting.

Pipeline & Remote Facilities Maintenance Overview

Pipeline Staff continue Meter Station drainage improvements, Air Release Structure inspections, Meter Station inspections and performing maintenance work.

Engineering & Capital Improvement Program Overview

The DPPS Emergency Generation System Modifications (Contract PSD-10/22) project is ongoing. The contractor has finished installing the steel deck for the building addition. They will begin to install roofing and louvers and perform demolition of the east wall of the existing building in the upcoming month.

CAT Power Systems are scheduled for October 23rd to commence the upgrade of the Emergency Generation System Controls package as approved under a cooperative purchasing agreement through Omnia Partners. Greeley and Hansen will provide Technical Observation and Project Management services to document the upgrade on behalf of the Commission.

DeLasCasas CP, LLC. has commenced feasibility testing for a cathodic protection galvanic anode system to service a portion of the West Transmission Main and also working on a design for a cathodic protection galvanic anode system to service the Inner Belt Transmission Main.

WaterLink Communities (Montgomery/Oswego/Yorkville)

Phase I engineering continues rapid progress with data gathering, site surveying, topographical surveying and determining ownership and control of parcels along all potential alternative pipe routes. Staff and the LAN and Associates engineering team continue to actively engage stakeholders and affected state, county municipal and other private agencies along the potential routes. The Engineer's monthly status report is included within the Board packet.

| **2** of 3 |

SCADA & Information Technology Overview

The SCADA Replacement Project (Contract PSD-9/21) is ongoing. The SCADA system programming continues to be developed and is on schedule with Concentric Integration's control system acceptance testing and installation plans. The SCADA system graphics and screen development is also making significant progress with a majority of the Lexington and DuPage Pump Station screens nearing final completion. Workshops are continuing in preparation for upcoming tasks such as the Access Control upgrade, the DPPS UPS installation, the campus fiber backbone replacement, and most importantly the DWC campus control panel replacement. The project is progressing under budget and on schedule.

October 2023 Commission Agenda Items:

None

Attachments

- 1. DuPage Laboratory Bench Sheets for September 2023
- 2. Water Sales Analysis 01-May-2020 to 30-September-2023
- 3. DuPage Water Commission Chart Sales vs. Historical Average
- 4. DuPage Water Commission Chart Sales vs. Allocation
- 5. WaterLink status report

| **3** of 3 |

DU PAGE WATER COMMISSION			
WATER SALES ANALYSIS	01-May-92	то	30-Sep-23
	PER DAY AV	ERAGE	78,148,975

MONTH	SALES TO CUSTOMERS (GALLONS)	PURCHASES FROM CHICAGO (GALLONS)	GALLONS BILLED %	BILLINGS TO CUSTOMERS	BILLINGS FROM CHICAGO	DOCUMENTED COMMISSION WATER USE (2)	DOCUMENTED COMMISSION WATER USE %	TOTAL ACCOUNTED FOR %	DWC OPER. & MAINT. RATE (3)	CHGO RATE
May-20	2,084,924,000	2,141,838,951	97.34%	\$10,362,072.28	\$8,513,809.83	376,100	0.02%	97.36%	\$4.97	\$3.975
Jun-20	2,522,634,000	2,596,146,493	97.17%	\$12,537,490.98	\$10,571,508.52	731,078	0.03%	97.20%	\$4.97	\$4.072
Jul-20	2,782,507,000	2,872,440,835	96.87%	\$13,829,059.79	\$11,696,579.08	647,000	0.02%	96.89%	\$4.97	\$4.072
Aug-20	3,078,522,000	3,180,137,701	96.80%	\$15,300,254.34	\$12,949,520.72	3,694,350	0.12%	96.92%	\$4.97	\$4.072
Sep-20	2,427,570,000	2,510,646,051	96.69%	\$12,065,022.90	\$10,223,350.72	1,148,848	0.05%	96.74%	\$4.97	\$4.072
Oct-20	2,143,671,000	2,203,255,879	97.30%	\$10,654,044.87	\$8,971,657.94	748,000	0.03%	97.33%	\$4.97	\$4.072
Nov-20	1,897,985,000	1,957,960,123	96.94%	\$9,432,985.45	\$7,972,813.62	200,026	0.01%	96.95%	\$4.97	\$4.072
Dec-20	1,955,711,000	2,027,160,874	96.48%	\$9,719,883.67	\$8,254,599.08	348,955	0.02%	96.49%	\$4.97	\$4.072
Jan-21	1,988,344,000	2,040,857,402	97.43%	\$9,882,069.68	\$8,310,371.34	205,828	0.01%	97.44%	\$4.97	\$4.072
Feb-21	1,915,366,000	1,971,858,620	97.14%	\$9,519,369.02	\$8,029,408.30	290,224	0.01%	97.15%	\$4.97	\$4.072
Mar-21	1,986,888,000	2,055,661,022	96.65%	\$9,874,833.36	\$8,370,651.68	512,237	0.02%	96.68%	\$4.97	\$4.072
Apr-21	1,959,759,000	2,010,756,459	97.46%	\$9,740,002.23	\$8,187,800.30	1,013,926	0.05%	97.51%	\$4.97	\$4.072
May-21	2,331,364,000	2,401,447,849	97.08%	\$11,586,879.08	\$9,778,695.64	1,625,835	0.07%	97.15%	\$4.97	\$4.072
Jun-21	2,646,312,000	2,727,518,236	97.02%	\$13,152,170.64	\$11,226,465.06	872,815	0.03%	97.05%	\$4.97	\$4.116
Jul-21	2,661,520,000	2,750,318,994	96.77%	\$13,227,754.40	\$11,320,312.98	772,815	0.03%	96.80%	\$4.97	\$4.116
Aug-21	2,736,795,000	2,818,422,046	97.10%	\$13,601,871.15	\$11,600,625.14	458,555	0.02%	97.12%	\$4.97	\$4.116
Sep-21	2,616,212,000	2,698,022,374	96.97%	\$13,002,573.64	\$11,105,060.09	1,237,080	0.05%	97.01%	\$4.97	\$4.116
Oct-21	2,128,141,000	2,179,013,387	97.67%	\$10,576,860.77	\$8,968,819.10	396,147	0.02%	97.68%	\$4.97	\$4.116
Nov-21	1,896,311,000	1,961,815,221	96.66%	\$9,424,665.67	\$8,074,831.45	462,613	0.02%	96.68%	\$4.97	\$4.116
Dec-21	1,950,793,000	2,010,917,641	97.01%	\$9,695,441.21	\$8,276,937.01	382,031	0.02%	97.03%	\$4.97	\$4.116
Jan-22	2,046,043,000	2,110,214,643	96.96%	\$10,168,833.71	\$8,685,674.26	621,078	0.03%	96.99%	\$4.97	\$4.116
Feb-22	1,879,376,000	1,935,513,559	97.10%	\$9,340,498.72	\$7,966,573.81	247,750	0.01%	97.11%	\$4.97	\$4.116
Mar-22	1,990,472,000	2,061,912,643	96.54%	\$9,892,645.84	\$8,486,832.44	459,838	0.02%	96.56%	\$4.97	\$4.116
Apr-22	1,935,992,000	1,981,414,298	97.71%	\$9,621,880.24	\$8,155,501.25	285,652	0.01%	97.72%	\$4.97	\$4.116
May-22	2,276,513,000	2,344,221,635	97.11%	\$11,792,337.34	\$9,648,816.25	5,698,667	0.24%	97.35%	\$5.18	\$4.116
Jun-22	2,682,480,000	2,772,533,130	96.75%	\$13,895,246.40	\$11,982,888.19	690,925	0.02%	96.78%	\$5.18	\$4.322
Jul-22	2,804,661,000	2,892,532,635	96.96%	\$14,528,143.98	\$12,501,526.05	883,858	0.03%	96.99%	\$5.18	\$4.322
Aug-22	2,688,224,000	2,772,533,130	96.96%	\$13,925,000.32	\$11,982,888.19	906,806	0.03%	96.99%	\$5.18	\$4.322
Sep-22	2,415,535,000	2,474,643,822	97.61%	\$12,512,471.30	\$10,695,410.60	1,021,063	0.04%	97.65%	\$5.18	\$4.322
Oct-22	2,153,410,000	2,220,050,683	97.00%	\$11,154,663.80	\$9,595,059.05	2,891,786	0.13%	97.13%	\$5.18	\$4.322
Nov-22	1,919,552,000	1,979,550,491	96.97%	\$9,943,279.36	\$8,555,617.22	1,008,092	0.05%	97.02%	\$5.18	\$4.322
Dec-22	2,071,113,000	2,123,449,660	97.54%	\$10,728,365.34	\$9,177,549.43	552,389	0.03%	97.56%	\$5.18	\$4.322
Jan-23	2,014,750,000	2,060,255,805	97.79%	\$10,436,405.00	\$8,904,425.59	337,423	0.02%	97.81%	\$5.18	\$4.322
Feb-23	1,835,597,000	1,883,158,917	97.47%	\$9,508,392.46	\$8,139,012.84	529,206	0.03%	97.50%	\$5.18	\$4.322
Mar-23	1,971,974,000	2,026,257,691	97.32%	\$10,214,825.32	\$8,757,453.41	306,690	0.02%	97.34%	\$5.18	\$4.322
Apr-23	1,962,197,000	2,010,451,747	97.60%	\$10,164,180.46	\$8,689,172.45	349,596	0.02%	97.62%	\$5.18	\$4.322
May-23	2,474,377,000	2,540,440,833	97.40%	\$13,336,892.03	\$10,979,785.28	684,441	0.03%	97.43%	\$5.39	\$4.322
Jun-23	2,971,436,000	3,043,540,086	97.63%	\$16,016,040.04	\$13,814,628.45	678,930	0.02%	97.65%	\$5.39	\$4.539
Jul-23	2,567,425,000	2,639,887,376	97.26%	\$13,838,420.75	\$11,982,448.80	1,047,600	0.04%	97.29%	\$5.39	\$4.539
Aug-23	2,708,945,000	2,773,069,509	97.69%	\$14,601,213.55	\$12,586,962.50	832,992	0.03%	97.72%	\$5.39	\$4.539
Sep-23	2,406,858,000	2,471,708,096	97.38%	\$12,972,964.62	\$11,219,083.05	753,904	0.03%	97.41%	\$5.39	\$4.539
TOTALS (1)	896,759,488,798	922,630,521,890	97.20%	\$2,213,156,371.26	\$1,956,014,645.30	865,570,007	0.09%	97.29%	\$2.47	\$2.120

(1) - SINCE MAY 1, 1992
(2) - REPRESENTS DU PAGE PUMP STATION, METER TESTING AND CONSTRUCTION PROJECT USAGE
(3) - DOES NOT INCLUDE FIXED COST PAYMENTS

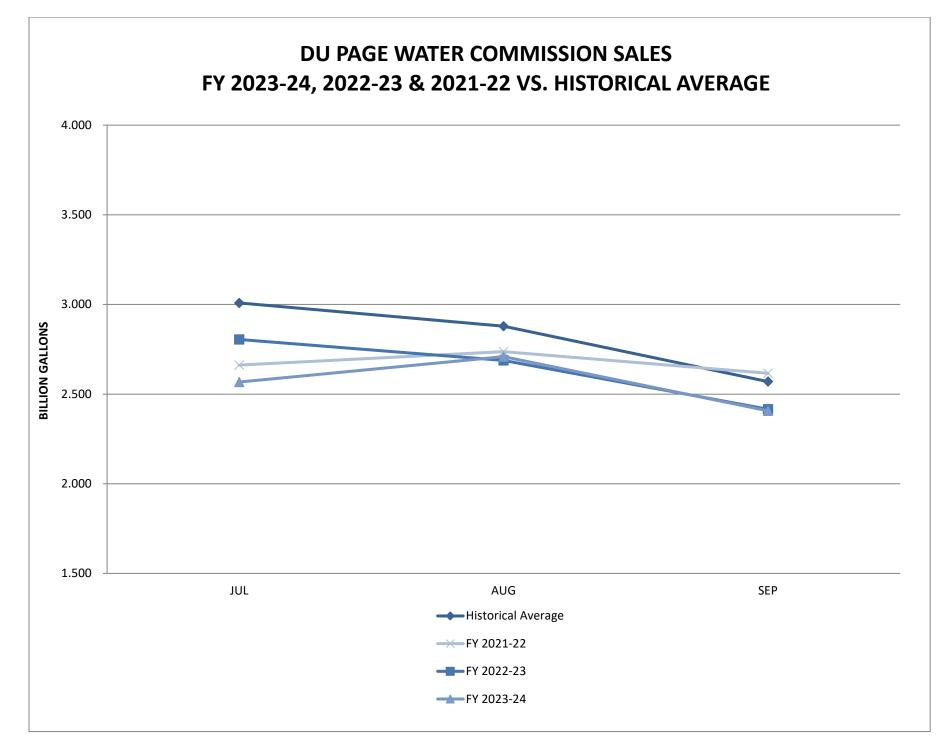
YTD							
Sep-22	12,867,413,000	13,256,464,352	97.07%	66,653,199	56,811,529	\$5.18	\$4.286
Sep-23	13,129,041,000	13,468,645,900	97.48%	70,765,531	60,582,908	\$5.39	\$4.498
	261,628,000	212,181,548		\$4,112,332	\$3,771,379		
	2.0%	1.6%		6.2%	6.6%		
Month							
Sep-22	2,415,535,000	2,474,643,822	97.61%	12,512,471	10,695,411	\$5.18	\$4.322
Sep-23	2,406,858,000	2,471,708,096	97.38%	12,972,965	11,219,083	\$5.39	\$4.539
	(8,677,000)	(2,935,726)		\$460,493	\$523,672		
	-0.4%	-0.1%		3.7%	4.9%		
Sept>Aug	(302,087,000)	(301,361,413)		(1,628,249)	(1,367,879)		

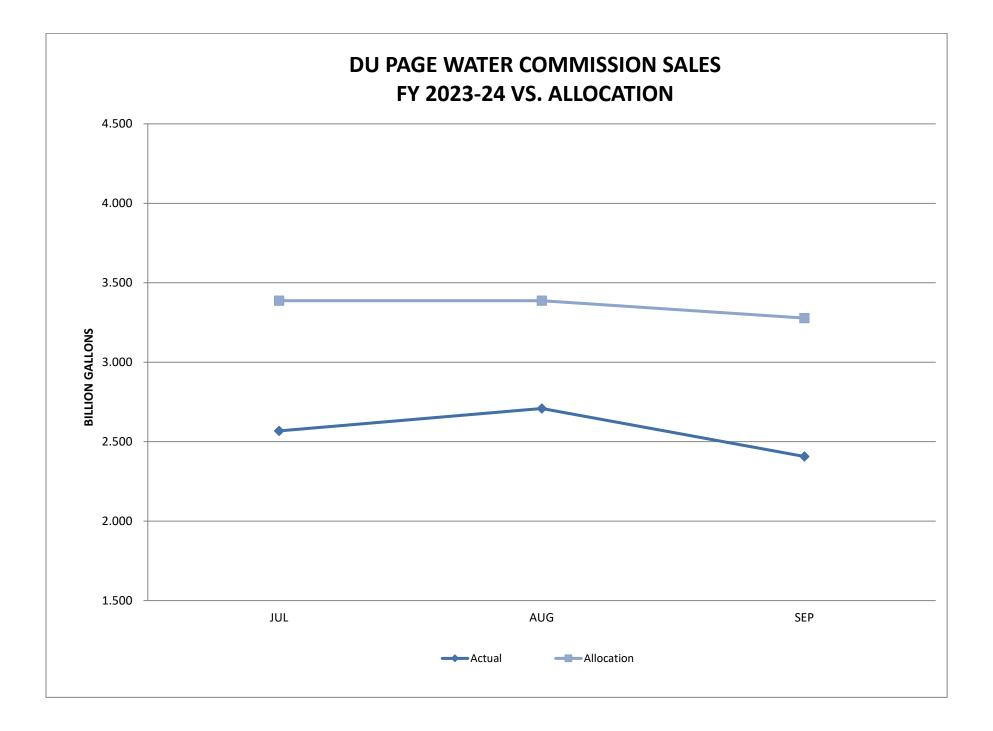
DUPAGE WATER COMMISSION PWS FACILITY ID# - IL435400 MONTHLY OPERATIONS REPORT DUPAGE WATER COMMISSION LABORATORY BENCH SHEET RESULTS SEPTEMBER 2023

	INT.	AM	SL	Sſ	AM	AM	SL	SL	SL	AM	AM	SL	S	AM	AM	AM	SL	Sſ	AM	AM	SL	SL	SL	₽ 2	ð	SL	SL	КD	КD	Q	RC				
	P.A.C. (LBS/MG)	0	0	0	0	0	0	0	0	0	0	0	0	0	0	0	0	0	0	0	0	0	0	0	0	0	0	0	0	0	0		0 (00	
	0-P04 (mg/L)	0.68	0.72	0.66	0.69	0.71	0.68	0.68	0.71	0.69	0.67	0.74	0.67	0.69	0.69	0.70	0.68	0.67	0.69	0.67	0.67	0.70	0.68	0.69	0.66	0.68	0.70	0.72	0.72	0.68	0.70		0.69	0.74 0.66	
ARGE	Fluoride (mg/L)	6.0	0.9	0.9	0.9	0.0	0.9	0.9	0.9	0.9	0.9	0.8	0.0	1.0	0.9	1.0	0.9	0.9	0.9	1.0	1.0	1.0	0.9	1.0	1.1	1.0	1.0	1.1	0.9	0.9	0.9		0.9	1.1 0.8	
DUPAGE P.S. DISCHARGE	Hq	7.4	7.4	7.5	7.4	7.4	7.4	7.5	7.5	7.5	7.5	7.5	7.5	7.6	7.5	7.5	7.5	7.5	7.5	7.6	7.5	7.5	7.5	7.7	7.7	7.6	7.5	7.5	7.7		7.8		7.5	7.8 7.4	
JPAGE P.	TEMP (°F)	11	71	71	72	72	71	71	71	71	71	71	70	20	70	70	70	69	70	69	70	71	71	69	69	70	70	69	69	69	69		20	72 69	
ם	TURBIDITY (ntu)	0.14	0.13	0.14	0.12	0.12	0.13	0.11	0.11	0.12	0.11	0.12	0.12	0.12	0.12	0.11	0.12	0.13	0.12	0.13	0.13	0.12	0.13	0.11	0.23	0.14	0.13	0.15	0.13	0.15	0.15		0.13	0.23 0.11	
	FREE CI2 (mg/L)	1.18	1.21	1.22	1.24	1.20	1.19	1.23	1.17	1.14	1.21	1.17	1.24	1.29	1.26	1.20	1.24	1.17	1.20	1.23	1.24	1.26	1.32	1.06	1.05	1.22	1.32	1.15	1.12	1.13	1.15		1.20	1.32 1.05	
SUPPLY	O-PO4 (mg/L)	0.71	0.69	0.67	0.70	0.72	0.66	0.70	0.63	0.68	0.70	0.76	0.71	0.72	0.71	0.73	0.70	0.69	0.70	0.64	0.66	0.68	0.70	0.70	0.67	0.69	0.65	0.71	0.69	0.65	0.63		0.69	0.76 0.63	
TON P.S.	TURBIDITY (ntu)	0.13	0.13	0.16	0.14	0.13	0.14	0.11	0.11	0.10	0.12	0.13	0.14	0.11	0.10	0.12	0.11	0.14	0.13	0.11	0.13	0.13	0.12	0.10	0.13	0.13	0.15	0.13	0.13	0.11	0.11		0.12	0.16 0.10	
LEXING	FREE CI2 (mg/L)	1.23	1.37	1.21	1.23	1.25	1.41	1.23	1.38	1.34	1.36	1.06	1.24	1.31	1.32	1.29	1.31	1.28	1.30	1.32	1.34	1.16	1.16	1.29	1.34	1.36	1.36	1.25	1.30	1.29	1.23		1.28	1.41 1.06	
	DATE	-	2	r	4	5	9	7	ω	თ	10	11	12	13	14	15	16	17	18	19	20	21	22	23	24	25	26	27	28	29	30	31	AVG.	MAX. MIN.	

6 Ò, Mike Weed, Operations Supervisor Illinois ROINC # 186860234

23 Date







LAN PROJECT #: 128-10031-000

PROJECT: DuPage Water Commission WaterLink Extension

REPORT DATE: October 9, 2023

MEETING DATE: October 19, 2023

I. Progress through October 06, 2023

- A. Field data collection and Surveying remains ongoing.
 - 1. Total of 41 initial JULIE tickets comprising 300+ individual utility requests were submitted in June. Thus far, approximately 90% responses received; 22 second requests submitted in late July for those utilities that didn't respond within 30 days of initial request.
 - 2. Survey monumentation, survey control, cadastral line development completed at 40 of 40 initial locations. No further field work is being conducted at this time related to these items.
 - Detailed site topographic survey completed at 12 key intersections (See attached Survey Progress Exhibit).
 - a) Additional topographic survey at the ComEd crossing of Fox River has been collected in the field and currently being processed and drafted.
 - 4. Soil borings completed at 11 locations to date, with 17 more scheduled in coming weeks as ComEd access and IDOT permit approvals are secured. Borings at 75th Street and Book Road will be drilled next, once DuPage County DOT permit is issued.
 - a) Robinson survey crews have collected 'as drilled' locations and elevation data to place on applicable plan/profile sheets.
 - b) Geotechnical boring logs on initial borings have been generated and supplied to Design Team for review.
 - Total of 59 title commitment requests received for ComEd routes. Required for ComEd review of preliminary plan and profile drawings. Easement information has been added to drawings for purposes of refining pipeline alignments.
- B. Data collection (as-builts, GIS, design drawings) in progress.
 - 1. Requesting additional depth information from Fox Metro and other private utility companies within ComEd property for preparation of plan and profile sheets.



Lockwood, Andrews & Newnam, Inc.







MONTHLY STATUS REPORT

- C. Evaluation of route alternatives in progress, three routes under consideration consist of the "Extended ComEd" Route and two Non-ComEd Routes "Montgomery Road" and "95th Street" (See attached route maps).
 - 1. Route Analysis Matrix is complete.
 - 2. Route analysis matrix has been built into GIS to develop a tool to demonstrate the level of difficulty of installation in half mile segments across all routes. Additionally, the best location for the pipeline within the roadway ROW is being evaluated.
 - 3. Confirmation of received as-built data and route analysis being performed simultaneously.
 - 4. Team is communicating with the various oil and gas pipeline companies to determine their locations within the ComEd properties.
 - 5. Preliminary plan/profile drawings for entire ComEd routes in progress. Drawings include utility info received to date. Design Team to develop preliminary pipeline alignment and submit alignment drawings to ComEd as part of their standard review process.
- D. Ongoing Coordination with ComEd.
 - 1. DWC signed site access permission letter, executed and sent by ComEd on 9/14/23 to allow site access for completion of ESA and wetlands delineation. Team has performed onsite visits to aid in routing study and preparation of P&P sheets.
 - 2. Coordination is ongoing with ComEd and the Team is responsive to ComEd requests.
 - 3. Preliminary plan and profile drawings to be submitted to ComEd by 10/27/23 which will initiate ComEd Engineering Department review. Review will determine feasibility of utilizing ComEd property for the proposed pipeline alignment.
 - a) Drawings to be also submitted to DWC for review and coordination w/ ComEd.
 - 4. Team working to understand requirements for geotechnical work. Geotechnical work not allowed on property until ComEd's environmental due diligence process is completed. ESA Phase 1 must be submitted first.
- E. Team met with Wheatland and Naperville Township. Minor improvements (i.e. ditch improvements) are requested along Book Road at the time of construction.
- F. Hydraulics workshop was held on 9/7/2023.
 - 1. Outcomes included:
 - a) For forecasted demand use 2050 IDNR allocations x 1.7 (as recently revised) for existing customers and confirm that self-reported average day and maximum day demands for the WaterLink communities aligns with their approved or pending IDNR allocations (Oswego and Yorkville confirmed).



Lockwood, Andrews & Newnam, Inc.







MONTHLY STATUS REPORT

- b) The new WaterLink Extension piping was modeled with a friction factor (C) of 120. This is a reasonable value for new piping, but confirmation is needed to assure it is the correct value to use for the piping as it ages. The Team is to review C factors for piping in the Naperville area and consider using to update the model.
- c) The Yorkville #1 service connection has the lowest pressure of all the connection locations and is at risk of pressures below the allowable 20 psi. This low-pressure situation is primarily a supply point elevation issue instead of a head loss issue. To improve the pressure and HGL for Yorkville #1, the Team looked at adding an inline pump station and additional storage at various locations. A booster station was determined to be the better option.
- d) The final ownership of the pipeline south to Yorkville #1 will be considered further. It may be best for the pipeline on Minkler Road to be owned and operated by Yorkville.
- e) Further evaluation will be performed of additional pumps added to DWC Elmhurst pump station in the hydraulic model and the impacts to the system.
- f) DWC is planning to add a 30 MGD pump in their CIP at their main pumping station in Elmhurst.
- g) DWC to consider further whether a 54-inch pipe should be installed all the way to Orchard Road in the ComEd extended ROW.
- h) The Project Team is further evaluating chlorine residuals in the WaterLink extension.

II. Scope Changes (to date)

- A. Extended ComEd route alternate to be included in route evaluation.
 - 1. Additional geotechnical investigation for ComEd extended route across Fox River.
 - 2. Additional survey for ComEd extended route across the Fox River.
 - 3. Titles and plats for all parcels in Extended ComEd Corridor.
- B. Hydraulics workshop added in place of 75th and Book Road connection workshop.

III. Financials

- A. Total Phase I Contract: \$4,263,649.00 (plus in-progress field services authorized for ComEd Extended Route)
- B. Fee Expended through September 29, 2023:
 - 1. Total: \$1,627,166 (38.2%)
 - a) Basic Services: \$705,377 (30.5%)
 - b) Additional Services: \$921,789 (47.3%)





MONTHLY STATUS REPORT

IV. Completed Workshops, Meetings and Visits

- A. Hydraulics Workshop September 7, 2023.
- B. Wheatland Township September 20, 2023.
- C. Naperville Township September 27, 2023.

V. Upcoming Tasks & Meetings

- A. Further coordination with ComEd.
- B. Completion of ESA Phase 1 and Wetlands Delineation Reports.
- C. Completion of geotechnical and CCDD analyses.
- D. Preparation of preliminary plan and profile drawings for ComEd alignments October 27, 2023.
- E. Route scoring and evaluation matrix review meeting w/ DWC October 30, 2023
- F. Route alternatives and Fox River crossing workshops.
- G. Identification of appropriate locations for SUE and potholing investigations.
- H. Development of hydraulic and pipeline design criteria technical memos.



Lockwood, Andrews & Newnam, Inc.





One Oakbrook Terrace, Suite 300 · Oakbrook Terrace, IL 60181 · Phone: 630.426.0106 · www.lan-inc.com

Cash Flow/Invoicing Forecast - Phase I Services DuPage Water Commission WaterLink Extension October 2023

		ivity through ne 30, 2023	Activity through July 31, 2023		Activity through ptember 01, 2023		Activity through otember 29, 2023	P	Planned		Planned	Planned		Planned
Description	J	uly 2023	August 2023	Se	ptember 2023	c	October 2023	Nove	mber 2023	Dec	cember 2023	January 2024	Feb	ruary 2024
Basic Services	\$	95,813	\$ 144,374	\$	251,845	\$	197,193	\$	602,132	\$	501,652	\$ 320,213	\$	200,472
Additional Services	\$	67,127	\$ 360,443	\$	403,110	\$	89,662	\$	325,999	\$	397,879	\$ 305,734	\$	-
MONTHLY TOTALS	\$	162,940	\$ 504,817	\$	654,956	\$	286,855	\$	928,131	\$	899,531	\$ 625,947	\$	200,472
									ΤΟΤΑ	L PH	ASE I FEE	\$		4,263,649



MEMORANDUM

To: Paul May, General Manager

From: Cheryl Peterson, Financial Administrator

Date: 10/10/2023

Subject: Accounts Payable Listings

Following is a summary of the Accounts Payable to be considered at the October 19, 2023, Commission meeting:

September 13, 2023, to October 10, 2023, A/P Repo	rt	\$11,767,628.40
Accrued and estimated payments required before November 2023 Commission meeting		4 211 675 00
November 2023 commission meeting		4,311,675.00
	Total	\$16,079,303.40

cc: Chairman and Commissioners



DuPage Water Commission

Board Open Payable Report

As Of 10/10/2023

Summarized by Payable Account

			Payable		Net
Payable Number	Description	Post Date	Amount		Amount
Payable Account: Vendor: 2228	01-211000 - ACCOUNTS PAYABLE			Develop County (2)	1 375 00
PM6A0020380	Altorfer Industries, Inc. Annual Service & Load Test	09/30/2023	1,207.00	Payable Count: (2)	1,375.00 1,207.00
PM6A0020381	Inspection of Transfer Switch	09/30/2023	168.00		168.00
Vendor: <u>1306</u>				Deveble County (1)	6 350 00
Vendor: <u>1306</u> 12312024	AMWA 1st Half of Dues (January - December 2024)	10/10/2023	6,350.00	Payable Count: (1)	6,350.00 6,350.00
		10/10/2020	0,000.00		·
Vendor: <u>2303</u>	Atlas Bobcat, LLC	00/20/2022	000 45	Payable Count: (1)	828.45
<u>K42666</u>	Mini-Excavator Repairs	09/30/2023	828.45		828.45
Vendor: <u>1017</u>	BATTERIES PLUS			Payable Count: (1)	222.36
<u>P66316882</u>	Reservoir Hatch Batteries	10/05/2023	222.36		222.36
Vendor: <u>1731</u>	Benchmark Construction Co, Inc.			Payable Count: (2)	7,131.43
2115 FINAL	Heaters for PSD-11	07/31/2023	6,923.13		6,923.13
<u>211503-3</u>	QR 12/21 WAO 11 Frame and Lid Rehabilitation	09/19/2023	208.30		208.30
Vendor: <u>2283</u>	BMO HARRIS CREDIT CARD			Payable Count: (1)	8,366.05
INV0007051	Combined Statements: September 2023	09/30/2023	8,366.05		8,366.05
Vendor: <u>1135</u>	CITY OF CHICAGO SUPERINTENDENT OF WATER COL	LECTION		Payable Count: (1)	11,219,083.05
INV0007068	WATER BILLING: September 2023	09/30/2023	11,219,083.05	, , , , ,	11,219,083.05
Vendor: <u>2346</u>	College of DuPage			Payable Count: (1)	2,478.00
<u>15458</u>	Leadership & Performance Management Training	09/19/2023	2,478.00		2,478.00
Vendor: <u>1240</u>				Develop County (1)	050.00
Vendor: <u>1240</u> <u>930755</u>	DOOR SYSTEMS, INC. Gate #2 Repair	09/30/2023	850.00	Payable Count: (1)	850.00 850.00
		00,00,2020	000.00		
Vendor: <u>2171</u>	Friendly Ford	00/20/2022	100.00	Payable Count: (1)	109.99
<u>11236</u>	M220083 Engine Diagnostics	09/30/2023	109.99		109.99
Vendor: <u>1064</u>	GOVERNMENT FINANCE OFFICERS ASSOCIATION			Payable Count: (1)	160.00
<u>2336001</u>	Membership Renewal: 11/1/23-10/31/24	10/03/2023	160.00		160.00
Vendor: <u>1068</u>	HACH COMPANY			Payable Count: (2)	803.85
13743437	Replacement Motors & Optical Switch	09/26/2023	653.55		653.55
<u>13747415</u>	Cell Cleaning Kits	09/26/2023	150.30		150.30
Vendor: <u>1530</u>	IRTH SOLUTIONS, INC.			Payable Count: (1)	21,048.78
SIR008812	Annual User Fee: 10/1/23-9/30/24	10/03/2023	21,048.78		21,048.78
Vendor: <u>1616</u>	JOSEPH J. HENDERSON & SON, INC.			Payable Count: (1)	480,731.88
<u>82187</u>	Emergency Generation Modifications - Payment #6	09/30/2023	480,731.88		480,731.88
Vendor: <u>2081</u>	MALCOR ROOFING OF ILLINOIS INC			Payable Count: (2)	2,789.00
<u>4351</u>	Roof Repairs for Pump Station	09/30/2023	1,585.00		1,585.00
4372	Roof Repairs for Pump Station	09/30/2023	1,204.00		1,204.00
Vendor: <u>2189</u>	NCPERS Group Life Ins.			Payable Count: (3)	132.84
INV0006980	NCPERS - IMRF 6641	09/01/2023	44.28	,	44.28
INV0007007	NCPERS - IMRF 6641	09/15/2023	44.28		44.28
INV0007031	NCPERS - IMRF 6641	09/29/2023	44.28		44.28
Vendor: <u>2227</u>	Nilfisk			Payable Count: (1)	424.00
<u>98487306</u>	Repair floor scrubber vacuum motor	09/30/2023	424.00	,/	424.00
Vendor: <u>1321</u>	PERSPECTIVES, LTD.			Payable Count: (1)	273.00
·	. 1.0. 2011 20, 210.			. ayabic count. (1)	275.00

Board Open Payable Report

As Of 10/10/2023

board open raya			- ···	A3	01 10/ 10/ 2023
Payable Number	Description	Post Date	Payable Amount		Net Amount
<u>PER897-IN</u>	EMPLOYEE ASSISTANCE SVC: QUARTER 4	10/05/2023	273.00		273.00
Vendor: <u>1813</u>	ROESCH FORD			Payable Count: (1)	75.57
FOCS204073	Vehicle Maint: M221912	10/05/2023	75.57		75.57
Vendor: <u>1777</u>	SCHNEIDER ELECTRIC BUILDINGS AMERICA, INC			Payable Count: (1)	1,068.00
<u>979683</u>	HID ProxKey III Keyfobs	09/30/2023	1,068.00		1,068.00
Vendor: <u>1263</u>	SKARSHAUG TESTING LABORATORY, INC.			Payable Count: (3)	1,055.71
<u>271053</u>	Electrical Glove and Boot Testing	09/30/2023	475.22		475.22
<u>271514</u>	Electrical Glove and Boot Testing	09/30/2023	255.97		255.97
271555	Electrical Glove and Boot Testing	09/30/2023	324.52		324.52
Vendor: 2163	Sterling Talent Solutions			Payable Count: (1)	1,175.20
<u>9519285</u>	Background Checks	09/26/2023	1,175.20		1,175.20
Vendor: <u>2029</u>	TREE TOWNS IMAGING & COLOR GRAPHICS			Payable Count: (3)	700.80
0000308862	IML Posters - Test Print	09/19/2023	27.00		27.00
0000308942	IML Posters Second Test Print	09/26/2023	27.00		27.00
0000309116	IML Posters Final Print	09/27/2023	646.80		646.80
Vendor: <u>1992</u>	UTILITY SERVICE CO., INC.			Payable Count: (1)	8,584.77
<u>591100</u>	Service Agreement for Mixer	10/05/2023	8,584.77		8,584.77
Vendor: <u>1404</u>	VIKING AWARDS, INC.			Payable Count: (1)	80.00
<u>2130</u>	Engraving on Water Bottles	09/19/2023	80.00		80.00
Vendor: <u>1445</u>	WESTCHESTER LOCK & KEY SERVICE, INC.			Payable Count: (1)	64.00
<u>5981</u>	New keys for Operations	09/19/2023	64.00		64.00
Vendor: <u>2096</u>	William A. Fates			Payable Count: (1)	1,666.67
<u>INV0007070</u>	Service as Treasurer: October 2023	10/10/2023	1,666.67		1,666.67
		Payable	Account 01-211000	Payable Count: (37) Total:	11,767,628.40

Payable Account Summary

Account		Count	Amount
01-211000 - ACCOUNTS PAYABLE		37	11,767,628.40
	Report Total:	37	11,767,628.40

Payable Fund Summary

Fund			Amount
01 - WATER FUND		37	11,767,628.40
	Report Total:	37	11,767,628.40

DUPAGE WATER COMMISSION ITEMS TO BE PAID BY 11-16-23 Board Meeting Date: October 19, 2023

Estimate Amount	Description	Check Number	Payment Date	Payment
70,000.00	Blue Cross Blue Shield - Health Insurance			
8,000.00	Euclid Managers - Dental Insurance			
12,000.00	Illinois Public Risk Fund - Workers Comp.			
	Envision Health Care - Administration Fees			
400.00	Healthiest You			
150.00	NCPERS - IMRF			
22,000.00	ComEd - Utility Charges			
400,000.00	Mid American Energy Services - Utility Charges			
180,000.00	City of Chicago - Lexington. Electric			
35,000.00	City of Chicago - Lexington Labor Costs			
35,000.00	City of Chicago - Repairs & Maintenance			
2,000.00	City of Naperville -Meter Station Electric Bills			
15,000.00	Nicor - Gas			
	Comcast - Internet Service			
	AT & T - Telephone Charges			
	AT & T - Scada Backhaul Network/IP Flex			
	Fed - Ex - Postage/Delivery			
	Procurement Card Charges			
200.00	Anderson - Pest Control			
	Republic Services - Disposal Services			
	Aramark - Supplies			
	Cintas- Supplies			
	Elecsys - Cell Data Services			
	AL Warren - Fuel			
	Toshiba - Copy and Leas Charges			
	Multisystem Management - Cleaning Services			
	Pitney Bowes - Postage			
	Grainger - Supplies for Operations			
	Verizon - Wireless Service			
	Verizon Connect - Diagnostics City of Aurora - Microbial Analysis			
	Logical Media - Hosting Services			
	William Fates - Treasurer			
	Baker Tilly			
	Schirott, Luetkehans & Garner, LLC			
	Schirott, Luetkehans & Garner, LLC - MOY			
7,000.00	IT Savvy - Network Support			
200.00	Alexander Kefaloukos - Security			
600.00	Red Wing - Uniforms			
100.00	Elmhurst Occupational Health - New employee			
500.00	Elmhurst Standard Plaza - Vehicle Maintenance			
200.00	Sooper Lube - Vehicle Maintenance			
200.00	Sterling - Background Checks			
1,500.00	Storino Ramello & Durkin			
500.00	Local 399 Training courses			
200.00	Action Lock and Key - Lock Spring Cages			
18,000.00	Altorfer - Annual Service on Generators			
2,600.00	Bearing Headquarters - Parts for Motor #9 Coupling			
5,000.00	Beary - Turf Restoration			
4,000.00	Beary - Landscaping			
2,000.00	Beary - Tanksite Landscaping			
	Bedrock - Landscaping			
300.00	Cintas - Sweatshirts			
	ComplianceSigns - Reserved Parking Sign			
	ComplianceSigns - Handicap Parking Sign			
	Computer Discount Warehouse - Laptop & Accessories			
	Concentric - T&M Support Services			
	Daily Herald - Legal Notice for Landscaping Services			
	Dawson's Tree Service - Tree Removal			
	Door Systems - Repair to Gate #2			
	Door Systems - Replacement of Fireproof Rooftop Door			
	Ebel's Ace Hardware - Project Supplies Elmhurst Plaza Standard - Diesel			
	Elmnurst Plaza Standard - Diesel FAA - Drone Registration			
100.00				

1,000.00 FE Moran - Replace Module for Heat Detector Sensors

DUPAGE WATER COMMISSION ITEMS TO BE PAID BY 11-16-23 Board Meeting Date: October 19, 2023

4 500 00	Five Star Safety	 Replacement Gas Monitors

- 600.00 Graybar Replacement Air Filters
- 1,000.00 Home Depot Project Supplies
- 6,100.00 Home Depot Iron Pipe Press Tool and Jaw Kits

300.00 IL Section AWWA - Leadership Virtual Seminar

- 50,000.00 ITsavvy Unitrends Subscription Renewal and Appliance Purchase
- 28,000.00 Jetco Tank #2 Exterior Pressure Wash
- 13,000.00 Joliet Junior College Electrical Classes

4.000.00 National Safety Council - Safety Committee Training

- 4.500.00 Oak Security Group Medeco XT Cylinder Cores/Charging Station
- 700.00 Office Depot Supplies
- 1,000.00 Program One Window Cleaning
- 400.00 Railroad Management Company License Fees
- 10,000.00 Reliable Uniforms
- 600.00 Rene Sanchez IPSI Expense Reimbursement
- 300.00 Red Wing Safety Shoes Rizzo
- 1,200.00 Republic Overage Garbage and Recycling Service
- 300.00 Specialty Mat Cleaning Rags
- 900.00 Specialty Mat Mat Service
- 1,200.00 Staples Office Supplies
- 200.00 Tree Towns Wall Map
- 1,500.00 Triton Electronics Annual Calibration of Test Equipment
- 12,000.00 Benchmark WAO #QR 12.016 Drainage Project
- 35,000.00 Rossi WAO #QR 12.019 Meter Station Coupling Repairs
- 6,000.00 Ferguson (Action Automation) Valve Gear Replacement
- 60,000.00 Hexagon Annual Renewal
- 50,000.00 DeLasCasas TIB Engineering/Commissioning
- 50,000.00 DeLasCasas TW-2 Feasibility Testing
- 30,000.00 Farwest CP Parts
- 700,000.00 JJH Generator Building Contractor
- 100,000.00 Greeley & Hansen Resident Engineer Services
- 10.000.00 CGMT Concrete Testing
- 2,500.00 Jessica Haney Tuition Reimbursement
- 300,000.00 Baxter and Woodman/Boller Construction SCADA
- 30,000.00 Carollo SCADA Replacement
- 20.000.00 Strand SCADA Replacement
- 50,000.00 Carollo Alt Water Source Study
- 1,100,000.00 LAN MOY Engineering
- 20,000.00 Sikich Professional Services
- 700,000.00 AJ Gallagher Property/Liability Insurance
- 700,000.00 Ab Gallagrici Troperty/Elability In

4,311,675.00



MEMORANDUM

To: Commissioners

From: Paul D. May, P.E., General Manager

Date: October 12, 2023

Subject: Luetkehans, Brady, Garner & Armstrong May 2023 Invoices

I reviewed the Luetkehans, Brady, Garner & Armstrong invoices for services rendered during the period of August 1, 2023 through August 31, 2023 and recommend it for approval. The invoices should be placed on the October 19, 2023 Commission meeting accounts payable.

July 2023

Luetkehans Brady Garner & Armstrong

CATEGORY	FEES	HOURS BILLED	AVERAGE HOURLY RATE	ATTORNEYS & PARALEGALS EMPLOYED	MAJOR ACTIVITIES
General	\$4,911.50	20.90	\$235.00	Luetkehans (3.40 @ \$235/hr.) Armstrong (17.50 @235/hr.)	various (meetings, review agreements, correspondence, contracts, telephone conferences, and attend Board meeting)
Misc:	\$16.38				
Total:	\$4,927.88	20.90	\$0.00		
		HOURS	AVERAGE HOURLY	ATTORNEYS &	
CATEGORY	FEES	BILLED	RATE	PARALEGALS EMPLOYED	MAJOR ACTIVITIES
Chicago Contract	\$4,018.50	17.10	\$235.00	Luetkehans (7.30 @ \$235/hr.) Armstrong (9.80 @235/hr.)	various (meetings, review agreements, correspondence, contracts, telephone conferences, and attend Board meeting)
Georges & Synowiecki Invoice:	\$4,097.40				
Misc: Total:	\$0.00 \$8,115.90	17.10	\$235.00		
Total.	\$8,115.90	17.10	\$255.00		
CATEGORY	FEES	HOURS BILLED	AVERAGE HOURLY RATE	ATTORNEYS & PARALEGALS EMPLOYED	MAJOR ACTIVITIES
Charter Customer Contract	\$4,794.00	20.40	\$235.00	Luetkehans (7.30 @ \$235/hr.) Armstrong (13.10 @235/hr)	various (meetings, review agreements, correspondence, contracts, telephone conferences, and attend Board meeting)
Misc:	\$33.38				
Total:	\$4,827.38	20.40	\$235.00		
CATEGORY	FEES	HOURS BILLED	AVERAGE HOURLY RATE	ATTORNEYS & PARALEGALS EMPLOYED	MAJOR ACTIVITIES
		DIELED	10112		
M. O. Y.	\$634.50	2.70	\$235.00	Luetkehans (1.50 @ \$235/hr.) Armstrong (1.20 @ \$235/hr.)	various (meetings, review agreements, correspondence, contracts, telephone conferences, and attend Board meeting)
Misc:	\$0.00				
Total:	\$634.50	2.70	\$235.00		
Total of all invoices:	\$18,505.66	61.10	\$235.00		



Resolution #: N/A

Account: N/A

Approvals: Author/Manager/Finance/Admin PDM – – PDM

REQUEST FOR BOARD ACTION

Date:10/10/2023Description:Lake Michigan Source Water Study UpdateAgenda Section:General Action ItemOriginating Department:Administration

The conclusion of the existing Chicago contract presents an opportunity to consider the future of water supply for DuPage County and the larger suburban region. Due to commodity cost rate escalation from the City of Chicago and the absence of governance participation in the critical source water supply, DWC commenced an initiative in 2022 to study alternative supplies of Lake Michigan source water.

The initial study was completed in April 2023 at which time a presentation was made to the DWC Board of Commissioners. The report indicated that it is technically feasible and financially viable to construct a new source water system which would be owned and operated by DWC and potentially include other suburban partners. The initial study identified the "North" route as likely most preferrable and recommended that following activities include engagement with other regional water wholesalers to determine if a partnership would be possible; through which the source water infrastructure could be expanded to include other suburban water agencies - essentially replacing the commodity service currently provided by Chicago. A partnership/expansion would increase the scale of the project, but the cost would be shared by more consumers, likely resulting in lower water rates when compared with DWC acting alone.

DWC therefore began engaging the Northwest Suburban Municipal Joint Action Water Agency (NSMJAWA) and the Northwest Water Commission (NWC), and both agencies expressed a desire to participate in further consideration of a source water project. DWC then directed consulting engineering firm, Carollo Inc, to update the report to evaluate the "North" route to identify impacts of a larger regional system. The draft update report has now been completed, and a draft financial validation study and strategy document has been prepared by Raftelis, Inc; additionally, an engineering validation study is underway by engineering firm Burns & McDonnell.

The results of these studies will be presented to the DWC Board of Commissioners at the October 19, 2023 Board meeting, at which time details will be provided relative to project scope, cost, schedule, and financial implications - including the projected rate impacts. The Carollo Engineering and Raftelis Reports exist in draft form at this time and will be transmitted to Commissioners in advance of the meeting under separate cover - and will be accompanied by a presentation by both firms at the meeting. Work continues on the Burns & McDonnell validation report, which will be further advanced and reported on as additional detail becomes available. Representatives from all three firms will be present at the October 19th meeting and will be prepared to address questions following the presentations.

It should be noted that the October meeting is not intended to result in a formal decision committing to the source water project; rather to update the Board relative to the whether an alternative source water project presents a favorable alternative compared to a long-term Chicago contract, and whether a larger regional project presents additional opportunities. If so, the project will continue to be advanced for further study and consideration. The results of the study may also inform the DWC Board relative to the desired length of the Chicago contract extension.

Recommended Motion:

No formal action necessary



Resolution #: R-54-23

Account: N/A

Approvals: Author/Manager/Finance/Admin PDM - - PDM

REQUEST FOR BOARD ACTION

Date: 10/10/2023

Description: A Resolution seeking approval of the Charter Customers under Section 16 of the Water Purchase and Sale Contract to extend the Chicago Water Supply Contract

Agenda Section: General Action Item

Originating Department: Administration

The DuPage Water Commission/City of Chicago Water Supply Contract will expire on March 19, 2024. Prior to that date, it is necessary for the DWC to take action to either 1) extend the current contract or 2) execute a new contract with the City of Chicago.

DWC has been earnestly attempting to engage the City of Chicago in meaningful negotiations for several years, but very little progress was made with the former Chicago administration. While the new administration has been more involved, it has become clear that a favorable contract will not be formalized prior to the expiration date of the current contract.

Therefore, it is recommended that the Board consider extension of the existing contract according to Section I.1 of the current contract. This section affords DWC with the option to unilaterally extend the contract for no less than 10 years and no more than 40 years. Exercising this right will retain the current "favored nations" clause which would be applied in the event that another water purchaser receives water at a lower rate during the extension term (e.g. Joliet), and would retain other conditions more favorable in the current contract. Additionally, the length of the Chicago contract extension could be established to facilitate construction of a new source water system. DWC will receive presentations regarding the Source Water Project at our October 19, 2023 Board Meeting, which will help to inform the decision relative to the length of the extension.

At this time, the DWC Board will need to document the intention to extend the contract so that it can be communicated to the customers. The Board's recommended action regarding the extension will be presented at a Joint Meeting of governing bodies on 10/31/23 in accordance with Section 16 of the DWC/Customer Contract. Following the Joint Meeting, it will be necessary for DWC Charter Customers to pass a resolution concurring with the proposed action regarding extension of the Chicago Water |1 of 2| Supply Contract. DWC can act on the Chicago contract only after receiving concurrence by ¾ of the Charter Customers, thus necessitating the need to commence the municipal legislative process at this time.

Following receipt of resolutions from the Charter Customers, DWC will be empowered to formally act on the Chicago contract extension (tentatively scheduled for the February 15, 2024 DWC Board meeting). As noted previously, the length of the contract extension should be aligned with the prospective construction period for a new source water system so that the Water Supply Contract remains in effect until a new system is commissioned.

Preliminary engineering studies indicate that an alternative source water supply system can be constructed in 15-20 years. Additional evaluation is currently underway and more refined schedule data will be presented to the Board as it becomes available in the next few months - at which time a precise extension term can be further discussed. Based upon the currently available information, staff would recommend that customers be informed of the intention to extend the Chicago contract for period of 15-20 years at the October 31st Joint Meeting, and to request the concurrence of the same by the governing bodies of the Charter Customers.

It should be noted that during the extension period, DWC will concurrently advance the Alternative Source Water Project, and continue to engage Chicago in negotiations relative to a favorable long-term source water contract. If a favorable contract can be agreed upon during this time, DWC may act upon it at that time, so long as the procedures prescribed in the DWC/Customer Water Purchase and Sale contract are followed.

Recommended Motion:

it is recommended that Resolution R-54-23 be approved authorizing staff to request concurrence of the governing bodies of the Charter Customers for the extension of the Chicago Source Water Supply contract for a term of [15-20 years, or as otherwise determined by the DWC Board] at a Joint Meeting convened as required by Section 16 of the current DWC/Customer contract.

RESOLUTION NO. R-54-23

A RESOLUTION SEEKING APPROVAL OF THE CHARTER CUSTOMERS UNDER SECTION 16 OF THE WATER PURCHASE AND SALE CONTRACT TO EXTEND THE CHICAGO WATER SUPPLY CONTRACT

WHEREAS, the DuPage Water Commission (the "Commission") was formed and exists pursuant to the Water Commission Act of 1985, 70 ILCS 3720/0.01 <u>et seq</u>., and Division 135 of Article 11 of the Illinois Municipal Code, 65 ILCS 5/11-135-1 <u>et seq</u>., for the purpose of securing an adequate source and supply of water for its customers; and

WHEREAS, the Commission supplies Lake Michigan water to its customers pursuant to a Water Purchase and Sale Contract dated June 11, 1986 (the "Water Purchase and Sale Customer Contract"); and

WHEREAS, the Commission obtains its Lake Michigan water pursuant to a Water Supply Contract between the Commission and the City of Chicago (the "Chicago Water Supply Contract") which terminates on March 19, 2024; and

WHEREAS, the Commission is exploring an alternative solution to obtaining Lake Michigan water, while concurrently discussing and negotiating with the City of Chicago for a new water supply agreement or extension of the current Chicago Water Supply contract; and

WHEREAS, the Commission has determined that the terms of the existing Chicago Water Supply Contract ending March 19, 2024 includes terms and conditions more favorable than those currently being offered by the City of Chicago in a new contract; and

WHEREAS, Section I.1 of the Chicago Water Supply Contract ending March 19, 2024 provides the Commission with the option to extend the Chicago Water Supply Contract for no less than 10 years, and no more than 40 years; and

WHEREAS, the Charter Customers under the Water Purchase and Sale Customer Contract must undertake individual municipal legislative activities in accordance with Section 16 of the current Water

| **1** of 5 |

Purchase and Sale Customer Contract, which requires the affirmative vote of ³/₄ of the charter customers to authorize the recommended action relative to a Chicago Water Supply Contract modification or extension; and

WHEREAS, Section 16 of the Water Purchase and Sale Customer Contract prescribes a procedure for modifying the Chicago Water Supply Contract, which requires the scheduling of a joint meeting to present proposed modifications to the Chicago Water Supply Contract (the "Joint Meeting"), notice of which must be provided no less than 30 days, and no more than 60 days prior to the proposed meeting; and

WHEREAS, it is necessary to commence the procedure set forth in Section 16 of the Water Purchase and Customer Contract to authorize notice to the City of Chicago relative to an extension of the contract; and

WHEREAS, pursuant to Section 16 of the Water Purchase and Sale Customer Contract, the Joint Meeting to advise the Charter Customers of the possible extension of the Chicago Water Supply Contract has been properly noticed and scheduled to be held on October 31, 2023; and

WHEREAS, the Board of Commissioners of the DuPage Water Commission has been advised of its options relating to the Chicago Water Supply Contract and deems it to be in the best interests of its customers and of the Commission that the Chicago Water Supply Contract be extended under its current terms and conditions for a period not less than ____ years and not more than ____ years; and

WHEREAS, the Commission is still receiving more information from its consultants and staff and will make a final determination as to the most appropriate and precise length of the extension before March 19, 2024;

WHEREAS, in the meantime, the Commission is asking the corporate authorities of its Charter Customers to vote to provide the Commission with the authority to decide on the most appropriate length

| **2** of 5 |

of time for an extension of the Chicago Water Supply Contract under its current terms and conditions; however, said extension must be for a period of not less than ____ years and not more than ____ years;

WHERAS, the Commission will continue to negotiate in good faith with the City of Chicago to advance consideration of an acceptable long-term source water contract, and any such contract can be authorized during the extension period if found acceptable by the DuPage Water Commission Board of Commissioners and processed in accordance with all applicable sections of the Water Purchase and Sale contract then in effect.

NOW, THEREFORE, BE IT RESOLVED by the Board of Commissioners of the DuPage Water Commission as follows:

SECTION ONE: Staff is authorized and directed at the Joint Meeting on October 31, 2023 to communicate to the Charter Customers that the Board of Commissioners of the DuPage Water Commission is seeking authorization to approve an extension of the Chicago Water Supply Contract under its current terms and conditions for a period not less than ____years and not more than ____years, and staff is further authorized to take any action it deems necessary to facilitate effective communication and municipal concurrence by ¾ of the Charter Customers.

SECTION TWO: This Resolution shall be in full force and effect from and after its adoption.

| **3** of 5 |

	Aye	Nay	Absent	Abstain
Bouckaert, D.				
Cuzzone, N.				
Fennell, J.				
Healy, J.				
Novotny, D.				
Pruyn, J.				
Romano, K.				
Rush, K.				
Russo, D.				
Saverino, F.				
Suess, P.				
Van Vooren, D.				
Zay, J.				

ADOPTED THIS ______ DAY OF ______, 2023.

ATTEST:

James F. Zay, Chairman

Danna Mundall, Clerk Board/Resolutions/2022/R-54-23.docx

| **4** of 5 |

EXHIBIT 1

DELETE PAGE IF NO ATTACHMENT

| **5** of 5 |